

Statement of Accounts 2021/2022



ADUR DISTRICT COUNCIL

STATEMENT OF ACCOUNTS

for the year ended 31st March, 2022

CONTENTS **PAGE Narrative Report** 3-33 Statement of Responsibilities for the **Statement of Accounts** 34 **Movement in Reserves Statement** 35 Comprehensive Income and Expenditure Statement 36 **Balance Sheet** 37 **Cash Flow Statement** 38 **Notes to the Accounts** 39-108 109-114 **Housing Revenue Account Collection Fund** 115-117 **Annual Governance Statement** 118-132 133-138 **Independent Auditor's Report** Glossary 139-142

NARRATIVE REPORT

INTRODUCTION

This Statement of Accounts has been prepared in accordance with the requirements of the Chartered Institute of Public Finance and Accountancy (CIPFA). It aims to provide information to our residents, Council Members, partners, stakeholders and other interested parties so that they can:

- Understand the financial position of the Council in 2021/22;
- Have confidence that the public money with which the Council has been entrusted has been used well and accounted for in an appropriate manner;
- Be assured that the overall position of the Council is sound and secure.

This is the narrative report to the Statement of Accounts for the year ended 31st March 2022. It provides a summary of the financial position as at 31st March 2022 and is structured as below:

- Introduction to Adur as a place
- Key information about the Council
- The Council plan and non-financial achievements of the Council in 2021/22
- The 2021/22 revenue budget process and medium term financial plan
- Financial Overview of the Council 2021/22
 - Revenue spend in 2021/22
 - Capital Strategy and Capital Programme 2021/22 to 2023/24
- Housing Revenue Account
- Top strategic risks
- Summary position

This is followed by an explanation of the Financial Statements

1. AN INTRODUCTION TO ADUR AS A PLACE

Adur District Council is one of seven Local Authorities in West Sussex. It lies on the South Coast and covers an area of approximately 41.8 km². The Council shares its boundaries with Brighton and Hove City Council to the east, Worthing Borough Council and Arun District Council to the west, and Horsham District Council and Mid Sussex District Council to the north. It is located at the foot of the South Downs at the southern edge of the beautiful South Downs National Park.



Population:

Adur has a population of approximately 64,190 according to the Office of National Statistics with an age profile of:

Age range	Adur District Council	Nationally
0 - 15	18.5%	19.0%
16 - 64	57.8%	62.4%
65+	23.7%	18.6%

There are 2,345 businesses within the area. Business Rate income was £9.34m in 2021/22. This was significantly lower than in the years before 2020/21 and was due to the continued support given by the Government to the local economy during the Covid 19 pandemic through the granting of additional business rate reliefs. The Council kept £2.4m of income related to Business Rates, 10% of the income was paid to the County Council with the remainder paid to the Government.

2. KEY INFORMATION ABOUT ADUR DISTRICT COUNCIL

Adur District Council is a large, complex organisation offering a wide range of services to its residents. Its policies are directed by the Political Leadership and implemented by the Council Leadership Team and Officers of the Council. The following section describes the political and management structures of the Council.

Political Structure in the 2021/22 Municipal Year

Adur has 29 Councillors representing 14 wards. In 2021/22 the political make-up of the Council was:

Conservative Party	19 Councillors
Labour	7 Councillors
Green Party	1 Councillors
Independent - Shoreham Beach Residents Association	1 Councillor
Independent Alliance	1 Councillor

The Council has adopted the Leader and Cabinet model as its political management structure. The Leader of the Council has responsibility for the appointment of Members of the Executive, the allocation of portfolio responsibilities and the delegation of Executive Functions. Scrutiny of the Executive decisions, including the financial strategy, has been undertaken by the Joint Overview and Scrutiny Committee

The current leader of the Council is Councillor Neil Parkin.

Management Structure

Supporting the work of the Councillors is the organisational structure of the Council headed by the Corporate Leadership Team led by the Chief Executive.



Adur District Council:

- √ Holds £362m of assets to support services and provide income to fund service delivery.
- √ Generates £13m of income from fees, charges and rents (net of Housing Subsidy and Housing Revenue Account income) to help deliver services and keep council tax down
- √ Has set a balanced budget each year despite allocated funding from revenue support grants and retained business rates falling each year. In 2021/22 government funding (New Homes Bonus and Lower Tier Services Grant) made up 0.06% of total income (net of Housing Benefit Subsidy and HRA Income).

Working in partnership

Government initiatives have placed great emphasis on partnership working for service delivery to help meet the changing needs of customers and the cost savings authorities need to find. To

achieve this goal Adur District and Worthing Borough Councils are part of an innovative partnership arrangement.

The shared single officer structure, which was introduced in April 2008, includes all of the services that were intended to operate as shared Adur & Worthing services with a net budget of £23.6m for 2021/22. The shared services are managed via a Joint Committee. This Joint Committee has to meet all the accounting requirements of a public sector body. For accounting purposes the following key processes apply:-

- The Joint Strategic Committee has a separate budget.
- As each service moved across from Adur and Worthing to the Joint Strategic Committee their respective budgets and spend were pooled.
- The net expenditure within the Joint Strategic Committee is recharged back to Adur and Worthing Councils.

The Covid-19 pandemic and the Council

The Coronavirus pandemic is the largest global emergency that the country has had to face since 1945. The outbreak of the Coronavirus was recognised as a pandemic by the World Health Organisation affecting many countries. The speed of the pandemic led to unprecedented disruption globally with many countries requiring residents to stay at home and businesses to temporarily close. As a result of the pandemic, life within the UK continued to be difficult in 2021/22 due to various restrictions on our lives.

To help support our communities, the Council, in partnership with central Government, continued to administer a range of activities for the benefit of our residents including:

- Providing additional business rate reliefs to local businesses worth £3.1m;
- Across 10 different strands, paying business grants in accordance with the guidance issued by the Department for Business Enterprise and Industrial Strategy (BEIS). The Council has paid £4.24m in grants in 2021/22.
- Supporting our high streets to reopen safely;
- Set up a network of community volunteers to support those who had to remain at home;
- Established a Community Response Team and supported people in need of help with food, isolation, money, and mental health;
- Established information and support around access to work;
- Supported the development of an Adur and Worthing Emergency Food Network;
- Awarded 1,408 additional Council Tax discounts of up to £150.00 to those residents in receipt of Council Tax support;
- Paid £80.5k of self isolation grants to enable those residents to remain at home who would have otherwise had to go to work due to their financial circumstances.
- Provided accommodation for rough sleepers and all single people who became homeless to ensure that they were housed during the crisis.
- Throughout the pandemic, the council continued to keep its offices open offering face to face appointments to its most vulnerable residents.

Officers have had to take a number of urgent decisions to incur expenditure or take urgent action over the past few months. These have been reported to the Joint Strategic Committee at the earliest opportunity in accordance with the Council's constitution.

2022/23 has seen a lessening of the impact of the pandemic, largely due to the success of the vaccine roll out which means that life has gradually returned to normal and the financial impact less significant in the year. That said, there is still a degree of uncertainty due to the impact of new variants of the virus on the health of the population.

However, due to the impact of both the pandemic and the war in Ukraine on our economy, there is now a new challenge of escalating inflation for our residents. For the forthcoming year there will be a focus on supporting the wellbeing of our residents and on economic recovery through a range of measures including:

- Continuation of additional Council Tax discounts of up to £150.00 for those residents in receipt of Council Tax support;
- Payment of energy grants of £150.00 to all residents in Council Tax bands A-D and a discretionary scheme for residents in other Council Tax bands;
- Range of projects to support the health and wellbeing of our residents
- Working with those at risk of homelessness to ensure that they remain housed.

The financial impacts are covered more fully in the relevant sections below.

3. COUNCIL PLANS AND PERFORMANCE

PLATFORMS FOR OUR PLACES - GOING FURTHER 2020 - 2022

The Council's priorities are laid out in 'Platforms for our Places - Going further' which was agreed early in 2020. The plan details how over the period 2020-22 the Council intends to create the essential Platforms for prosperous, healthy, happy and connected communities. In July 2020 (7 months into that programme) both Councils adopted a refreshed set of commitments to reflect the impact that the Pandemic was having on the Council's priorities. The Council is now developing our new corporate plan which will cover the period 2023 - 2026.

Five Platforms for our Communities

Platform 1: Prosperous Places

The Councils will support our businesses; our budding entrepreneurs and those prepared to invest their energy and resources responding to the new economy in Adur and Worthing through:

- Strategic influencing and business partnerships
- Inward investment and place branding
- Attractors for prosperity through place making
- The fourth industrial revolution Supporting digital inclusivity for business and delivering the technical infrastructure for the next 30 years.
- Clean growth
- Developing our creative economy
- Major projects and developments

Platform 2: Thriving People and Communities

The key themes for this platform include:

- Effective Strategic Partnerships ... and challenges;
- Delivering our housing strategy 2020-2023;
- Supporting stronger, participative and resilient communities;
- Start well, live well, age well: health and wellbeing at all stages of life;
- Community, voluntary sector and social innovation;

Platform 3: Tackling Climate Change and supporting our natural environment

The themes for climate resilience include:

- Reducing carbon emissions to carbon neutral by 2030;
- Transition to clean, secure, and affordable energy;
- Improving water quality and reducing consumption;
- Rewilding to create more and better spaces for wildlife;
- Managing our land and promoting local food;
- Engaging our communities in the use and stewardship of our open spaces;
- Reducing waste and increasing reuse, recycling and composting
- Sustainable transport and improving air quality
- Improving our climate resilience
- Showing leadership and engaging our communities
- Rethinking the role of land use planning and development

Platform 4: Good services and new solutions

Themes for good services and new solutions include:

- Digital platforms and solutions
- 'Effortless' customer services
- Growing our commercial income
- Embedding our 'SameRoom' service design approach
- Staff learning and developing our leadership
- Corporate landlord and manager of the Council's assets
- Driving sustainability and value for money through contract management

Platform 5: Leadership of our place

Over the next three years, the focus of our place leadership will be on the following themes:

- Developing our elected members and fostering relationships with other leaders of our communities;
- Developing the reputation of our places (and our reputation as leaders and innovators nationally);
- The civic data agenda;
- Emergency planning and civic contingency;

Achievements in 2021/22

Although financial times are challenging for the Council and the sector as a whole, progress has been made across all of the 'Platforms'. A selection of updates on the Council's commitments is as follows:

Platform 1: Prosperous Places

Responding to the pandemic: The Council continued to administer grant funding to the
business sector and we have been advising 'on the ground' to help businesses to re-open
whenever that has been possible. To help create the right conditions for recovery, we have
sought to ensure that our town centres remain open for business and encourage people to feel
safe to return.

• Development of Place:

Adur Civic Centre (Phase 2) - The planning application for the former Civic Centre site was approved in February 2022. This will see the delivery of 159 new affordable homes

Coastal defences - Shoreham Yacht Club- The new yacht club has been completed and work is underway to build the new coastal defences.

New homes - The Council through its planning department has supported several major schemes to deliver new homes including:

Free Wharf - Southern Housing has now completed the flood defences and groundwork necessary to support 540 new homes at Free Wharf in Shoreham, supported by grants from Homes England. Enabling works have now progressed on Stage 1 which will deliver 137 affordable housing units on the A259 frontage at Free Wharf and work is imminent on the site at The Mannings with the redevelopment of the existing flats with 73 new affordable units.

Hyde Housing will also be starting on site shortly delivering 255 affordable homes on Kingston Wharf alongside Easystore's innovative Enterprise Centre providing storage and managed office floorspace.

New Monks Farm - Cala homes have completed 120 homes at New Monks Farm; the riverside Pumping Station is complete and operational; and planning permission has been secured for a fourth arm for the new roundabout on the A27. Work has begun on the new roundabout, using £5.7m of Local Growth funding secured via Coast to Capital.

• Supporting Local Business and Innovation:

Through our work with the Adur & Worthing Business Partnership we have co-sponsored the successful Better Business Show and the Annual Business Awards. We have continued to focus on supporting our town centres and providing a safe and welcoming environment for people to return to.

The gigabit fibre programme continues to make good progress now reaching 32,000 homes. 87 local businesses, including 10 in the last period, have benefitted from the Council's Small Business Growth Grant and we have continued to work with the University of Chichester to promote the Coast to Capital wide HotHouse Programme which focuses support on financial, innovation and productivity skills for small and medium sized enterprises.

Platform 2: Thriving People and Communities

Proactive

Our multidisciplinary Proactive Project is progressing well and by the end of October had engaged over 164 residents. The team uses the LIFT platform to identify households with low financial resilience and telephones them to explore ways to increase household income, reduce household debt and also to address the depression, anxiety and loneliness that often accompany financial exclusion. For some residents, support is offered at the first point of contact (our customer services team) but for others, they are "introduced" (referred) to other Council teams for further assistance.

The team has now been able to identify financial and wellbeing impacts as a result of this work. LIFT assigns each resident with a financial risk score and we can track these over time.

Of those residents that have engaged with us, we can see that more are moving into a "coping" risk score and out of "not coping" scores. We are also seeing positive impacts in terms of the self-assigned wellbeing scores that residents who engage with the Proactive team report to us. The work of the OneStop "Money Coaches" programme has been fundamental in supporting the Proactive Project and supporting the community more widely. During the period July - Oct

2021 there have been 125 complex referrals receiving at least 10 interventions per referral (1,250). These interventions have led to an increase in income for these households.

• Food strategy / system

We have spent time over this period working with local food groups to support and enable their work. Working with Community Works, the A&W Food Group has been meeting regularly and has been providing a space to understand needs and issues. We have used our Contain Outbreak Management Fund (COMF) grant to provide direct funding to groups enabling them to purchase food through the Autumn/Winter period and also to engage with people who are food insecure to better understand their needs; this will help us to co design a more sustainable system around the needs of the people.

We are also working with food groups to deliver better infrastructure and this work includes supporting shared food storage spaces. These food storage sites are located in Worthing (Queen Street), Lancing (the Old Police Station), Shoreham (the Shoreham Centre) and Fishersgate (the Gateway building).

• Homelessness:

Demand on the service continues to increase, driven by more evictions following the end of the eviction ban and the end of the furlough scheme, pushing more people into financial difficulties. The Housing Needs Team are working closely with partner organisations to ensure as many households and individuals as possible are helped to avoid homelessness, or be speedily rehoused once homeless. Data shows that, in 2020/21, of households presenting to the councils as at risk, homelessness was prevented in 52% of cases in Adur and 41% of cases in Worthing.

A number of new initiatives and close partnership working made this possible. For example, a West Sussex County Council (WSCC) pilot project "Discharge to Assess Beds", provides an improved pathway for those being discharged from Mental Health settings and this work includes:

- Pathways Home floating support (a floating support and mentoring service), together with referral routes for Registered Social Landlords into the Homelessness Team and Pathways Home.
- The implementation of a joint working protocol for young people and care leavers, which includes joint assessments for 16 and 17 year olds.
- The co-location of an Independent Domestic Violence Advocate (IDVA) with the Housing Needs Team
- Working more closely with OneStop to support those in temporary accommodation
- Beginning the process to submit a bid for Rough Sleeper Initiative funding 2022-2025
- Secured Rough Sleeping Accommodation Programme funding to contribute capital and support for single people who have experienced rough sleeping.

While the Hospital Admission Reduction Pathway (HARP) funding stream has now ended, WSCC funded an extension to the programme until March 2022. This provision provides a housing navigator in the hospital and a community nurse. Options to mainstream this service after March 2022 have been explored as well as expanding the remit to include those who misuse alcohol who are currently excluded under the extension due to constraints of the funding stream.

Plans to improve homelessness prevention in prison have started by working with the Probation Service's CAS3 project, which is intended to provide accommodation to those at risk of being homeless on being released from prison and are not owed a statutory duty

During 2022/2023 we will continue to deliver services for rough sleepers under the Rough Sleepers Initiative 'Journey to Zero' (rough sleepers), provide additional support through our COMF (Contain Outbreak Management Fund) award whilst targeting those with security of tenure who have been impacted by the pandemic but have been protected from homelessness

by the eviction ban which lifted on the 1st June 2021, this work will offer support to both tenant/owner occupiers and landlords and be delivered collaboratively with partners.

Housing Strategy 2020/2023: We have seen progress in our ambitions to build with the
progression of the small sites build programme with planning applications submitted on a
number of sites. The Council completed 15 new Council homes at the former Cecil Norris
House in Shoreham. The contract to build 49 homes at Albion Street has been let with the
contractor now on site.

The new Cecil Norris House in Ravens Road, Shoreham.



Opening Doors Scheme:

We have completed a total of 22 lets so far through the Opening Doors Scheme in Adur. This is a scheme which matches those in temporary accommodation with landlords with the Council acting as rent guarantor. We have also 'floated off' 8 tenancies, which means that, because they have been successful for two years, the council is no longer liable for the rent guarantees on those properties.

Individual landlords are also still showing interest in the scheme, despite the fact that rents are continuing to rise and LHA rates remain frozen. We are also now working with our HMO (House in Multiple Occupation) emergency accommodation landlords to turn emergency accommodation placements into permanent offers of accommodation, where appropriate, through the Opening Doors scheme. We have completed successfully on two of these with a further two in the pipeline. With rising numbers of single person placements and a lack of available 'move on' accommodation, this is proving to be a very useful method in securing long term accommodation for this group.

HealthyAW

During this period we have completed and signed off our new Health and Wellbeing Strategy, 'HealthyAW', and the associated Delivery Plan. This strategy sets out our approach over the next two and a half years and our ambition to develop how we work with and enable our communities to thrive, focusing on health inequalities across the following three priorities:

- Priority 1 To improve health and wellbeing for all, focusing most on our communities with the poorest health and wellbeing.
- Priority 2 To create places, spaces, and environments that are sustainable and promote and enable good health and wellbeing
- Priority 3 To promote stronger community resilience in our communities and our workforce

The HealthyAW Delivery Plan outlines what we will do over the next two and a half years and shows the inter connections across many areas of work in the Councils and with external organisations. This is a move towards a systems approach, where we recognise that we live and work within an interconnected, complex context where no one action is divorced from another. The delivery plan therefore aims to help people, including: staff, residents, members and local partners, to make links between their actions and others. The new HealthyAW Delivery Plan will help to drive forward this work.

Creating a Space to Collaborate

Part of our 'Covid Response' included a new cloud based case management system that enabled our services to work together and respond at speed to residents in need. A multi-disciplined team, made up of our Wellbeing Hubs, One Stop (Money, Digital & Employment Support) and Going Local, have been working together alongside Digital colleagues to further develop this system. Key developments are to include:

- Creating One Front Door for those self referring and referring.
- Improving the quality of referrals, ensuring the service user is getting the right service at the right time.
- To more effectively co-work cases across a number of services.
- To improve the allocation of cases and the management of these.
- Increased data capabilities, providing key information to commissioners, greater insight and gap analysis.

This system will create the space for these teams to continue to improve their practice and more effectively meet/manage the needs of those residents accessing services.

Safer Communities

We have also been working on the next Safer Communities Strategy which was signed off by the Joint Strategic Committee in October 2021. Work is now being done to develop the Delivery Plan for this work which will be focusing on the following priorities:

- Reduce the harm caused by serious, organised and acquisitive crime;
- Increase safety for vulnerable adults and children;
- Improve pathways out of offending and reoffending;
- Increase community cohesion and reduce ASB & hate crime;
- Reduce public place violent crime with a particular focus on youth safety;
- Tackle social inequality and the drivers of crime:
- Embed trauma informed practice across partners:
- Better understand the experiences of minoritised communities;
- Tackle violence against women and girls at every opportunity

Some of our key metrics and achievements during this last period for safer communities include: co-delivering a Sussex wide conference to embed Contextual Safeguarding, instigating a pilot to reduce school exclusions, contributing to the Social Care transformation process to safeguard children from exploitation, extending mentoring to children struggling to thrive at school, recruiting an additional officer to support those impacted by anti social behaviour, refreshing the Joint Action Group to be more data and intelligence led and training four Community Ambassadors to support communities impacted by youth violence and exploitation.

Platform 3: Tackling climate change and supporting our natural environments

Sustainable Energy

Good progress has been made with delivering schemes with the £2m public sector decarbonisation funding secured earlier in the year. This includes triple glazing and insulation at Worthing Civic Quarter, solar PV arrays at multiple sites, ground and air source heat pumps at Shadwells Court, Tollbridge House and the Shoreham Centre.

To date 31 sites have been put forward for installations of EV charge points under the WSCC EV network. An Installer was awarded in early November (Connected Kerb) and the first

charge points installed in Adur & Worthing (AW) in Spring 2022. Workplace charge points have been installed at Commerce Way for new EV vans. There are plans to provide EV charge points at Worthing Civic Quarter in the newbuild Multi Storey Car Park (MSCP) where the Council rental fleet will be parked and can then be switched from hybrid to full EV.

The Waste Team is exploring opportunities for hydrogen fuel for transport and freight vehicles across the Greater Brighton area.

The Solar Together Sussex (STS) scheme, supported by Councils across Sussex, including Adur and Worthing Councils, continues to progress well and is in its second phase. STS is a group buying scheme that enables residents to install high-quality, roof-mounted solar panels and battery systems at competitive prices. During the first round almost 50 households installed either solar PV and/or battery storage. During the second round over 400 households in A&W registered interest to have PV and/or battery storage installed in their homes.

We continue to support the Local Authority Delivery (LAD) Green Homes Grant Programme in consortia with other South East local authorities. LAD aims to decarbonise homes through installing measures such as insulation, new heating technologies and solar PV to homes EPC rated D,E,F & G. Together with the SE Warmer Homes Consortium, £63m worth of investment has been secured and 900 homees across the SE have benefitted.

Waste and recycling

Our recycling rate has continued to rise year on year. Our recycling rate increased by 0.75% in 2021/22 compared to the same period in 2020-2021.

Overall we collected 5,475 tonnes of recycling material in Adur, a reduction of 687 tonnes from 6,162 tonnes collected last year.

The recycling percentage increase was helped by the increase in garden waste collected. The amount of garden waste recycled increased in Adur by 1.87% when compared to last year.

Collected refuse figures for the same period (April 2021 - March 2022) this year totalled 10,298 tonnes in Adur, which is a reduction of 726 tonnes.

The commercial food waste service was launched in October initially serving a small number of customers on a trial basis. The trial has gone very well helping commercial customers manage their waste more sustainably and reduce costs. A more high profile campaign is now being launched to offer this service more widely

Nature Restoration and Protection

The Council is a member of the Sussex Kelp Restoration Project, a collaboration of national and local organisations taking an evidence-based approach to tackle the challenges to the restoration of Sussex kelp. We have also initiated a West Sussex Coastal Local Authority Forum to help coordinate action along the coast as the kelp forest returns, working collaboratively on beach management issues.

Linked to this, excellent progress is being made with Sussex Bay, the ambitious initiative to drive integrated "blue habitat" restoration along the coast through kelp forest and river estuary restoration. The project is working with DEFRA (Department for Environment, Food and Rural Affairs) and many local partners, and has recently successfully engaged the Worthing small boat fishing community in developing plans for the future of sustainable fishing locally. Work is also progressing with the Arun to Adur Farmers Group regarding use of seaweed as fertiliser for soil improvement to tackle the wash up of kelp from winter storms.

The Council's land acquisitions for nature restoration are among the most innovative interventions made in the UK by any local authority. Partnership and community working locally is very strong, and restoration plans are progressing well. The Adur River project (Pad Farm and New Salts Farm) has passed the Expression of Interest stage with DEFRA test &

trials, and funding from this scheme would assist the development of blended finance models for the sites, and support engagement with landowners in the wider river valley.



Platform 4: Good services and new solutions

- WorkspacesAW has seen the Councils respond quickly to learning gained through the pandemic. By leasing a part of Portland House, revenue has been generated to support the Councils' finances while providing the financial capacity for significant modernisation of office spaces. WorkspacesAW will deliver different kinds of office space (meeting rooms, quiet spaces, collaboration spaces) while supporting home working and making a blended model of working the norm. Our staff travel policy being developed in parallel is helping staff shift modes of transport to reduce commuting and business miles, helping to reduce carbon emissions.
- Our customer service team has continued to deliver excellent levels of service throughout the post pandemic period, embracing the opportunity to proactively support the most vulnerable, making calls out to help customers facing financial or housing difficulties, and referring them on to further support from housing, well-being or third party support services. This proactive work, described in more detail in Platform 2, is data led, person centred, and focuses on improving household income and/or reducing household debt. Customer service has established and led a cross service team that can take a more holistic view of residents to support those already in crisis, and can also take an early intervention approach to minimise the numbers of residents tipping into crisis. A simple pathway has been followed for over 160 residents, with tangible financial and wellbeing outcomes identifiable for many of those. Of those who have engaged with the proactive team, more are now "coping" financially than previously and fewer are "struggling" or "at risk".
- With new internal service design expertise in place, work to design a Citizen Hub is underway.
 Designed to enable joint working across teams and track outcomes for those receiving support, Citizen Hub will be expanded over time to enable tracking of customer experience end to end, across multiple services.
- Our digital estate continues its migration to the cloud, with the Revenues & Benefits system
 migrating in 2021/22. The provision of much needed digital self service for the revenues and
 benefits service will be delivered in 2022/23 and is expected to make a big impact on
 convenience for customers and should reduce call volumes freeing staff up to support
 customers proactively.
- Revised Business Rates bills have been issued following the government announcement about the reduction in Expanded Retail Relief for the retail, hospitality, leisure & tourism sectors from 1 July.
- Applications for £500 Test & Trace Support Payments for residents who are self-isolating, unable to work from home and suffering a loss of earnings continue to be administered scheme was extended until 31 March 2022 with more than 3,600 applications.

• Platform 5: Leadership of our place

• Critical Relationships

The Councils continue to maintain and develop a diverse and ever increasing set of partnerships including housing partners, the community and voluntary sector, the NHS, and Police and Community Safety organisations. Our relationships with other Districts and Boroughs continue to be positive and we are keen to further cultivate these for example through strategic work such as Sussex Bay. Our work with West Sussex County Council in many areas is also progressing well and this will need to develop further if we are to successfully implement policy changes such as the Environment Act and the Health and Social Care reform agenda plus other areas of shared priority, including the relocation of Afghan refugees. At a regional level the Local Resilience Forum has continued to be invaluable, bringing together a variety of local players to deal with the pandemic response at a Sussex wide level. Our work with the Local Economic Partnership and the Greater Brighton Economic Board continues, supporting our ambitions around place, prosperity and sustainability.

• Community and Voluntary Sector

Our relationship with the local Community and Voluntary Sector continues to develop and mature. With funding from the Contain Outbreak Management Fund (COMF) we have been able to further support the local food partnership and other mutual aid groups in Adur and Worthing. For example, we are working with food groups to increase community partnership working and resilience by developing shared food storage facilities in Worthing (Queen Street), Lancing (the Old Police Station), Shoreham (the Shoreham Centre) and Fishersgate (the Gateway building).

• Community Participation

We have also begun to further develop our Asset Based Community Development practice to improve and strengthen our work with communities. The Minoritised Ethnic Community Engagement Project is aiming to develop collaborative working relationships with minoritised ethnic community partners and organisations, helping to inform the development of the Councils' policies and services going forward.

• Emergency Planning and Civil Contingency Work

In "Platforms for our Places: Going Further" the importance of Emergency Planning and Civil Contingency work was emphasised. Over the past couple of years the council has been working with West Sussex County Council, the lead authority for public health, to ensure that vulnerable people in our communities are supported. This work has been wide ranging and as described above, includes secure housing, developing and strengthening our food system, supporting people with their finances (including those that need to self isolate), mental health support, addiction services, developing a good work agenda and promoting safety.

Monitoring our commitments:

The "Platforms for our Places" programme (and detailed commitments) can be found:at https://www.adur-worthing.gov.uk/platforms-for-our-places/

The programme of work is reported on twice a year. The full monitoring reports to JSC in 2021/22 may be viewed at:

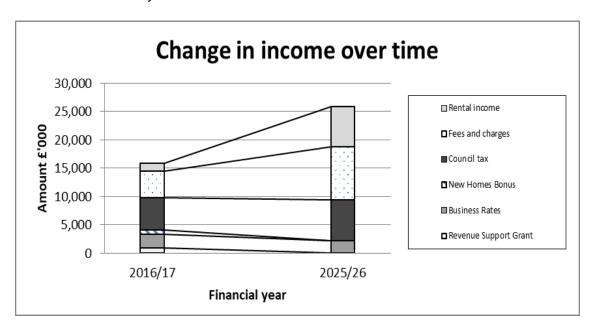
Joint Strategic Committee report 13th July 2021 (6 month progress update)

Joint Strategic Committee report 11th January 2022 (12 month update)

4. THE REVENUE BUDGET 2021/22 PROCESS AND THE MEDIUM TERM FINANCIAL PLAN (MTFP)

Revenue Budget 2021/22

The budget for 2021/22 was compiled within the context of the Government's Comprehensive Spending Review, the Chancellor's Budget and the local government settlement. The Council has seen a significant decline in recent years in overall government income with increasing amounts of income being generated locally through Council Tax, Business Rates, fees and charges, and income from commercial property. This trend is expected to continue for at least the next 5 years in line with the Council 5-year forecast.



In addition to the national context, the Adur District Council budget strategy has taken account of pressures and risks such as:

- inflation, the largest source of cost pressure;
- income generated by the Council which may be affected by lack of demand;
- impact of increasing demand for such services as homelessness;
- withdrawal of funding by partners, potentially losing funding for key priorities;

The Council has a working balance and other earmarked reserves to help mitigate these risks.

The Council agreed a budget strategy to meet this challenge in 2021/22 through 5 major work streams: developing commercial income: investing in property to support service objectives: tackling homelessness: reviewing and rationalising our property holdings; and the delivery of a new customer and digital strategy. In addition the Council continues to pursue savings through efficiency reviews, good procurement and base budget reviews.

These initiatives have resulted in significant savings of £561,000 as part of the 2021/22 budget round and ensured that service delivery was protected from any significant cuts. The Council set a balanced budget in February 2021.

Council Tax

The Council chose to increase Council Tax for 2021/22 by an average of 1.98%.

The comparison of the average Band D Council Tax charged in the area is shown below:

Band D Council Tax	2020/21	2021/22	Change
Adur District Council – Basic Council Tax West Sussex County Council Sussex Police & Crime Commissioner	£ 289.62 1,438.74 199.91	£ 294.21 1,510.56 214.91	% 1.58 4.99 7.50
	1,928.27	2,019.68	4.74
Parish precepts and other adjustments: Special expenses Lancing Parish Council Sompting Parish Council	22.23 51.30 33.39	24.39 52.65 37.26	9.72 2.63 11.59

Council Tax base

The Council Tax base for 2021/22 was 21,232.80 which was a decrease of 147.60 on the previous year's number of Band D equivalents. This in part reflects the expected impact of the pandemic on the number of claimants for Council Tax Support payments.

Band D Council Tax	2020/21	2021/22
Number of Band D equivalent dwellings	21,380.40	21,232.80

Budget Strategy for 2022/23 to 2025/26

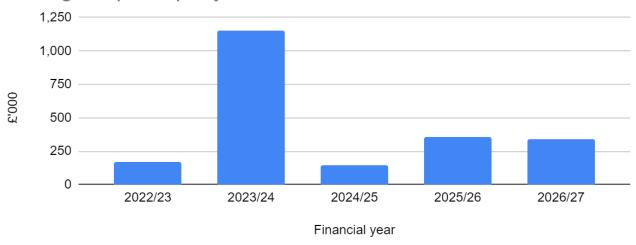
In preparing the budget strategy for 2022/23 to 2025/26, the aim was to deliver the Council's priorities outlined in 'Platforms for our Places'. The forecasts are updated throughout the year to give the Council a clear view of the forthcoming financial challenges. The budget strategy for the development of the 2022/23 budget was approved by Council on 13th July 2021 and it set the strategic direction to address the significant challenges not only for 2022/23 but onwards.

The fall in government funding combined with the impact of the pandemic on the Council's budgets included in the forecasts highlighted that the Council needed:

- 1. To transform services through the use of digital technology and by putting the customer at the heart of our business;
- 2. To invest in new property to generate income for the Council in the future;
- 3. To expand commercial activity;
- 4. To tackle the cost of homelessness through prevention work and commissioning better, more affordable accommodation

The Council has to identify significant budget reductions of £2.2m over the five years with a £0.2m challenge expected for 22/23 as follows:

Savings required per year



In February 2022, the Council set a balanced budget having successfully identified further savings of £0.2m.

Further details around the most recent forecasts for both Councils are contained in the report 'Developing a revenue budget for 2023/24 against the backdrop of high inflation', which was considered on 5th July 2022 at the Joint Strategic Committee. The strategy has been updated to reflect the impact that the current high inflation rates are having on the Council's budgets. This can be found on the joint Adur District Council and Worthing Borough Council website www.adur-worthing.gov.uk.

Budget monitoring

Revenue and capital monitoring information is presented to the Executive four times a year. Any particular areas of concern are subject to detailed scrutiny by the relevant Portfolio holder at separate 'budget hotspot' meetings. In addition, the Joint Overview and Scrutiny Committee can add areas of concern to their work programme.

5. FINANCIAL OVERVIEW

A comprehensive summary of the financial performance of the partnership authorities (Adur District Council, Worthing Borough Council and the Joint Strategic Committee) is contained in the reports on financial performance for 2021/22 considered on 5th July 2022 by the Joint Strategic Committee. There are two separate reports titled:

- Financial Performance 2021/22 Revenue Outturn; and
- Financial Performance 2021/22 Capital and Projects Outturn.

These are available on the joint Adur District Council and Worthing Borough Council website www.adur-worthing.gov.uk.

The financial activities of the Council can be categorised as either Revenue or Capital:

- Revenue spending represents the net cost of consuming supplies and providing services delivered by the Council in its day-to-day business during the year.
- Capital spending results in an asset, which will provide benefit to the District over a number of years.

Revenue Spend in 2021/22

A more detailed summary of the Council's financial results for 2021/22 is given on the following pages but a brief outline of what we planned to spend and what we actually spent is given below.

The financial outturn for the General Fund shows that the Council has again contained expenditure within the original budget levels despite facing a range of additional costs that were not part of the original budget. In 2021/22 Adur District Council reported an underspend of £183,437 against a budget of £9,581,300, which was only a marginal difference from the budget.

The most significant items which contributed to the position were as follows:

	Adur
2021/22 Outturn	£'000
Reduction in income due to the impact of Covid 19 pandemic	236
Impact of waste dispute	59
Reduced borrowing requirement: a reduction in net borrowing costs in 2021/22, due to reprofiling of the capital programme and continued low interest rates.	-165
Non ring fenced Government grants:	
Additional Non ring fenced grant	-8
Government Covid 19 Grant Funding	-297
Sales, Fees and Charges Guarantee Scheme	-81
Impact of Taxation:	
Section 31 - additional NNDR grant for extra reliefs granted in 2021/22	-1,183
Changes to business rate income	-645
Transfer from reserves	
Reduction in net transfer from business rate smoothing reserve	1,944
Tax Guarantee Smoothing Reserve	-118
Transfer to Property Risk Reserve	75
Net underspend	-183

Where such items were identified when the 2021/22 budget was being prepared, an allowance for any impact on the future years was built into the budget for 2022/23.

In spite of an extremely difficult year from a financial perspective, the Council has supported the local community throughout the pandemic whilst maintaining services and delivered on major capital investments whilst containing revenue spend within the approved budgets.

How the money was spent and how services were funded

CABINET MEMBER PORTFOLIOS	ORIGINAL BUDGET 2021/22	OUTTURN 2021/22	(UNDER)/ OVERSPEND
	£	£	
Leader	1,054,800	668,467	(386,333)
CM for Environment	2,952,860	3,305,820	352,960
CM for Health & Wellbeing	1,336,850	1,368,016	31,166
CM for Customer Services	1,459,500	1,605,369	145,869
CM for Regeneration	1,630,370	1,730,959	100,589
CM for Resources	249,940	96,312	(153,628)
Holding Accounts	255,570	-	(255,570)
TOTAL CABINET MEMBER	8,939,890	8,774,943	(164,947)
Credit Back Depreciation	(1,504,540)	(1,465,168)	39,372
Minimum Revenue Provision	2,145,950	2,314,250	168,300
Total Budget requirement before funding from taxation	9,581,300	9,624,025	42,725
Funded by:			
Net Council Tax income	(6,611,890)	(6,611,890)	
Net business rate income	(2,435,850)	(2,437,865)	(2,015)
Lower Tier Services Grant	(75,260)	(75,260)	-
Local Tax Guarantee Scheme	(62,710)	(62,710)	-
Covid 19 and other unringfenced grants	(432,480)	(818,230)	(385,750)
Other unfenced grants (New homes bonus)	(18,480)	(18,480)	-
Contribution to/ (from) Collection Fund	55,370	55,370	-
Net budget before transfers to or from reserves	-	(345,040)	(345,040)
Transfer to/from reserves:			
Net Transfer to / from (-) reserves to fund specific expenditure		161,603	161,603
Net Underspend Transferred to Reserves		183,437	183,437
	-	-	-

Approved Use of Underspends	
Unspent 2021/22 budget approved for use in 2022/23	-
Underspend transferred to Working balance	100
Underspend transferred to/(from) Investment Property future Maintenance Reserve	
Net Underspend Transferred to Capacity Issues Reserve	
Underspend declared in year	183

The Council's net budget is funded by income from:

1. Funding from Central Government

The Council received no Revenue Support Grant in 2021/22. However the Council did receive a substantial amount of funding related to the pandemic (£0.8m). A new lower services grant of £75,260 and £18,480 of New Homes Bonus.

2. Funding from Local Taxpayers

The Council collected £42.9m of Council Tax relating to 2021/22 on behalf of the Council, West Sussex County Council, Sussex Police and Crime Commissioner and the Parish Councils. This represented 97.07% of the £44.152m Council Tax due to be collected. In addition, Council Tax Support payments totalling £4.8m were awarded during the year together with other discounts such as Single Person Discount of £4.2m.

Council Tax is collected by Adur District Council on behalf of the following preceptors in the proportions detailed: West Sussex County Council 73.43%, Sussex Police & Crime Commissioner 10.62% and Adur District Council and Parish Councils 15.95%.

The Council benefitted from £6.6m of Council Tax income in 2021/22. A further £0.415m was collected on behalf of the Parish Councils.

3. Funding from Local Businesses

The Council also collects Business Rates from local businesses. Of the £15.5m collected, after allowing for exemptions, reliefs and provisions, the Council receives 40%, 10% is paid to the County Council and the remaining 50% is paid over to the government's national pool.

However, of the amount kept by the Council, a further £5.6m was due to be paid over to the Government as part of the business rate retention system.

The Council retained a net £2.4m of Business Rate and associated grant income in 2021/22 within the statutory accounts.

Total Funding from taxation:

	Budget	Actual
	£	£
Council Tax *	6,556,520	6,556,520
Parishes *	435,000	435,000
Business Rates after use of smoothing reserve	1,430,850	249,865
Section 31 grants - compensation for loss of business rate		
income	1,005,000	2,188,000
Tax Income Guarantee - withdrawal from reserve	62,710	62,710
Lower tier grant	75,260	75,260
Covid Grant and other miscellaneous grant funding	432,480	818,230
New Homes Bonus	18,480	18,480
	10,016,300	10,404,065

* Net of budgeted Collection Fund surplus/deficit.

It must be noted that most of the difference in the Business Rates income budgeted and the deficit position is due to the introduction by the Government (after the 2021/22 budget had been set) of additional retail, leisure, hospitality and nursery business rate reliefs awarded to support businesses during the pandemic. The Council received compensating Government section 31 Grant. The additional section 31 grant of £2.2m reduced the call on the Business Rates Smoothing Reserve in 2021/22, which is retained to manage and smooth the future impact on the general fund of the losses shown in the Collection Fund due to the additional reliefs awarded.

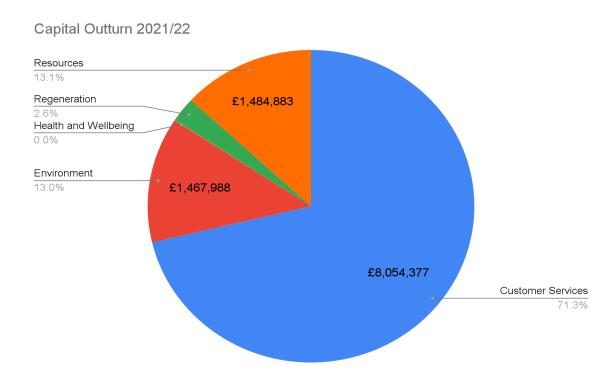
As part of Central Government's response to the COVID-19 pandemic, the Council received additional grants and payments in advance, over and above budgeted receipts, to aid with cash flow and to allow the Council to help the residents and businesses of Adur District. This has impacted on the outturn as some grants were not used in full in the 2021/22 financial year (thus held in reserves) and others were intended to be held in reserve for use in 2022/23.

The outturn and indeed the monitoring reports all year were presented with the un-ringfenced grant received from Central Government offsetting overspending in Council Portfolio areas. This approach was chosen so the actual service impact could be seen compared to the original budget. In total additional grant totalling £0.386m was received including Sales, Fees and Charges compensation grant totalling £0.080m.

In addition capital grants and contributions were received totalling £2.61m.

CAPITAL INVESTMENT PLANS

Capital spending either maintains or creates new assets or is expenditure that is capital under statute that will contribute to the Council's aims and objectives over more than one year. The Council plans and budgets for capital expenditure by means of a three-year 'rolling' Capital Programme.



The capital investment programme for all Adur Portfolios was originally estimated at £80,930,230. Subsequent approvals and re-profiling of budgets produced a total revised budget of £20,711,660. Actual expenditure in the year totalled £11,299,894, a decrease of £9,411,766

on the revised estimate, comprising net budget carry forward to future years of £9,108,880 and a net underspend of £302,886. The major factors contributing to the re-profiling and slippage were:

- 1. Schemes where the Council does not have direct control over the scheme progress. For example where the scheme is managed by another authority, or mandatory grant schemes where the spend is demand led and the Council has no control over when the grants will be paid.
- 2. Works completed in advance of budget profile.
- 3. Officer capacity has resulted in some schemes being unable to commence or complete within the financial year.
- 4. Negotiations required with other interested parties.
- 5. Identification of suitable opportunities to develop new commercial property.
- 6. The impact of Covid 19 on the ability to deliver some projects during the year.
- 7. The impact of supply chain issues following the pandemic and Brexit on the delivery of some materials.

The re-profiling of schemes was on-going throughout the year and in total 13 schemes did not complete as planned in 2021/22.

Expenditure in 2021/22 was financed as follows:

	£'000
Government grants and other contributions	4,811
Capital receipts	1,243
Borrowing	2,592
Major Repairs Reserve	2,511
S106 contribution	73
Revenue contribution	70
	11,300

Significant investments in 2021/22 included:

Continued spend on the development of Albion Street and Cecil Norris House sites



Proposed design of the new council homes at Albion Street

- Improvements to Council homes including fire protection works.
- Decarbonisation programme of works to improve the sustainability of our buildings
- Improvements to the Council's digital infrastructure
- Adur and Worthing Workspaces project to co-locate the NHS with the Councils

Each Council's capital programme outturn and financing is explained in more detail in the Joint Strategic Committee report "Financial Performance 2021/22 - Capital and Projects Outturn" which was considered on the 5th July 2022. This report is available on the joint Adur District Council and Worthing Borough Council website www.adur-worthing.gov.uk.

Borrowing

A summary of the Council's borrowings, categories of financial liabilities, debt maturity structure, interest payable and the different types of risks is contained in Note 17 to these accounts. Sources and funds used to meet capital expenditure are summarised in the capital spend section of this Narrative Report and more detail is contained in the 5th July 2022 Joint Strategic Committee report "Financial Performance 2021/22 - Capital and Projects Outturn". This report is available on the joint Adur District Council and Worthing Borough Council website www.adur-worthing.gov.uk.

Housing Revenue Account

The Council operates a ring-fenced landlord's account.

- The Council owns approximately 2,517 homes which are worth £217m.
- In 2021/22 the Council collected £12.1m in dwelling rents (£12m in 2020/21).
- The Council is planning to spend £40.9m over the next 3 years to increase the supply of affordable homes and improve the condition of existing housing stock.

Capital Investment Plans 2022/23 - 2024/25

The Council plans to invest £103m in its capital assets over the next 3 years (including £40.9m on Council Homes).

The ambitious programme is designed to deliver a range of benefits including:

- The acquisition and development of temporary and emergency accommodation;
- Support for the delivery of affordable homes by Housing Associations;
- Delivery of new rental units within the Housing Revenue Account;
- Expenditure on improvements to Council homes to address fire safety and backlog maintenance issues:
- Improvements to leisure and play facilities throughout the District;
- Coast Protection works along the river Adur;
- Investment in assets to support the local economy, improve the supply of housing or reduce the Council's carbon footprint and produce a sustainable income stream for the future.

	3-year plan			
	2022/23	2023/24	2024/25	Total
Expenditure by Portfolio	£'000	£'000	£'000	£'000
Customer Services	36,345	6,076	6,076	48,497
Environment	2,218	1,113	690	4,021
Health and Wellbeing	546	36	36	618
Regeneration	2,568	146	137	2,851
Resources	15,969	15,702	15,523	47,194
Total Expenditure	57,646	23,073	22,462	103,181
Funded by:				
Capital grants and contributions	1,783	471	462	2,716
Revenue contributions and reserves	4,030	3,969	3,948	11,947
Borrowing	51,633	18,533	17,931	88,097
Capital receipts	200	100	121	421
Total Funding	57,646	23,073	22,462	103,181

6. TOP STRATEGIC RISKS

Detailed below are the most significant risks that the Council is currently managing.

Risk overview	Covid-19 Risk that the pandemic will continue to affect the operations of the Councils to meet the demands of the response, normal business functions and subsequent recovery
Commentary / Mitigation measures	Applications for £500 self isolation payments continued. Since the start of the scheme in September 2020 more than 5,800 applications have been assessed and awards totalling in excess of £700k have been made.
	Eligible businesses received additional business rate relief. 100% Business Rates Relief was awarded from 1 April 2020 and 1 April 2021, this reduced to 66% from 1 July 2021 and 50% from 1 April 2022.
	The Covid Business Grants closed in July 2022. Over £60m has been distributed through over 8,000 transactions in the last 18 months.
	Business and town centre activity has been monitored in the last 6 months; footfall levels are increasing and vacancy rates are competitive against the national average. Additional activity, such as events, are returning for 2022 which will boost further economic recovery.
Risk Rating:	Impact = Major, Likelihood = Very Likely Risk Assessment: High Risk

Risk	Council finances
overview	Risk that Councils finances will continue to be under pressure
Commentary / Mitigation measures	The Councils set a balanced budget for 2022/23. However new inflationary pressures including national and local pay award pressures, severely increased energy bills, reduced income in commercial waste and car parking and other income generating services are emerging which makes the position for 2023/24 difficult and which will need to be addressed over the next financial year.
Risk Rating:	Impact = Major, Likelihood = Very Likely Risk Assessment: High Risk
	Cost of living crisis
Risk Overview	The pandemic has already impacted residents who are experiencing health and wellbeing inequality and has increased those inequalities. Now other cost of living pressures such as higher energy bills and housing costs are further increasing those pressures which will increase demands for Council services.
	The Councils are continuing to work in a number of ways to support and assist residents that are experiencing difficulties. New data shows a real spike in the number of people coming under pressure and there is a concern for autumn 2022.
Commentary / Mitigation measures	Proactive Programme being used to assist and support residents. The approach uses the LIFT platform to identify households with low financial resilience and our Customer Service team members then telephone households to explore ways of increasing household income, reducing household debt and also addressing issues such as depression, anxiety and loneliness that often accompany financial exclusion.
	One Stop Money Coaches programme supporting the work of Proactive and supporting the community more widely. The situation in respect of the impact of Universal Credit on the live Housing Benefit caseloads remains unchanged in that it is reducing by approximately 0.75% each month. The volume of new claims for Council Tax Support has reduced whilst the live Council Tax Support caseload in both Adur and Worthing is reducing and is now below preCOVID levels.
Risk Rating:	Impact = Major, Likelihood = Very Likely Risk Assessment: High Risk

Risk	Housing supply
overview	Limited housing supply in all areas and all tenures is a key risk for the Councils in terms of both discharging its statutory duty to prevent homelessness and support those at risk, as well as placing critical budgetary pressures on the Councils. Managing this demand is challenging and places additional capacity pressures on the operational teams.
Commentary / Mitigation measures	Demand for emergency accommodation continues to be very high. In 21/22, the average monthly caseload in Adur was 76 households. The increasing costs of living means some landlords are selling up and so evicting tenants, or rents are increasing, while at the same time tenants are less able to afford to spend on housing and keep up with utility bills. This means continued reliance on spot purchased accommodation (hotels/self contained flats) to meet our accommodation needs.
	The Adur Opening Doors portfolio is currently 14 properties. This is in addition to 8 properties which, having reached the end of the two year Opening Doors Contract, were floated off back to be managed by the property owners, with the tenancies still in place. The role of Acquisitions and Landlord Support Officer is temporarily vacant following the departure of the previous post holder.
	Telljo - the tool to identify residents in need of support or at risk of homelessness that will link with our Proactive work and is in its final phase of development and should enable us to support families earlier and offer a wider range of support.
	In terms of building more affordable and social housing to reduce the length of time tenants have to spend in TA, it is worth noting that the Levelling Up and Regeneration Bill introduced in the Queen's Speech will incorporate some proposals to reform the planning system including the introduction of an infrastructure levy, which would be locally set and nonnegotiable and to be spent on housing, schools, GPs and new roads. This could provide more funds for the Council to build more properties in the future but how it would operate is still uncertain.
Risk Rating:	Impact = Major, Likelihood = Very Likely Risk Assessment: High Risk
Risk overview	Locally hosted applications Risk that hosting applications locally carries increasing risks given the pace of technological change. As for most councils, we have limited resilience in the team, and too much dependence on key personnel. Our data centre cannot be sufficiently protected from physical threats.
	The Revenues and Benefits core database was successfully migrated to the cloud in November 2021.
Commentary / Mitigation measures	The on premise VMWare and SAN had a significant hardware failure in March 2022 but all affected data and systems were successfully recovered, albeit with disruption to services and the need to invoke business continuity plans. This platform is end of life support and was planned for replacement in 2022/23. This project is now moving forwards as a priority and expected to be completed in Autumn 2022. Some systems and services will always need to be hosted on site, and the new platform will provide resilience, security and scalability. The current data network is also at end of life and is being replaced during 2022/23.
Risk Rating:	Impact = Extreme, Likelihood = Moderate

Risk	Major project delivery							
overview	Unlocking major development can be complex and take some time to deliver. The successful delivery of a major scheme will often depend on economic conditions over an extended period.							
Internal controls / Mitigation measures	Recent inflation in build costs is likely to have an impact on a number of the major projects. Supply of certain materials such as steel, labour and timber has been difficult with a resultant increase in prices. A number of the major projects are market facing so dependent on rental income or disposable income to make their business cases suitable. Should inflation sustain without a commensurate increase in commercial income then the viability of some projects will be challenging.							
Risk Rating:	Impact = Major, Likelihood = Likely Risk Assessment: High Risk							
Risk	Climate emergency risk -							
overview	Councils need to mitigate climate change, adapt to climate change and prepare for more frequent extreme climate events and impacts.							
	1) Mitigating climate change; Significant work streams are being delivered to reduce council carbon emissions and support decarbonisation across Adur & Worthing. Last year (2020/21), Council emissions fell by 7.4%. Govt data shows Adur & Worthing carbon emissions continue to fall year on year, with housing and industry related emissions dropping faster than transport mainly due to decarbonisation of electricity. However, these reductions are not on track to achieve net zero and radical transformations are needed to accelerate reductions. Data is published 2 years in arrears.							
	Adur DC has signed up to the Net Zero pledge with UK100 Cities to work towards achieving net zero emissions across the Adur and Worthing area by 2045.							
Internal controls / Mitigation measures	The Carbon Reduction team has secured Public Sector Decarbonisation Funding and is delivering £2m of capital projects identified as part of the Carbon Neutral Plan work with Technical Services and Adur Homes. These are projected to reduce emissions from the Councils' estate by approximately 12% and a pipeline of future projects. Projects are nearing completion and include 2 large Heat pump projects, insulation and energy efficiency projects and solar PV installations.							
	The Worthing Heat Network project has reached the procurement launch and is at the initial assessment stage. The Council is now in receipt of a £5m HNIP (BEIS) funding agreement for Commercialisation & Construction funding. The scheme proposes to deliver a Worthing town centre heat network that will enable heat decarbonisation at scale based on a 3MW sewer source heat pump or equivalent low carbon measure. The WHN consists of 28 connections of which 18 are public sector buildings or with 7 owners, 16 are WBC owned buildings or sites. The HN is expected to deliver 2,454 tonnes of CO2 savings per year when fully developed.							

PV Sol Software has been acquired to support design work for solar PV installations in order to develop more opportunities without the need for external consultancy support.

The Councils are involved in consortia to deliver Green Homes Grant Local Authority Delivery programmes (LAD). These aim to decarbonise homes through installing measures such as insulation, new heating technologies and solar PV to homes rated D.E.F & G:

Work is progressing on a countywide electric vehicle charging network that would provide charge points across Adur & Worthing on street and in council car parks. This would deliver one consistent, accessible, renewable powered EV charging network for West Sussex through a concessionary contract that is due to begin installing charge points in summer 2022. Work is ongoing to collaborate with WSCC on the successful delivery of new cycling schemes located on county highways through the Councils' Sustainable Transport Group.

2) Adapting to climate change;

Development of opportunities on Council owned land, in and bordering Adur & Worthing for offsetting, biodiversity, rewilding and climate resilience schemes in particular New Salts Farm, Pad Farm, the Adur Estuary and Kelp restoration as part of Sussex Bay with external partners.

The Strategic Flood Risk Assessment has been updated and found that the following number of sites are predicted to be at risk of surface water flooding (Section 12): 41 development sites in A&W: due to climate change, 21 sites are predicted to be at risk of fluvial flooding and 18 sites are predicted to be at risk from tidal flooding in the future.

Adur DC has approved project costs for coastal defence works at Kingston Beach. Technical Services are assessing flood risk on/in the vicinity of Council owned land/buildings to identify opportunities for projects to improve climate resilience. Parks are planning to review opportunities for flood mitigation through an increase in permeable surfaces and rain gardens. Ongoing collaboration with external partners to investigate restoration of kelp forests as part of Sussex Bay could reduce storm surge and tidal influence on the shore line by 70%; and to investigate an Adur Estuary project to provide flood mitigation and multiple additional benefits.

3) Preparing for more frequent extreme climate events and impacts: adverse weather impacts are considered by AWC Emergency Planning service based upon pan Sussex risks using the National Risk Register of Civil Emergencies. The Sussex risks are in the public domain available to all via the Sussex Police register.

Risk Rating:

Impact = Major, Likelihood = Likely Risk Assessment: High Risk

Risk overview	Delivery of partnership working and joint services Delivery of Adur & Worthing Councils partnership working arrangements model and the provision of joint services is impacted by the different competing priorities being set by the new administrations which leads to a failure to deliver strategic objectives, potential reputational damage, an impact on the budget costs for both Councils. A potential risk of the breakdown of partnership arrangements which would be unaffordable.
Internal controls /	New governance arrangements to be introduced to enable decisions to be taken, and scrutiny undertaken, by individual authorities for sole matters, while retaining joint management and scrutiny of shared operational services. Review of Constitutions being undertaken with wide consultation over summer 2022. Regular meetings of both Leaders with the Chief Executive to support good
Mitigation measures	working relationships. Regular meetings between the Councils Leadership Team and both Executive teams, and meetings between Director and portfolio holders. Development of shared objectives where possible, such as climate, cost of living crisis and a range of other key agendas.
Risk Rating:	Impact = Major, Likelihood = Very Likely Risk Assessment: High Risk

The most recent details about the Council's risks can be found in the report to the Joint Governance Committee "Risk and Opportunity Management updates" which was considered on the 27th May 2022. This report is available on the joint Adur District Council and Worthing Borough Council website www.adur-worthing.gov.uk.

SUMMARY

This is a difficult time for the whole of Local Government. The Council faced cost pressures from the impact of the current emergency on its income and cost of service delivery. However, working in partnership with central government, the Council has supported its residents and business community at this critical time and managed the financial impact well.

The overall underspend for 2021/22 is most welcome at this time to help the Council build its reserves to manage the impact of unexpectedly high inflation on its finances. The Council continues to balance the need to invest in future service developments with the inevitable financial pressures from the pandemic and the continued changes to government funding.

Looking ahead, 2022/23 will be another difficult year with uncertainty due to changes in how funding is allocated to Local Government together with new emerging cost pressures. The outturn position will inform the development of the 2023/24 budget. The intention is to build recurring under spends into the 2023/24 budget where possible and so avoid the need for unnecessary service reductions.

FURTHER INFORMATION

Further information on Adur District Council's accounts is available from the Section 151 Chief Financial Officer based at the Town Hall, Chapel Road, Worthing, or by accessing the joint Adur and Worthing Councils website, www.adur-worthing.gov.uk.

ACKNOWLEDGEMENTS

The production of the Statement of Accounts is not possible without the dedication and hard work of staff across the Council, particularly within the Finance Department. I would like to thank all colleagues for their endeavours during the financial year and particularly at this time when all staff are working under difficult conditions due to the impact of the national emergency.

Emma Thomas FCCA, Assistant Director, Finance

round.

EXPLANATION OF FINANCIAL STATEMENTS

The Statement of Accounts sets out the Council's income and expenditure for the year and its overall financial position as at 31st March 2022. It comprises core and supplementary statements together with disclosure notes.

The accounts shown on the following pages have been prepared in accordance with the Code of Practice on Local Authority Accounting in the United Kingdom 2021/22 (the Code), supported by the International Financial Reporting Standards (IFRS).

In accordance with Regulation 6 (4) of the 2015 Accounts and Audit Regulations, the Annual Governance Statement must be approved in advance of the approval of the Statement of Accounts. Once the Statement of Accounts has been approved, the already approved Governance Statement will be published at the end of this document.

The Statements are listed and explained in the next section.

The Statement of Accounts consists of:

Page no:

Statement of Responsibilities

34

This statement sets out the respective responsibilities of the Council and the Chief Financial Officer in respect of the Council's accounts. This statement confirms that the accounts give a true and fair view of the financial position of the authority at the accounting date and its income and expenditure for the given financial year.

Movement in Reserves Statement

35

This statement shows the movement in the year on the different reserves held by the Council, analysed into 'usable reserves' and 'unusable reserves'.

Comprehensive Income and Expenditure Statement

36

This statement provides a summary of the resources generated and consumed by the Council in the year that have contributed to the changes in resources shown in the Movement in Reserves Statement (MiRS).

The Balance Sheet 37

This statement summarises the Council's assets and liabilities as at 31st March 2022 in its top half. The bottom half of the statement sets out the reserves split into the 2 categories of 'usable' and 'unusable' reserves.

The Cash Flow Statement

38

This statement summarises the flows of cash and cash equivalents of the Council that have taken place over the financial year.

Notes to the Accounts

39-108

Housing Revenue Account (HRA)

109-114

The HRA accounting statements comprise the Comprehensive Income and Expenditure Statement and the Statement of Movement on the HRA balance. The former reports the economic cost in the year of providing housing services in accordance with generally accepted accounting practices. The latter reconciles the reported surplus or deficit in the year with the HRA balance at the end of the year. The HRA is a ring-fenced account subject to statutory regulation under Schedule 4 of The Local Government and Housing Act 1989. The HRA is accounted for separately from other funds of the Council so that rents cannot be subsidised from Council Tax (or vice versa).

Collection Fund 115-117

The Council is required to maintain a separate Collection Fund to detail monies received as a billing authority in relation to the Council Tax and Business Rates and accounts for the distribution of Council Tax to preceptors (West Sussex County Council and The Police and Crime Commissioner) and the Council's own General Fund.

The Business Rate Retention Scheme allows the Council to retain a proportion of the total NDR received. The Adur share is 40% with the remainder paid to other bodies - West Sussex County Council (10%) and Department of Communities and Local Government (50%).

MAIN CHANGES TO THE ACCOUNTS AND SIGNIFICANT TRANSACTIONS IN 2021/22:

Post-employment benefits

All employees of the Council have the option to become members of the Local Government Pensions Scheme, administered by West Sussex County Council. This scheme is funded and provides defined benefits to members (retirement lump sums and pensions), earned by employees as they worked for the Council. The pension costs in the Council's accounts show the attributable share of the assets and the liabilities of West Sussex Local Government Pension Fund and comply fully with the requirements of IAS19.

To comply with these relevant accounting standards, the Council recognises the cost of retirement benefits in the reported cost of services when they are earned by employees, rather than when the benefits are eventually paid as pensions. However, the charge the Council is required to make against Council Tax is based on the cash payable in the year. Therefore the cost of post-employment (retirement) benefits shown in Note 38 are notional and are reversed out of the General Fund via the Movement in Reserves Statement.

The actuarial valuation of the Council's pension scheme liabilities and pension reserve shown on the balance sheet have decreased by £5.2m during the year, mainly as a result of the changes to the financial assumptions by the pension fund actuary (Hymans-Robertson). The main changes result from a change to the discount rate used by the actuary to discount the future cash flows of the fund. These assumptions are determined by the actuary and are the assessment of the impact of market conditions at the reporting date. The Council relies and places assurance on the professional judgement of the actuary and the assumptions used to calculate the actuarial valuation. Further details can be found in Note 38.

Provisions, contingencies and material events

The Council has no contingencies.

There are no material income or expenditure items to disclose in 2021/22, that are not disclosed on the face of the accounts. The provisions made in 2021/22 are laid out in Note 21.

CHANGES TO ACCOUNTING POLICIES

The accounting policies are laid out within Note 1 of the Accounts. These policies reflect the 2021/22 Code of Practice Guidance Notes. In 2021/22 the policy for the componentisation of EUV- Social Housing assets was amended to introduce a deminimus of £10k for individual components, any below this limit are not depreciated separately but as part of the main structure.

STATEMENT OF RESPONSIBILITIES FOR THE STATEMENT OF ACCOUNTS

STATEMENT OF ACCOUNTS FOR THE YEAR ENDED 31ST MARCH, 2022

The Council's Responsibilities:

- (a) To make arrangements for the proper administration of its financial affairs and to secure that one of its officers has the responsibility for the administration of those affairs. In this Council in the financial year 2021/22 that officer was the Chief Financial Officer
- (b) To manage its affairs to secure economic, efficient and effective use of its resources and safeguard its assets.
- (c) To approve the Statement of Accounts.

The Chief Financial Officer and Section 151 Officer's Responsibilities:

The Chief Financial Officer is responsible for the preparation of the Council's Statement of Accounts which is required to give a "true and fair" view of the financial position of the Council.

In preparing the statement of accounts the Chief Financial Officer has to select accounting policies and apply them consistently, make judgements and estimates that are reasonable, and ensure that the Statement of Accounts complies with the Code of Practice on Local Authority Accounting.

The Chief Financial Officer also has to keep proper accounting records which are up to date and to take reasonable steps to prevent and detect fraud and other irregularities.

This Statement of Accounts is prepared and published in accordance with the Accounts and Audit Regulations 2015 and the Code of Practice on Local Authority Accounting issued by the Chartered Institute of Public Finance and Accountancy.

This Statement of Accounts presents a true and fair view of the financial position of the Council at 31st March, 2022 and its income and expenditure for the year ended on that date.

EMMA THOMAS

round

Assistant Director, Finance Dated: 29.09.2023

Certificate of Approval by Joint Governance Committee

I confirm that these Accounts were approved by the Joint Governance and Audit Committee of Adur District Council and Worthing Borough Council on 23th March 2023.

ANDY McGREGOR

Chairman, Joint Governance Committee Dated: 29.09.2023

MOVEMENT IN RESERVES STATEMENT

This Statement shows the movement in the year on the different reserves held by the Council, analysed into 'usable reserves' (i.e. those that can be applied to fund expenditure or reduce local taxation) and 'unusable reserves', such as the revaluation of non-current assets. The 'Surplus or (Deficit) on the Provision of Services' line shows the true economic cost of providing the Council's services, more details of which are shown in the Comprehensive Income and Expenditure Statement. These are different from the statutory amounts required to be charged to the General Fund Balance and Housing Revenue Account for Council Tax setting and dwellings rent setting purposes. The 'Net Increase/Decrease before Transfers to Earmarked Reserves' line shows the statutory General Fund Balance and Housing Revenue Account Balance before any discretionary transfers to or from earmarked reserves undertaken by the Council.

	General Fund	Earmarked GF	Housing Revenue	Earmarked HRA	Capital Receipts	Major Repairs	Capital Grants	Total Usable	Unusable	Total Authority
	Balance	Reserves	Account	Reserves	Reserves	Reserve	Reserve	Reserves	Reserves	Reserves
	£'000	£'000	£'000	£'000	£'000	£'000	£'000	£'000	£'000	£'000
Balance at 31st March 2020 c/fwd	(952)	(1,312)	(1,013)	(1,865)	(3,454)	(5,349)	(2,113)	(16,058)	(140,190)	(156,248)
Surplus or (deficit) on provision of services	688	-	(586)	-	-	-	-	102	-	102
Other Comprehensive Expenditure & Income	-	-	-	-	-	-	-	-	(20,226)	(20,226)
Total Comprehensive Expenditure Income	688	-	(586)	-	-	-	-	102	(20,226)	(20,124)
Adjustments between accounting and funding basis under Regs. (Note 7)	(5,972)	-	1,250	-	1,132	(2,118)	(1,904)	(7,612)	7,612	-
Net (Increase)/Decrease before Transfers to Earmarked Reserves	(5,284)	-	664	-	1,132	(2,118)	(1,904)	(7,510)	(12,614)	(20,124)
Transfers to/from Earmarked Reserves (Note 8)	5,285	(5,285)	-	-	-	-	-	-	-	-
(Increase)/Decrease in Year	1	(5,285)	664	-	1,132	(2,118)	(1,904)	(7,510)	(12,614)	(20,124)
Balance at 31st March 2021 c/fwd	(951)	(6,597)	(349)	(1,865)	(2,322)	(7,467)	(4,017)	(23,568)	(152,804)	(176,372)
Movement in Reserves during 2021/22										-
Surplus or (deficit) on provision of services	(3,061)	-	1,298	-	-	-	-	(1,763)	-	(1,763)
Other Comprehensive Expenditure & Income				-	-	-	-	-	(30,707)	(30,707)
Total Comprehensive Expenditure and Income Adjustments between accounting	(3,061)	-	1,298	-	-	-	-	(1,763)	(30,707)	(32,470)
basis and funding basis under regulations (Note 7)	5,111	-	(1,495)	-	(1,013)	(598)	1,554	3,559	(3,559)	-
Net (Increase)/Decrease before Transfers to Earmarked Reserves Contribution to Major Repairs Reserve	2,050	-	(197)	-	(1,013)	(598) -	1,554 -	1,796	(34,266)	(32,470)
Transfers to/from Earmarked Reserves (Note 8)	(2,150)	2,150	(1,306)	1,306	-	-	-	-	-	-
(Increase)/Decrease in Year	(100)	2,150	(1,503)	1,306	(1,013)	(598)	1,554	1,796	(34,266)	(32,470)
Balance at 31st March 2022	(1,051)	(4,447)	(1,852)	(559)	(3,335)	(8,065)	(2,463)	(21,772)	(187,070)	(208,842)

COMPREHENSIVE INCOME AND EXPENDITURE STATEMENT

This statement shows the accounting cost in the year of providing services in accordance with generally accepted accounting practices.

	2021/22 Gross Expenditure	2021/22 Gross Income	Note	2021/22 Net Expenditure	2020/21 Gross Expenditure	2020/21 Gross Income	2020/21 Net Income/ Expenditure
	£'000	£'000		£'000	£'000	£'000	£'000
The Leader	879	(158)		721	609	(43)	566
Environment	6,337	(2,593)		3,744	5,939	(2,008)	3,931
Health & Wellbeing	2,931	(1,285)		1,646	1,876	(1,062)	814
Customer Services	17,878	(15,910)		1,968	26,848	(25,490)	1,358
Regeneration	4,154			3,077	2,326	, ,	
Resources	5,180	(2,145)		3,035	5,284	(2,512)	2,772
Net Cost of General Fund Services	37,359	(23,168)		14,191	42,882	(31,999)	10,883
Housing Revenue Account	14,106	(14,042)		64	10,596	(13,421)	(2,825)
Net Cost of Services	51,465	(37,210)		14,255	53,478	(45,420)	8,058
Other Operating Expenditure			9	1,234			2,436
Financing and Investment Income and Expenditure				(3,495)			3,258
Taxation and non-specific grant income				(13,757)			(13,650)
(Surplus) or Deficit on Provision of Services				(1,763)			102
(Surplus)/Deficit arising on revaluation of Property, Plant and Equipment Assets				(23,690)			(20,373)
Remeasurements of the net defined pension benefit liability				(7,017)			147
Other Comprehensive Income and Expenditure				(30,707)			(20,226)
Total Comprehensive Income and Expenditure				(32,470)			(20,124)

BALANCE SHEET

The Balance Sheet shows the value as at the Balance Sheet date of the assets and liabilities recognised by Adur District Council. The net assets of Adur District Council (assets less liabilities) are matched by the reserves held by the Committee.

are matched by the reserves held by the Committee.			-
	See Note No:	As at 31st March 2022	As at 31st March 2021
		£'000	£'000
Long Term Assets:			
Property, Plant & Equipment	12	279,088	263,626
Heritage Assets	13	368	366
Investment Property	14	79,531	75,891
Intangible Assets	15	1,080	669
Long Term Investments	17	3,213	2,738
Long Term Debtors	18	18	25
Total Long Term Assets		363,298	343,315
Current Assets:			
Short Term Investments	17	18,034	3,012
Assets Held For Sale	16	6,712	280
Inventories		64	71
Short Term Debtors	18	9,099	12,118
Cash & Cash Equivalents	19	4,317	7,540
Total Current Assets		38,226	23,021
Current Liabilities:			
Short Term Borrowing	17	(13,010)	(8,756)
Short Term Creditors	20	(15,566)	(13,784)
Provisions	21	(699)	(862)
Grants Received in Advance Revenue	33	(4,263)	(563)
Total Current Liabilities		(33,538)	(23,965)
Long Term Liabilities:			
Long Term Borrowing	17	(149,720)	(151,385)
Other Long Term Liabilities	37	(9,424)	(14,614)
Total Long Term Liabilities		(159,144)	(165,999)
Net Assets		208,842	176,372
Financed By Reserves:			
Usable Reserves	22	(21,772)	(23,568)
Unusable Reserve	23	(187,070)	(152,804)
Total Reserves		(208,842)	(176,372)

Thouse. 29.09.2023

CASH FLOW STATEMENT

The Cash Flow Statement shows the changes in cash and cash equivalents of the Council during the reporting period. The statement shows how the Council generates and uses cash and cash equivalents by classifying cash flows as operating, investing and financing activities. The amount of net cash flows arising from operating activities is a key indicator of the extent to which the operations of the Council are funded by way of taxation and grant income or from the recipients of services provided by the Council. Investing activities represent the extent to which cash outflows have been made for resources which are intended to contribute to the Council's future service delivery. Cash flows arising from financing activities are useful in predicting claims on future cash flows by providers of capital (i.e. borrowing) to the Council.

See Note	2021/22	2020/21	
		£'000	£'000
Net (surplus) or deficit on provision of services	24	1,763	(102)
Adjustments to net surplus or deficit on the provision of services for non cash movements	24	13,126	17,902
Adjustments for items included in the net surplus or deficit on the provision of services that are investing and financing activities	24	(5,970)	(13,105)
Net cash flows from Operating Activities	24	8,919	4,695
Investing Activities	25	(19,101)	6,971
Financing Activities	26	6,959	(8,323)
Net increase or decrease in cash and cash equivalents Cash and cash equivalents at the beginning of the reporting		(3,223) 7,540	3,343 4,197
period		7,540	4,197
Cash and cash equivalents at the end of the reporting period	19	4,317	7,540

NOTES TO THE ACCOUNTS

NOTE 1: ACCOUNTING POLICIES

GENERAL PRINCIPLES

The accounts comply with the Code of Practice on Local Authority Accounting (the Code), issued by the Chartered Institute of Public Finance and Accountancy (CIPFA). Accounting policies and estimation techniques have been selected and used having regard to the accounting principles and concepts set out in International Financial Reporting Standards *Framework for the Preparation of Financial Statements*, specifically:

- The qualitative characteristics of financial information
- Relevance
- Reliability
- Comparability
- Understand ability
- Materiality
- Accruals
- Going concern

The accounting convention adopted in the Statement of Accounts is principally historical cost, modified by the revaluation of certain categories of non-current assets and financial instruments.

ACCRUALS

The revenue and capital accounts of the Council are maintained on an accruals basis in accordance with the Code. Sums due to or payable by the Council at the end of each financial year are brought into account (irrespective of whether cash has been received or payment has been made). Where actual costs are not available, accruals for debtors and creditors are made on a best-estimate basis.

At the end of each financial year an estimate is made of doubtful debts – amounts due to the Council, but unlikely to be received. The total value of these amounts is provided as a provision for bad debt and deducted from the debtors balance in the Balance Sheet. The current de minimis is £1,000.

COUNCIL TAX AND BUSINESS RATES (ENGLAND)

Billing authorities act as agents, collecting council tax and non-domestic rates (NDR) on behalf of the major preceptors (including government for NDR) and, as principals, collecting council tax and NDR for themselves. Billing authorities are required by statute to maintain a separate fund (the Collection Fund) for the collection and distribution of amounts due in respect of council tax and NDR. Under the legislative framework for the Collection Fund, billing authorities, major preceptors and central government share proportionately the risks and rewards, that the amount of council tax, and NDR collection could be less or more than predicted.

Accounting for Council Tax and NDR

The council tax and NDR income included in the Comprehensive Income and Expenditure Statement is the Council's share of accrued income for the year. However, regulations determine the amount of council tax and NDR that must be included in the Council's General Fund.

Therefore, the difference between the income included in the Comprehensive Income and Expenditure Statement and the amount required by regulation to be credited to the General Fund is taken to the Collection Fund Adjustment Account and included as a reconciling item in the Movement in Reserves Statement.

The Balance Sheet includes the Council's share of the end of year balances in respect of council tax and NDR relating to arrears, impairment allowance for doubtful debts, overpayments and repayments and provision for appeals.

REVENUE RECOGNITION

Revenue recognition has been accounted for in accordance with IFRS 15. Revenue is measured at fair value of the consideration received or receivable. Fair value is generally regarded as the amount for which an asset could be acquired, or a liability settled, between knowledgeable, willing parties in an arm's length transaction. The majority of the Council's transactions are 'non exchange' and the impact of IFRS 15 is not material to the accounts.

SUPPORT SERVICES

The costs of overheads and support services are charged to service segments in accordance with the Council's arrangements for accountability and financial performance.

JOINT OPERATIONS

Jointly controlled operations are activities undertaken by the Council in conjunction with other ventures that involve the use of the assets and resources of the joint ventures rather than the establishment of a separate entity. The Council recognises on its Balance Sheet only its share of the jointly controlled assets and related liabilities; whilst on its Comprehensive Income and Expenditure Statement it recognises those expenses that it incurs on its own behalf or jointly with others in respect of its interest in the joint arrangement and income that it earns from the activity of the operation.

VALUE ADDED TAX

VAT is included in the Comprehensive Income and Expenditure Account only to the extent that it is irrecoverable.

GRANTS AND CONTRIBUTIONS

Whether paid on account, by instalments or in arrears, government grants and third party contributions and donations are recognised as due to the Council when there is reasonable assurance that:

- the Council will comply with the conditions attached to the payments, and
- the grants or contributions will be received.

Grants and contributions for capital purposes are recognised as income on receipt as long as there is no condition for their use that has not been satisfied. Where there is a condition the amount will be held as a receipt in advance until the condition is satisfied at which point the amount is recognised as income.

Where capital grants are recognised as income they are reversed out of the General Fund in the Movement in Reserves Statement and held as unapplied reserves until used to finance capital expenditure.

LEASES

Leases are classified as finance leases where the terms of the lease transfer substantially all the risks and rewards incidental to ownership of the property, plant or equipment from the lessor to the lessee. All other leases are classified as operating leases.

Where a lease covers both land and buildings, the land and buildings elements are considered separately for classification. Arrangements that do not have the legal status of a lease but convey a

right to use an asset in return for payment are accounted for under this policy where fulfilment of the arrangement is dependent on the use of specific assets.

A de minimis value of £10,000 per leased asset within a lease contract has been applied to all items obtained by lease. Leased assets valued below these limits are treated as revenue expenditure. Software rentals are not treated as leases.

The Council as Lessee - Finance Leases:

Property, plant and equipment held under finance leases is recognised on the Balance Sheet at the commencement of the lease at its fair value measured at the lease's inception (or the present value of the minimum lease payments, if lower). The asset recognised is matched by a liability for the obligation to pay the lessor. Initial direct costs of the Council are added to the carrying amount of the asset. Premiums paid on entry into a lease are applied to writing down the lease liability. Contingent rents are charged as expenses in the periods in which they are incurred.

Lease payments are apportioned between:

- a charge for the acquisition of the interest in the property, plant or equipment, which is applied to write down the lease liability, and
- a finance charge, which is debited to the Financing and Investment Income and Expenditure line in the Comprehensive Income and Expenditure Statement.

Property, plant and equipment recognised under finance leases is accounted for using the policies applied generally to such assets, subject to depreciation being charged over the lease term if this is shorter than the asset's estimated useful life (where ownership of the asset does not transfer to the Council at the end of the lease period).

The Council is not required to raise council tax to cover depreciation or revaluation and impairment losses arising on leased assets. Instead, a prudent annual contribution is made from revenue funds towards the repayment of borrowing undertaken to finance the capital investment in accordance with statutory requirements. Depreciation and revaluation and impairment losses are therefore substituted by a revenue contribution in the General Fund Balance, by way of an adjusting transaction with the Capital Adjustment Account in the Movement in Reserves Statement for the difference between the two.

The Council as Lessee - Operating Leases:

Rentals paid under operating leases are charged to the Comprehensive Income and Expenditure Statement as an expense of the services benefiting from use of the leased property, plant or equipment. Charges are made on a straight-line basis over the life of the lease; even if this does not match the pattern of payments (e.g. there is a rent-free period at the commencement of the lease).

The Council as Lessor - Finance Leases:

Where the Council grants a finance lease over a property or an item of plant or equipment, the relevant asset is written out of the Balance Sheet as a disposal. At the commencement of the lease, the carrying amount of the asset in the Balance Sheet (whether property, plant and equipment or assets held for sale) is written off to the Other Operating Expenditure line in the Comprehensive Income and Expenditure Statement as part of the gain or loss on disposal.

The Council as Lessor - Finance Leases:

A gain, representing the Council's net investment in the lease, is credited to the same line in the Comprehensive Income and Expenditure Statement also as part of the gain or loss on disposal (i.e. netted off against the carrying value of the asset at the time of disposal), matched by a lease (long-term debtor) asset in the Balance Sheet.

Lease rentals receivable are apportioned between:

- a charge for the acquisition of the interest in the property, which is applied to write down the lease debtor (together with any premiums received), and
- finance income (credited to the Financing and Investment Income and Expenditure line in the Comprehensive Income and Expenditure Statement).

The gain credited to the Comprehensive Income and Expenditure Statement on disposal is not permitted by statute to increase the General Fund Balance and is required to be treated as a capital receipt. Where a premium has been received, this is posted out of the General Fund Balance to the Capital Receipts Reserve in the Movement in Reserves Statement.

Where the amount due in relation to the lease asset is to be settled by the payment of rentals in future financial years, this is posted out of the General Fund Balance to the Deferred Capital Receipts Reserve in the Movement in Reserves Statement. When the future rentals are received, the element for the capital receipt for the disposal of the asset is used to write down the lease debtor. At this point, the deferred capital receipts are transferred to the Capital Receipts Reserve.

The written-off value of disposals is not a charge against council tax, as the cost of non-current assets is fully provided for under separate arrangements for capital financing. Amounts are therefore appropriated to the Capital Adjustment Account from the General Fund Balance in the Movement in Reserves Statement.

The Council as a Lessor - Operating Leases:

Where the Council grants an operating lease over a property or an item of plant or equipment, the asset is retained in the Balance Sheet. Rental income is credited to the Other Operating Expenditure line in the Comprehensive Income and Expenditure Statement. Credits are made on a straight-line basis over the life of the lease, even if this does not match the pattern of payments (e.g. there is a premium paid at the commencement of the lease). Initial direct costs incurred in negotiating and arranging the lease are added to the carrying amount of the relevant asset and charged as an expense over the lease term on the same basis as rental income.

NON-CURRENT ASSETS

Expenditure and Valuation principles

Expenditure on the acquisition, creation or enhancement of non-current assets is required to be capitalised on an accruals basis in the Balance Sheet, provided that the non-current asset yields benefits to the Council and the services it provides, for a period of more than one year. This excludes expenditure on routine repairs and maintenance of non-current assets and operating leases which are charged directly to service revenue accounts.

Expenditure and Valuation principles

Non-current assets are valued on the basis recommended by CIPFA and in accordance with the Statements of Asset Valuation Principles and Guidance Notes issued by The Royal Institution of Chartered Surveyors (RICS). Non-current assets are classified into the groupings required by the International Financial Reporting Standards (IFRS) code.

The surpluses arising on the revaluation of property, plant and equipment are credited to the Revaluation Reserve. The exception to this is where previous revaluation losses have been debited to the Comprehensive Income and Expenditure Account. Where this has occurred the surplus on revaluation is credited to the Comprehensive Income and Expenditure Account up to the value of the previous revaluation loss, less the value of depreciation, that would have been charged had there been no revaluation loss.

Surpluses arising on the revaluation of investment properties are credited to the Comprehensive Income and Expenditure Account. The Revaluation Reserve only includes gains since its inception

from 1st April, 2007; prior gains were incorporated into the Capital Adjustment Account. The Council applies a five-year rolling programme of revaluations and at the end of each financial year the market value of each category of assets is reviewed. If there has been an increase or decrease of 5% or more during the year, the relevant asset category is revalued in line with the valuation change. The principal valuation bases used are:

- Property, Plant and Equipment assets are initially valued at cost and included in the balance sheet at current value. Where there is no open market value, assets are included in the balance sheet at depreciated replacement cost. Community assets and infrastructure assets are stated at depreciated historical cost, assets under construction are stated at cost. Donated assets are revalued at current value.
- Investment properties are included in the balance sheet at fair value and need to meet the
 criteria of property (land or a building, or part of a building, or both) held solely to earn rentals
 or for capital appreciation or both.
- Assets held for sale are included in the balance sheet if their carrying amount is going to be recovered principally through a sale transaction rather than through continued use.
- Assets are reclassified as Held for Sale when the following criteria are met:
 - i) The asset is available for sale in its present condition subject only to terms that are customary for sales of such assets (or disposal groups).
 - ii) The sale must be highly probable.
 - iii) The appropriate level of management must be committed to a plan to sell the asset (or disposal group).
 - iv) An active programme to locate a buyer and complete the sale must have been initiated.
 - v) The asset (or disposal group) must be actively marketed for sale at a price that is reasonable in relation to the current value.
 - vi) The sale should be expected to qualify for recognition as a completed sale within one year from the date of classification except where the sale is likely to proceed to a sale without significant changes to the plan of sale, or that significant changes to the plan will be made or that the plan will be withdrawn.

For 2021/22 the Council's values of land and buildings have been included in the accounts based on valuations either by external valuers or by the council's Estates office. A de minimis value of £10,000 per capital contract or rolling programme has been applied to new vehicles, plant and equipment, and for new land and buildings. Assets valued below these limits are not included, unless they are included in the rolling revaluation programme.

Fair Value Measurement

The council measures some of its non-financial assets such as surplus assets and investment properties and some of its financial instruments such as shareholding for policy purposes at fair value at each reporting date. Fair value is the price that would be received to sell an asset, or paid to transfer a liability in an orderly transaction between market participants at the measurement date.

The fair value measurement assumes that the transaction to sell the asset or transfer the liability takes place either:

- a) in the principal market for the asset or liability, or
- b) in the absence of a principal market, in the most advantageous market for the asset or liability.

The council measures the fair value of an asset or liability using the assumptions that market participants would use when pricing the asset or liability, assuming that market participants act in their economic best interest. When measuring the fair value of a non-financial asset, the council takes into account a market participant's ability to generate economic benefit by using the asset in its highest and best use or by selling it to another market participant that would use the asset in its highest and best use.

The council uses valuation techniques that are appropriate in the circumstances and for which sufficient data is available, maximising the use of relevant observable inputs and minimising the use of unobservable inputs. Inputs to the valuation techniques in respect of assets and liabilities for which fair value is measured or disclosed in the council's financial statements are categorised within the fair value hierarchy, as follows:

- Level 1 quoted prices (unadjusted) in active markets for identical assets or liabilities that the authority can access at the measurement date.
- Level 2 inputs other than quoted prices included within Level 1 that are observable for the asset or liability, either directly or indirectly.
- Level 3 unobservable inputs for the asset or liability.

Disposals

Assets are removed from the Balance Sheet in the year of sale and the profit or loss on disposal is charged to the Comprehensive Income and Expenditure Account.

Charges to Revenue for Non-current Assets

Service revenue accounts, central support services, and trading accounts are charged with a depreciation charge, profit or loss on disposal and any impairment loss for all non-current assets used in the provision of services. (An impairment loss is only charged to revenue, if there is no balance on the Revaluation Reserve.) The depreciation charge is credited out of the Comprehensive Income and Expenditure Statement via the Movement in Reserves Statement on the General Fund Balance so that there is no impact on the amount required to be raised from local taxation for the provision of Council services.

Asset lives are established by reference to the expected timespan over which the Council expects to get economic benefits from that asset. This could be a valuer or the officer using the asset.

The useful life of assets is determined as follows, excepting where there may be exceptional circumstances:

Buildings 15-60 years (except when impairment has occurred)

Vehicles 7-10 years
Equipment >1 to <25 years
Intangible Assets, Software Infrastructure assets 5 - 50 years
Community assets Held in perpetuity
Assets (Finance Leases) Up to 10 years

Inputs to the valuation techniques in respect of assets and liabilities for which fair value is measured or disclosed in the council's financial statements are categorised within the fair value hierarchy, as follows:

Disposals

Assets are removed from the Balance Sheet in the year of sale and the profit or loss on disposal is charged to the Comprehensive Income and Expenditure Account.

Impairment

The value at which each category of assets is included in the balance sheet has been reviewed at the year-end, and there was reason to believe that the value had reduced materially in the period due to impairment; the valuation would be adjusted accordingly.

Depreciation

Depreciation is charged to service revenue accounts for most non-current assets:

- newly acquired assets are depreciated on asset values at 1st April in the year following their confirmation as fully operational assets, except where the acquisition is material when depreciation is calculated at the date of acquisition. Assets in the course of construction are not depreciated until they are brought into use.
- assets disposed of are depreciated in the year of disposal.
- depreciation is calculated using the straight-line method over the useful life of the asset, based on asset values at 1st April except where there are material acquisitions or disposals in any year where depreciation is calculated at date of acquisition or disposal.
- assets acquired under Finance Leases are depreciated over the asset life, or the lease term if shorter.
- assets held for sale, investment properties, assets under construction and community assets are not depreciated.

Componentisation of Assets

Where an item of Property, Plant and Equipment has major components, the cost of which is significant in relation to the total cost, the components are depreciated separately. The Council uses the straight line method of depreciation over the useful economic life (UEL) of the component.

In accordance with the Code, significant components are recognised as assets as acquired, enhanced or revalued from 1st April 2010 onwards, and not retrospectively of this date.

When a component is replaced or restored, the carrying amount of the old component is de-recognised by indexing the cost of the replacement back to the estimated inception date and adjusting for subsequent depreciation and impairment. When replaced components are written out, this does not result in a loss on either asset values or asset sales.

For Property, Plant and Equipment the accounting policy is to componentise all land and property assets valued at £50,000 or more in total where there has been a revaluation or enhancement since 1st April 2010.

The following component categories and useful lives are used:

- Land indefinite
- Main building structures 60 years
- Replaceable building structures 25 years
- Services 20 years
- External works 35 years

Existing Use Value - Social Houses

A de-minimus value of £10,000 has been set for individual components, component valued below the deminimus level will be depreciated as part of the main structure.

Any Revaluation Reserve balances associated with componentised assets are attributed firstly to land and then to the main building structures, as it is considered unlikely that component replacements will give rise to revaluation gains and losses independently of the structure of a building. The exception would be if the Revaluation Reserve balance exceeded the valuation of the land and main building structure, when the remaining balance would be attributed to the other categories.

INTANGIBLE ASSETS

The following criteria need to be met before an asset is classified as an intangible asset:

- The asset must be identifiable

- The asset must lack physical substance.
- The asset is controlled by the Authority which will realise future economic benefits.
- Intangible assets are measured at cost.
- Intangible assets are amortised over their useful lives.

Intangible assets are either internally generated or purchased. Software licences are capitalised as intangible assets and amortised on a straight line basis over the expected life of the asset.

HERITAGE ASSETS

Definition

- A tangible heritage asset is defined as a tangible asset with historical, artistic, scientific, technological, geophysical or environmental qualities that is held and maintained principally for its contribution to knowledge and culture.
- An intangible heritage asset is defined as an intangible asset with cultural, environmental or historical significance.

Recognition

The Council recognises heritage assets when the Council has information on the cost or value of the asset. Where information on cost or value is not available, and the cost of obtaining the information outweighs the benefits to the users of the financial statements, the Council does not recognise the asset on the Balance Sheet. Assets which are not recognised in the Balance Sheet are included in Disclosure notes.

Valuation

The Council's heritage assets are normally measured at valuation except where it is not possible to establish a valuation; for example if there is no market for a particular heritage asset or where it is not possible to provide a reliable estimate of the replacement cost of the asset due to the lack of comparative information.

The unique nature of many heritage assets makes a reliable valuation complex. Therefore where it is not practicable to obtain a valuation for an asset (at a cost which is commensurate with the benefits to users of the financial statements) and cost information is available, the asset is carried at historical cost (less any accumulated depreciation, amortisation and impairment losses). Valuations may be made by any method that is appropriate and relevant and are reviewed with sufficient regularity to ensure they remain current

Depreciation, amortisation and impairment

Tangible heritage assets are not depreciated as the assets are considered to have very long or infinite lives. Amortisation of intangible assets is considered on an individual asset basis. Assets are reviewed for impairment where an asset has suffered physical deterioration or breakage, or where doubts arise as to the authenticity of the heritage asset.

Accounting

Heritage assets are accounted for in the same way as property, plant and equipment and intangible assets.

INVESTMENT PROPERTIES

Investment Properties are those held solely to earn rentals and/or for capital appreciation. The definition is not met if the property is used in any way to facilitate the delivery of services or

production of goods, is held for sale or for the purposes of regeneration, employment or support of the local economy.

CAPITALISATION OF BORROWING COSTS

IAS 23 requires borrowing costs, such as interest payments and other financing charges, to be capitalised in respect of assets that take a substantial period of time to get ready for use or sale. Capitalisation of borrowing costs is required to continue until the point at which the related assets become operational or are sold. The Council's policy is to capitalise the interest where it is material.

REVENUE EXPENDITURE FUNDED FROM CAPITAL UNDER STATUTE

Expenditure incurred during the year that may be capitalised under statutory provisions, but that does not result in the creation of a non-current asset, has been charged as expenditure to the relevant service in the Comprehensive Income and Expenditure Statement in the year. Where the council has determined to meet the cost of this expenditure from existing capital resources or by borrowing, a transfer in the Movement in Reserves Statement from the General Fund Balance to the Capital Adjustment Account then reverses out the amounts charged so that there is no impact on the level of council tax.

INVENTORIES

This Council has accounted for inventories (stock) in accordance with IAS2 and IPSAS 12, which includes public sector interpretations of measurement which the Code has adopted.

WORK IN PROGRESS

Any rechargeable works are shown at the actual cost incurred (excluding overheads allocation) at 31st March.

RESERVES

The council sets aside specific amounts as reserves for future policy purposes or to cover contingencies. Reserves are created by transferring amounts out of the General Fund Balance. When expenditure to be financed from the reserve is incurred, it is charged to the appropriate service in that year to score against the Surplus or Deficit on the Provision of Services in the Comprehensive Income and Expenditure Statement. The reserve is then transferred back into the General Fund Balance so that there is no net charge against council tax for the expenditure.

Certain reserves are kept to manage the accounting processes for non-current assets, financial instruments, local taxation, retirement and employee benefits and do not represent usable resources for the Council - these reserves are explained in the relevant policies.

PROVISIONS

The Council establishes provisions for specific expenses that are certain to be incurred but the amount of which cannot yet be determined accurately.

Provisions are charged to the appropriate service revenue account in the year that the council becomes aware of the obligation, based on the estimate of the likely settlement. When payments are eventually made, they are charged to the provision set up in the Balance Sheet. Estimated settlements are reviewed at the end of each financial year – where it becomes more likely than not that a transfer of economic benefits will not now be required or a lower settlement is made, the provision is reversed and credited back to the relevant service revenue account.

A provision is made for business rates appeals which are likely to be settled in the favour of the appellant. This is based on all known outstanding business rate appeals which have been lodged with the Valuation Office together with an allowance for new appeals which may emerge in the

future. The amount provided for is based on information received from the Valuation Office and is assessed on the likely change to rateable value as adjusted by locally assessed success rates.

CONTINGENT ASSETS AND CONTINGENT LIABILITIES

Contingent assets are possible assets arising from past events whose existence will only be confirmed by future events not wholly within the control of the Council. Contingent assets are not accrued in the accounting statements, in conformity with the concept of prudence. Material contingent assets are disclosed within the notes to the accounts if the inflow of a receipt or economic benefit is probable.

Contingent liabilities are possible obligations arising from past events whose existence will only be confirmed by future events not wholly within the control of the Council. Contingent liabilities also arise in circumstances where a provision would otherwise be made but either it is not probable or the amount of the obligation cannot be measured reliably. Contingent liabilities are not recognised in the Balance Sheet but disclosed in a note to the accounts unless perceived as being remote.

FINANCIAL INSTRUMENTS

Financial Liabilities

Financial liabilities are recognised on the Balance Sheet when the council becomes a party to the contractual provisions of a financial instrument and are initially measured at fair value and are carried at their amortised cost.

Annual charges to the Financing and Investment Income and Expenditure line in the Comprehensive Income and Expenditure Statement (CIES) for interest payable are based on the carrying amount of the liability, multiplied by the effective rate of interest for the instrument. The effective interest rate is the rate that exactly discounts estimated future cash payments over the life of the instrument to the amount at which it was originally recognised.

For most of the borrowings that the authority has, this means that the amount presented in the Balance Sheet is the outstanding principal repayable (plus accrued interest); and interest charged to the Comprehensive Income and Expenditure Statement is the amount payable for the year according to the loan agreement.

Where premiums and discounts have been charged to the CIES, regulations allow the impact on the General Fund Balance to be spread over future years. The Council has a policy of spreading the gain or loss over the term that was remaining on the loan against which the premium was payable or discount receivable when it was repaid.

The reconciliation of amounts charged to the CIES to the net charge required against the General Fund Balance is managed by a transfer to or from the Financial Instruments Adjustment Account in the Movement in Reserves Statement.

Financial Assets

Financial assets are classified based on a classification and measurement approach that reflects the business model for holding the financial assets and their cash flow characteristics.

There are three main classes of financial assets measured at:

- amortised cost
- fair value through profit or loss (FVPL), and
- fair value through other comprehensive income (FVOCI)

The Council's business model is to hold investments to collect contractual cash flows. Financial assets are therefore classified as amortised cost, except for those whose contractual payments are

not solely payments of principal and interest (i.e. where the cash flows do not take the form of a basic debt instrument).

Financial Assets Measured at Amortised Cost

Financial assets measured at amortised cost are recognised on the Balance Sheet when the Council becomes a party to the contractual provisions of a financial instrument and are initially measured at fair value. They are subsequently measured at their amortised cost. Annual credits to the Financing and Investment Income and Expenditure line in the Comprehensive Income and Expenditure Statement (CIES) for interest receivable are based on the carrying amount of the asset multiplied by the effective rate of interest for the instrument. For most of the financial assets held by the Council, this means that the amount presented in the Balance Sheet is the outstanding principal receivable (plus accrued interest) and interest credited to the CIES is the amount receivable for the year in the loan agreement.

Any gains and losses that arise on the de-recognition of an asset are credited or debited to the Financing and Investment Income and Expenditure line in the CIES.

Expected Credit Loss Model

The Council recognises expected credit losses on all of its financial assets held at amortised cost or FVOCI, either on a 12 month or lifetime basis. The expected credit loss model also applies to lease receivables and contract assets. Only lifetime losses are recognised for trade receivables (debtors) held by the Council.

Impairment losses are calculated to reflect the expectation that the future cash flows might not take place because the borrower could default on their obligations. Credit risk plays a crucial part in assessing losses. Where risk has increased significantly since an instrument was initially recognised, losses are assessed on a lifetime basis. Where risk has not increased significantly or remains low, losses are assessed on the basis of 12-month expected losses.

Financial Assets Measured at Fair Value through Other Comprehensive Income

Financial assets that are measured at FVOCI are recognised on the Balance Sheet when the Council becomes a party to the contractual provisions of a financial instrument and are initially measured and carried at fair value. Fair value gains and losses are recognised as they arise in other comprehensive income.

The Council has two small shareholdings acquired for policy purposes, which are designated as FVOCI:

- shares in the UK Municipal Bonds Agency, which was set up to help local councils finance their investment in projects no value is currently assigned to these shares
- deferred shares in Boom! Credit Union, which supports people who live or work in Surrey, West Sussex or Kingston

The Council will recognise losses on these shareholdings to the extent that the underlying assets of the organisation are no longer sufficient to promote its purpose.

Financial Assets Measured at Fair Value through Profit or Loss

Financial assets that are measured at FVPL are recognised on the Balance Sheet when the Council becomes a party to the contractual provisions of a financial instrument and are initially measured and carried at fair value. Fair value gains and losses are recognised as they arrive in the Surplus or Deficit on the Provision of Services.

Fair value measurement of financial assets

The fair value of an asset is the price that would be received to sell an asset in an orderly transaction between market participants at the measurement date. The fair value measurements of the Council's financial assets are based on the following techniques:

- instruments with quoted market prices the market price
- other instruments with fixed and determinable payments discounted cash flow analysis

The inputs to the measurement techniques are categorised in accordance with the following three levels:

- Level 1 inputs quoted prices (unadjusted) in active markets for identical assets that the council
 can access at the measurement date.
- Level 2 inputs inputs other than quoted prices included within Level 1 that are observable for the asset, either directly or indirectly.
- Level 3 inputs unobservable inputs for the asset.

Any gains and losses that arise on the de-recognition of the asset are credited or debited to the Financing and Investment Income and Expenditure line in the Comprehensive Income and Expenditure Statement.

Soft Loans

The Code has specific accounting requirements in respect of "soft loans", being loans made to or from third parties at preferential rates of interest below market rates. The Code requires that when soft loans are made, a loss is recorded in the CIES (debited to the appropriate service) for the present value of the interest that will be foregone over the life of the instrument, resulting in a lower amortised cost than the outstanding principal.

The Council issues soft loans to employees in respect of car loans, cycle loans and professional fees loans and is eligible for interest free loans to finance capital expenditure on energy efficiency projects. No adjustment in respect of these loans is made to the accounts to reflect the requirements of the Code on the grounds that the adjustment would be immaterial or impractical.

DEBT REDEMPTION

Statutory Guidance issued under s21(1A) of the Local Government Act 2003 places a duty on local authorities to make a prudent provision for debt redemption.

The provisions are made each year from the General Fund Revenue Accounts, which is then held in the Capital Adjustment Account (CAA). The accumulated provision held in the CAA is used to repay the principal amounts borrowed to finance capital investment.

In accordance with statutory guidance and the Council's statement for Minimum Revenue Provision (MRP), an amount is charged annually to revenue and set aside for the repayment of debt. The provision is made over the estimated life of the asset for which the borrowing is undertaken. Where appropriate, the Council may also make overpayments of MRP, which can be offset in future years.

INTERNAL INTEREST

A contribution is made to some Reserve Account balances based upon the average rate of return on the Council's investments for the year.

CASH AND CASH EQUIVALENTS

Cash and Cash Equivalents are defined as 'short term, highly liquid investments that are readily convertible to known amounts of cash, and which are subject to an insignificant risk of change in value'. Accordingly, the investments that may fall within the definition are principally held for short-term cash management purposes, not for obtaining a significant return on investment.

For the purpose of classifying cash equivalents within Financial Instruments, the Council's accounting policy is to categorise all fixed term deposits as investments, not cash equivalents (irrespective of the duration of the investments). This is because in practice, such deposits would not satisfy the requirement to be readily convertible to cash and would incur a penalty (loss in value) for early redemption. Therefore, in practice the Council's policy restricts the composition of cash and cash equivalents to notes and coins, current account balances held with its own banker, plus instant access call accounts or money market fund deposits placed in other financial institutions, that would be returnable without penalty within 24 hours' notice.

EXCEPTIONAL ITEMS

Where exceptional items of income and expense are material, their nature and amount is disclosed separately, either on the face of the Comprehensive Income and Expenditure Statement or in the notes to the accounts, depending on how significant the items are to an understanding of the Council's financial performance.

PRIOR PERIOD ADJUSTMENTS, CHANGES IN ACCOUNTING POLICIES AND ESTIMATES AND ERRORS

Prior period adjustments may arise as a result of a change in accounting policies or to correct a material error. Changes in accounting estimates are accounted for prospectively, i.e. in the current and future years affected by the change and do not give rise to a prior period adjustment.

Changes in accounting policies are only made when required by proper accounting practices or the change provides more reliable or relevant information about the effect of transactions, other events and conditions on the Council's financial position or financial performance.

Where a change is made, it is applied retrospectively (unless stated otherwise) by adjusting opening balances and comparative amounts for the prior period as if the new policy had always been applied.

Material errors discovered in prior period figures are corrected retrospectively by amending opening balances and comparative amounts for the prior period.

EMPLOYEE BENEFITS

Benefits Payable During Employment

Short-term employee benefits are those due to be settled wholly within 12 months of the year end. They include such benefits as wages and salaries, paid annual leave and paid sick leave, bonuses and non-monetary benefits (eg. cars) for current employees and are recognised as an expense for services in the year in which employees render service to the Council.

An accrual is made where the adjustment will have a material effect on the accounts for the cost of holiday entitlements (or any form of leave, eg.time off in lieu) earned by employees but not taken before the year-end which employees can carry forward into the next financial year. Any accrual is made at the wage and salary rates applicable in the following accounting year, being the period in which the employee takes the benefit. The accrual is charged to Surplus or Deficit on the Provision of Services, but then reversed through the Movement in Reserves Statement so that holiday benefits are charged to revenue in the financial year in which the holiday absence occurs. The Council's annual cost of accumulated absences as defined by the IFRS code of practice is not considered material and therefore has chosen not to accrue these costs.

Termination Benefits

Termination benefits are amounts payable as a result of a decision by the Council to terminate an officer's employment before the normal retirement date or an officer's decision to accept voluntary redundancy in exchange for those benefits and are charged on an accruals basis to the appropriate service or, where applicable, to a corporate service segment at the earlier of when the Council can no longer withdraw the offer of those benefits or when the Council recognises costs for a restructure.

Where termination benefits involve the enhancement of pensions, statutory provisions require the General Fund balance to be charged with the amount payable by the Council to the pension fund or pensioner in the year, not the amount calculated according to the relevant accounting standards.

In the Movement in Reserves Statement, appropriations are required to and from the Pensions Reserve to remove the notional debits and credits for pension enhancement termination benefits and replace them with debits for the cash paid to the pension fund and pensioners and any such amounts payable but unpaid at the year-end.

Post Employment Benefits

Employees of the Council are members of the Local Government Pensions Scheme, administered by West Sussex County Council (unless they choose to opt out). This scheme provides defined benefits to members (retirement lump sums and pensions), earned as employees working for the Council.

The Local Government Pension Scheme

The Local Government Scheme is accounted for as a defined benefits scheme:

- The liabilities of the West Sussex Pension Fund attributable to the Council are included in the Balance Sheet on an actuarial basis using the projected unit method ie an assessment of the future payments that will be made in relation to retirement benefits earned to date by employees, based on assumptions about mortality rates, employee turnover rates, etc, and projections of earnings for current employees.
- Liabilities are discounted to their value at current prices, using a discount rate based on the indicative rate of returns on bonds.
- The assets of the West Sussex Pension Fund attributable to the Council are included in the Balance Sheet at their fair value which is the bid value as required by IAS19.

The change in the net pensions liability is analysed into the following components:

- Service Cost comprising:
 - The current service cost the increase in liabilities as a result of years of service earned this year – allocated in the Comprehensive Income and Expenditure Statement to the services for which the employees worked:
 - The past service cost the increase in liabilities arising from current year decisions whose
 effect relates to years of service earned in earlier years debited to the Surplus or Deficit on
 the Provision of Services in the Comprehensive Income and Expenditure Statement as part
 of Non Distributed Costs;
 - Net interest on the net defined benefit liability (asset), i.e. net interest expense for the council

 the change during the period in the net defined benefit liability (asset) that arises from the passage of time charged to the Financing and Investment Income and Expenditure line of the Comprehensive Income and Expenditure Statement this is calculated by applying the discount rate used to measure the defined benefit obligation at the beginning of the period to the net defined benefit liability (asset) at the beginning of the period taking into account any

changes in the net defined benefit liability (asset) during the period as a result of contribution and benefit payments;

Re-measurements comprising:

- Actuarial gains and losses changes in the net pensions liability that arise because events have not coincided with assumptions made at the last actuarial valuation or because the actuaries have updated their assumptions – charged to the Pensions Reserve;
- Return on plan assets excluding amounts included in net interest on the net defined benefit liability(asset) – charged to the Pensions Reserve as other Comprehensive Income and Expenditure.
- Contributions paid to the West Sussex County Council Pension Fund cash paid as contributions to the pension fund in settlement of liabilities; not accounted for as an expense.

In relation to retirement benefits, statutory provisions require the General Fund balance to be charged with the amount payable by the Council to the pension fund or directly to pensioners in the year, not the amount calculated according to the relevant accounting standards. In the Movement in Reserves Statement, this means that there are appropriations to and from the Pensions Reserve to remove the notional debits and credits for retirement benefits and replace them with debits for the cash paid to the pension fund and pensioners and any such amounts payable but unpaid at the year-end. The negative balance that arises on the Pensions Reserve thereby measures the beneficial impact to the General Fund of being required to account for retirement benefits on the basis of cash flows rather than as the benefits are earned by employees.

Discretionary Benefits

The Council also has restricted powers to make discretionary awards of retirement benefits in the event of early retirements. Any liabilities estimated to arise as a result of an award to any member of staff are accrued in the year of the decision to make the award and accounted for using the same policies as are applied to the Local Government Pension Scheme.

EVENTS AFTER THE REPORTING PERIOD

Events after the Balance Sheet date are those events, both favourable and unfavourable, that occur between the end of the reporting period and the date when the Statement of Accounts is authorised for issue. Two types of events can be identified:

- Those events that provide evidence of conditions that existed at the end of the reporting period, the Statement of Accounts is adjusted to reflect such events.
- Those events that are indicative of conditions that arose after the reporting period the Statement of Accounts is not adjusted to reflect such events, but, where a category of events would have a material effect, disclosure is made in the notes of the nature of the events and either their estimated financial effect or a statement that such an estimate cannot be made reliably.

Events taking place after the date of authorisation for issue are not reflected in the Statement of Accounts.

CAPITAL RECEIPTS

Capital receipts are income over £10,000 received from the sale of land or other capital assets which may be used to finance capital expenditure or repay debt.

The usable portions of capital receipts from the disposal of assets are held in the Usable Capital Receipts Reserve until such time as they are used to finance other capital expenditure and/or to repay debt.

NOTE 2: ACCOUNTING STANDARDS ISSUED, BUT HAVE NOT YET BEEN ADOPTED

The Code of Practice on Local Authority Accounting in the United Kingdom (the Code) requires the disclosure of information relating to the expected impact of an accounting change that will be required by a new standard that has been issued but not yet adopted by the 2021/22 Code.

The Code also requires that changes in accounting policy are to be applied retrospectively unless transitional arrangements are specified.

- IFRS1 IFRS 1 First-time adoption will be amended in relation to foreign operations. The council does not have foreign operations so will not be impacted.
- IAS 37 Onerous contracts will be amended to clarify the intention but will not have a material impact.
- IAS 41 Agriculture will be amended but does not impact an urban local authority
- IAS 16 Property, Plant and Equipment: Proceeds before intended use This standard requires that any income generated by an asset before it is fully brought into use is charged to the income and expenditure statement rather than netted off the cost of acquisition. This standard will only have limited applicability to the Council and as such will not have a material impact on the Council's accounts.

The amendments are not expected to have a material effect on the Council's Statement of Accounts.

NOTE 3: CRITICAL JUDGEMENTS IN APPLYING ACCOUNTING POLICIES AND GOING CONCERN

Critical Judgements

The critical judgements made in the Statement of Accounts are:

- There is a high degree of uncertainty about future levels of funding for local government. The
 potential impact in the longer term of the Coronavirus (Covid-19) pandemic is not known.
 However, the Council has also considered known and expected government funding and
 determined that it has sufficient liquidity from its ability to access short term investments and
 sufficient general fund balances and reserves to continue to deliver services.
- The Council holds a significant portfolio of investment property and although in general terms economic activity is fragile, the Council judges that its portfolio is robust and that the assets will not be impaired as a result of a decrease in economic activity.
- Retirement Benefit Obligations The Council recognises and discloses its retirement benefit obligation in accordance with the measurement and presentational requirements of IAS 19 "Employee Benefits". The estimation of the net pension liability depends on a number of complex judgements and estimates relating to the discount rate used, the rate at which salaries are projected to increase, changes in retirement ages, mortality rates and expected returns on pension fund assets. West Sussex County Council, as the Pension Administering Authority, engages a firm of actuaries to provide expert advice about the assumptions to be applied. Changes in these assumptions made are set out in Note 1 and transactions disclosed in Note 38.
- As the accounting treatment and disclosures for operating and finance leases are significantly different, the Council has made judgements on whether its lease arrangements for land and buildings are operating leases or finance leases under the criteria of IAS17.
 These judgements are made in accordance with the Council's accounting policy on leases.

- The Council has made judgements about the likelihood of potential liabilities and whether provision should be made. The judgements are based on the degree of certainty and an assessment of the likely impact. Provisions resulting from these judgements are disclosed in Note 19.
- The Council does not expect the tax gathering mechanisms for Council Tax and Business Rates to fundamentally alter the Council's financial stability. The risk within the rates retention scheme is assumed to be the safety net which has been set by the government at 5% of the Council spending baseline which equates to £88k.
- Residual values of assets, the valuer attributes between 25% 40% of the value to land (excluding development land). With Social Housing, the value of the asset is heavily discounted to reflect EUV - SH, our judgement is that the use would not affect the land value and so this should be at the upper end of the valuation range at 40%.

Going Concern

In applying the accounting policies set out in Note 1, the Council has had to make certain judgements about complex transactions or those involving uncertainty about future events.

The provisions in the CIPFA/LASAAC Code of Practice of Local Authority Accounting 2021/22 and the Financial Reporting Council's Practice Note 10 in respect of going concern reporting requirements reflect the economic and statutory environment in which local authorities operate. These provisions confirm that, as authorities cannot be created or dissolved without statutory prescription, they must prepare their financial statements on a going concern basis of accounting. Local authorities carry out functions essential to the local community and are themselves revenue-raising bodies (with limits on their revenue-raising powers arising only at the discretion of central government).

If an authority were in financial difficulty, the prospects are thus that alternative arrangements might be made by central government either for the continuation of the services it provides or for assistance with the recovery of a deficit over more than one financial year and indeed, correspondence from DLUHC during Covid-19 is supportive of this approach. As a result of this, it would not therefore be appropriate for local authority financial statements to be provided on anything other than a going concern basis. Accounts drawn up under the Code therefore assume that a local authority's services will continue to operate for the foreseeable future.

The Council has seen the impact of the Covid-19 pandemic on its finances during 2021/22, with revenue from sales, fees and charges and local taxation having decreased. However it has received substantial emergency funding support from Government in the form of new burden grants, tax income guarantee and sales, fees and charges compensation schemes plus a range of specific grants to support key areas of the resident and business community. Despite the challenges, with the funding to help offset the new pressures, the council reported a £183k (2% against budget) underspend for the financial period ending 31st March 2022.

An assessment has been made of the likely impact of Covid-19 on its financial position and performance during 2021/22, 2022/23 and beyond. This has included modelling scenarios that consider the impact on the following:

- > Reductions in income
- > Increased expenditure
- > Cash Flow and liquidity
- General fund balances and reserves

In February 2022 the Council approved a balanced budget for 2022/23. This includes a Covid 19 contingency budget of £447,000 set aside to meet continuing pressures from the pandemic and included known impacts. Whilst uncertainty on income remains, the Council remains confident in its ability to maintain sufficient cash for its services throughout the medium term, helped by the

cashflow from Government grants. This is based on our review of the cashflow forecast which covers a period up to November 2024. The Council also has sufficient headroom on it borrowing limit to be able to borrow short term for revenue purposes if needed.

The Council has also considered known and expected government funding and determined that it has sufficient liquidity from its ability to access short term investments and sufficient general fund balances and reserves to continue to deliver services.

As at 31 March 2022 the Council has the following reserves to call on in delivering its services.

\triangleright	General Fund Working Balance	£1.051m
\triangleright	HRA Working Balance	£0.545m
\triangleright	General Fund Earmarked Reserves	£4.447m
\triangleright	HRA Earmarked Reserves	£0.559m
\triangleright	Capital Grants	£2.463m
\triangleright	Capital Receipts	£3.335m

In the event of a serious financial situation it will be prepared to 'un-earmark' certain reserves to meet its commitments.

Furthermore, the Council has a modest capital programme and could postpone non-essential capital projects that would further protect the levels of cash and usable reserves if the position further deteriorated. The programme focuses on projects that produce a positive financial revenue return as well as those where there are health and safety requirements or were already in progress and could not be postponed without incurring significant costs.

The Authority has been closely monitoring its cash flow and investments to ensure it has sufficient liquidity to meet its commitments. The Council had investments of £18m and cash and cash equivalents of £4m at the end of March 2022 and has prepared a cash flow forecast to the end of November 2024 which is more than 12 months from the date the accounts are approved. The Council remains confident in its ability to maintain sufficient cash for its services throughout this period and is furthermore able to borrow short term for cash management if ever needed.

As a result, the Council is satisfied that there are no identified risks regarding liquidity of cash flow, and it can prepare its accounts on a going concern basis.

NOTE 4: ASSUMPTIONS MADE ABOUT THE FUTURE AND OTHER MAJOR SOURCES OF ESTIMATION

The Statement of Accounts contains estimated figures that are based on assumptions made by the Council about the future or that are otherwise uncertain. Estimates are made taking into account historical experience, current trends and other relevant factors. However, because balances cannot be determined with certainty actual results could be materially different from assumptions and estimates contained within these accounts. As these items are re-assessed each year, they are subject to annual review and are updated within each year's accounts for the latest information.

The items in the Council's Balance Sheet at 31st March 2022 for which there is a risk of material adjustment in the forthcoming financial year are as follows:

Item	Uncertainties	Effect if actual results differ from assumptions
Property, Plant and Equipment	Building Assets are depreciated over useful lives that are dependent on assumptions about the level of repairs and maintenance that will be incurred in relation to individual building assets. The current economic climate makes it uncertain that the Council will be able to sustain its current spending on repairs and maintenance, bringing into doubt the useful lives assigned to building assets.	If the useful life of assets is reduced, depreciation increases and the carrying amount of the assets falls. If the useful life of assets fell by one year there would be an increase in the depreciation charged in the C.I.E.S. For example the additional cost for Land and Buildings (excluding council dwellings) would be £23.5k. There would also be a corresponding decrease in the carrying amount of the assets. Depreciation is excluded when the movement in the general fund is determined. It does not impact on the setting of council tax.
Pensions Liability	Estimation of the net liability to pay pensions depends on a number of complex judgements relating to the discount rate used, the rate at which salaries are projected to increase, changes in retirement ages, mortality rates and expected returns on pension fund assets. A firm of consulting actuaries is engaged to provide the Council with expert advice about the assumptions to be applied. In 2021/22 the assumptions include an estimation of the impact of the McCloud judgement.	The effects on the net pensions liability of changes in individual assumptions can be measured. However, the assumptions interact in complex ways. During 2021/22, the Council's actuaries advised that the net pension liability has decreased by a net £5.2m, of this a £1.8m increase is as a result of estimates being corrected as a result of experience and a decrease of £7.0m attributable to updating of the assumptions. Refer to note 38 for further details.
Impairment Loss Allowance	At 31st March 2022 the Council had a net balance of debtors due (excluding government departments) of £7.18m. A review of significant balances suggested that an impairment of doubtful debt of £1.76m was appropriate.	Arrears collection rates are reviewed each year and if collection rates were to deteriorate or improve this would require an appropriate adjustment. An increase in the net balance of debtors (excluding government departments) by 10% would increase the impairment for bad debts by £18k

Item	Uncertainties	Effect if actual results differ from assumptions
Business Rate Appeals Provision	At March 2022 the total provision for the impact of appeals on business rate income is £0.517m, the Council share of this is £0.207m. The provision is based on the appeals lodged with the Valuation Office which is then reviewed to establish the likely impact of the appeals on the business rate income.	The appeals provision is reviewed each year and adjusted for the likely impact of any increase or decrease in the level of appeals. If the success rate was to increase by 1% the impact on the provision would be an increase of £50k. The Council share of this would be £20k.
Fair Value Investments	When the fair values of nonfinancial assets and financial assets/liabilities cannot be measured based on quoted prices in active markets (i.e. Level 1 inputs), their fair value is measured using valuation techniques (e.g. discounted cash flow (DCF) model). Where possible these valuation techniques are based on observable data, but where this is not possible judgement is required in establishing fair values. These judgements typically include considerations such as uncertainty and risk for financial assets and rent growth for non-financial assets. Where Level 1 inputs are not available the Council employs relevant experts to identify the most appropriate valuation	Significant changes in any of the relevant factors or assumptions would result in a significantly lower or higher fair value measurement for the asset.

NOTE 5: EVENTS AFTER THE BALANCE SHEET DATE

Events after the Balance Sheet date are those events, both favourable and unfavourable, that occur between the end of the reporting period, 31st March 2022 and the date when the Statement of Accounts is authorised for issue.

There was a triennial review of the Pension Fund which impacted on the valuation of the assets and liabilities of the fund as at 31/3/2022 and have been reflected within these accounts.

There were no other events after the post balance date for 2021/22.

NOTE 6: EXPENDITURE AND FUNDING ANALYSIS

The Expenditure and Funding Analysis is a note that shows how annual expenditure is used and funded from resources (government grants, rents, Council Tax, and Business Rates) by local authorities in comparison with those resources consumed or earned by authorities in accordance with generally accepted accounting practices. It also shows how this expenditure is allocated for decision-making purposes between the Council's portfolios. Income and expenditure accounted for under generally accepted accounting practices is presented more fully in the Comprehensive Income and Expenditure Statement.

^{*} For a split of this balance between the General Fund and HRA – see the Movement in Reserves Statement.

	2021/22	2021/22	2021/22	2020/21	2020/21	2020/21
	Net Expenditure Chargeable to the General Fund Balance	Adjustments between Funding and Accounting Basis (Note 7)	Net Expenditure in the Comprehensive Income and Expenditure Statement	Net Expenditure Chargeable to the General Fund Balance	Adjustments between Funding and Accounting Basis	Net Expenditure in the Comprehensive Income and Expenditure Statement
	£000	£000	£000	£000	£000	£000
The Leader	630	91	721	508	58	566
Environment	2,551	1,193	3,744	2,870	1,061	3,931
Health & Wellbeing	1,454	192	1,646	708	106	814
Customer Services	844	1,124	1,968	(8,335)	9,693	1,358
Regeneration	1,714	1,363	3,077	1,809	(367)	1,442
Resources	1,907	1,128	3,035	1,939	833	2,772
HRA	(2,855)	2,919	64	(2,068)	(757)	(2,825)
Net Cost of Services	6,245	8,010	14,255	(2,569)	10,627	8,058
Other income and expenditure	(4,392)	(11,626)	(16,018)	(2,051)	(5,905)	(7,956)
(Surplus) or deficit on provision of services	1,853	(3,616)	(1,763)	(4,620)	4,722	102
Opening General Fund & HRA Reserve Balance at 31st March	(9,762)			(5,142)		
Deficit/(surplus) in Year	1,853			(4,620)		
Closing General Fund & HRA Reserve Balance at 31st March *	(7,909)			(9,762)		

2021/22				
Adjustments from General Fund to arrive at the Comprehensive Income and Expenditure Statement amounts	Adjustments for Capital Purposes	Net change for the Pensions Adjustments	Collection Fund Adjustment	Total Adjustments
	£000	£000	£000	£000
The Leader	38	53		91
Environment	790	403		1,193
Health & Wellbeing	(73)	265		192
Customer Services	782	342		1,124
Regeneration	913	450		1,363
Resources	858	270		1,128
Housing Revenue Account	3,177	(258)		2,919
Net Cost of Services	6,485	1,525	-	8,010
Other income and expenditure from the Funding Analysis	(9,000)	302	(2,928)	(11,626)
Difference between General Fund surplus or deficit and the Comprehensive Income and Expenditure Statement Surplus or Deficit (Note 7)	(2,515)	1,827	(2,928)	(3,616)

2020/21				
Adjustments from General Fund to arrive at	Adjustments	Net change for the	Collection	
the Comprehensive Income and Expenditure Statement amounts	for Capital	Pensions Adjustments	Fund Adjustment	Total Adjustments
Experiordure Statement amounts	Purposes £000	£000	£000	£000
The Leader	37	21		58
Environment	869		_	1,061
Health & Wellbeing	19	87	_	106
Customer Services	9,590	103	-	9,693
Regeneration	(517)	150	-	(367)
Resources	748	85	-	833
Housing Revenue Account	(1)	(756)	-	(757)
Net Cost of Services	10,745	(118)	-	10,627
Other income and expenditure from the Funding Analysis	(10,116)	327	3,884	(5,905)
Difference between General Fund surplus or deficit and the Comprehensive Income and Expenditure Statement Surplus or Deficit (Note 7)	629	209	3,884	4,722

Income and Expenditure analysed by nature	2021/22	2020/21
	£'000	£'000
Employee Expenses*	6,019	4,460
Depreciation, amortisation, impairment	4,737	7,439
Precepts	435	415
Payments to the Government Housing Capital Receipts Pool	358	319
(Gain)/loss on disposal of non current assets	441	1,702
Other service expenditure	44,259	50,815
Total Expenditure	56,249	65,150
Grants and contributions	(8,406)	(21,054)
Fees, charges and other service income	(37,112)	(35,015)
Income from council tax and business rates	(8,165)	(4,304)
Interest and Investment Income	(4,329)	(4,675)
Total Income	(58,012)	(65,048)
Deficit or surplus on Provision of Services	(1,763)	102

^{*}The other service expenditure figure includes the Council's share of the Joint Service costs including the employee expenses.

NOTE 7: ADJUSTMENTS BETWEEN ACCOUNTING BASIS AND FUNDING BASIS UNDER REGULATIONS

This note details the adjustments that are made to the total comprehensive income and expenditure recognised by the Council in the year in accordance with proper accounting practice to the resources that are specified by statutory provisions as being available to the Council to meet future capital and revenue expenditure.

2021/22 USABLE RESERVES	General Fund Balance	Housing Revenue Account	Capital Receipts Reserves	HRA Major Repairs Reserve	Capital Grants Unapplied	Movement in Unusable Reserve
	£000	£000	£000	£000	£000	£000
Adjustments primarily involving the Capital Adjustment Account						
Reversal of items debited or credited to the Comprehensive Income & Expenditure Statement						
Charges for depreciation and impairment of non current assets (Note 12 and 23)	(1,377)	(3,093)	-	-	-	4,470
Revaluation losses on Property Plant and Equipment (Note 23)	(628)	(3,175)	-	-	-	3,803
Movements in the market value of investment Properties (Note 14)	3,640	-	-	-	-	(3,640)
Amortisation of intangible assets (Note 15)	(88)	(16)	-	-	-	104
Capital grants and contributions applied (Note 23)	500	1,704	-	-	-	(2,204)
Revenue Expenditure funded from capital under statute (Note 23)	(1,278)	-	-	-	-	1,278
Amount of non current assets written off on disposal or sale as part of the gain/loss on disposal to the Comprehensive Income and Expenditure Statement (Note 23) Insertion of items not debited or credited to the Comprehensive Income & Expenditure Statement	(458)	(2,569)	-	-	-	3,027
Statutory and voluntary provision for the financing of capital investment (Note 23)	2,314	-	-	-	-	(2,314)
Capital expenditure charged against the General Fund and HRA balances	70		-	-	-	(70)
Repayment of Grant	27		(27)			-
Adjustment primarily involving the Capital Grants Unapplied Account:						
Capital grants and contributions unapplied credited to the Comprehensive Income and Expenditure Statement	829	297	-	-	(1,126)	

						-
Repayment of Capital Grant	-	-	-	-	-	-
Application of grants to capital financing transferred to the Capital Adjustment Account (Note 23) Adjustment primarily involving the Capital Receipts Reserve Account:	-	-	-	-	2,680	(2,680)
Transfer of cash sale proceeds credited as part of the gain/loss on disposal to the Comprehensive	372	2,214	(2,586)	-	-	-
Income and Expenditure Statement Use of the Capital Receipts Reserve to finance new capital expenditure (Note 35)	-	-	1,243	-	-	(1,243)
Contribution from Capital Receipts Reserve to finance the payments to the Government capital receipts pool (Note 9) Write down of Housing Repairs Grant	(358)	-	358	-	-	-
Transfer from Deferred Capital Receipts Reserve upon receipt of cash Adjustments involving the Major	-	-	(1)	-	-	1
Repairs Reserve Transfer of depreciation to the Major Repairs Reserve (HRA Note 5)	-	3,109	-	(3,109)	-	-
Use of the Major Repairs Reserve to finance new capital expenditure (HRA note 5) Adjustments involving the	-	-	-	2,511	-	(2,511)
Financial Instruments Adjustment Account						
Amount by which finance costs charged to the Comprehensive Income and Expenditure Statement are different from finance costs	4	-	-	-	-	(4)
chargeable in year in accordance with statutory requirements Amount by which Financial Instruments held under Fair Value through Profit and Loss are subject to DLUHC override (Note 17)	475	-	-	-	-	(475)
Adjustments involving the Pensions Reserve						
Reversal of items relating to retirement benefits debited or credited to the Comprehensive Income and Expenditure Statement (Note 38)	(4,830)	34	-	-	-	4,796
Employers Pension Contributions and direct payments to pensioners payable in the year (Note 38)	2,969	-	_	-	-	(2,969)

Adjustments involving the Collection Fund Adjustment Account: Amount by which council tax and NDR income credited to the CI&ES is different from council tax and NDR income calculated for the year in accordance with statutory requirements	2,928	-	-	-	-	(2,928)
TOTAL ADJUSTMENTS 2021/22	5,111	(1,495)	(1,013)	(598)	1,554	(3,559)

2020/21 USABLE RESERVES COMPARATIVE FIGURES	General Fund Balance	Housing Revenue Account	Capital Receipts Reserves	Major Repairs Reserve	Capital Grants Unapplied	Movement in Unusable Reserve
	£000	£000	£000	£000	£000	£000
Adjustments primarily involving the Capital Adjustment Account: Reversal of items debited or credited to the Comprehensive Income and Expenditure						
Statement Charges for depreciation and impairment of non current assets (Note 12 and 23)	(1,425)	(4,062)	-	-	-	5,487
Revaluation losses on property plant and equipment	839	2	-	-	-	(841)
Movements in the market value of investment properties	(2,696)	-	-	-	-	2,696
Amortisation of intangible assets Capital grants and contributions applied	(80) 9,430	(17) 653	-	-	- -	97 (10,083)
Movement in the Donated Assets Account Reversal of items debited or credited to the Comprehensive	-	-	-	-	-	-
Income and Expenditure Statement Revenue Expenditure funded from capital under statute Amount of non current assets written	(10,112)	-	-	-	-	10,112
off on disposal or sale as part of the gain/loss on disposal to the Comprehensive Income and Expenditure Statement	(180)	(1,991)	-	-	-	2,171
Insertion of items not debited or credited to the Comprehensive Income and Expenditure Statement						
Statutory and voluntary provision for the financing of capital investment (Note 23)	2,222	-	-	-	-	(2,222)
Capital expenditure charged against the General Fund & HRA	33	-		-	-	(33)

829	1,713	-	-	(2,542)	-
-	-	-	-	-	(638) -
21	447	(468)	-	-	-
-	-	1,282	-	-	(1,282)
(319)	-	319	-	-	-
1		(1)			-
-	-	-	-	-	-
-	4,079	-	(4,079)	-	- (1,961)
			1,001		(1,001)
3	-	-	-	-	(3)
(19)	-	-	-	-	19
(3,703)	426	-	-	-	3,277
3,068	-	-	-	-	(3,068)
	21 (319) 1 -	21 447 21 447 (319) - (3,703) 426	21 447 (468) - 1,282 (319) 1 (1) - 4,079 - (19) (3,703) 426 - (3,703)	21 447 (468) - 1,282 - (319) - 319 - 1 (1) - - 4,079 - (4,079) - 1,961 (19) (3,703) 426	21 447 (468) (319) - 319 4,079 - (4,079) 1,961 (19)

Adjustments involving the Collection Fund Adjustment						
Account: Amount by which council tax income credited to the Comprehensive Income and Expenditure Statement is different from council tax income calculated for the year in accordance with statutory requirements.	(3,884)	-	-	-	-	3,884
TOTAL ADJUSTMENTS 2020/21	(5,972)	1,250	1,132	(2,118)	(1,904)	7,612

NOTE 8: MOVEMENTS IN EARMARKED RESERVES

This note sets out the amounts set aside from the General Fund and Housing Revenue Account balances in earmarked reserves to provide financing for future expenditure plans and the amounts posted back from earmarked reserves to meet General Fund and HRA expenditure in 2021/22.

The Council holds a number of specific reserves. Movements during the year were as follows:

Movement in Earmarked Reserves	Balance at 01/04/20	Transfers Out 2020/21	Transfers In 2020/21	Balance at 31/03/21	Transfers Out 2021/22	Transfers In 2021/22	Balance at 31/03/22
	£'000	£'000	£'000	£'000	£'000	£'000	£'000
Earmarked Revenue Reserves							
Capacity Issues Fund	337	(63)	399	673	(92)	250	831
Insurance Fund	153	(37)	31	147	(25)	31	153
Special & Other Emergency *	60	-	-	60	(60)	-	-
Property Investment Risk Reserve	100	-	200	300		76	376
Election Reserve *	8	-	-	8	(8)	-	-
Grants & Contributions * these reserves have been consolidated into the Capacity	623	(223)	943	1,343	(394)	254	1,203
Issues Fund							
Sub Total	1,281	(323)	1,573	2,531	(579)	611	2,563
Reserves to manage Collection Fund timing difference:							
Business Rates Smoothing	31	-	3,738	3,769	(2,003)	-	1,766
Local Tax Income Guarantee	-	-	297	297	(179)	-	118
Total General Fund	1,312	(323)	5,608	6,597	(2,761)	611	4,447
Housing Revenue Account							
New Development & Acquisition Reserve	1,640	-	-	1,640	(1,288)	-	352
Discretionary Assistance Fund	116	-	-	116	-	-	116
Business Improvement Reserve	109	-	-	109	(18)	-	91
Total Housing Revenue Account	1,865	-	-	1,865	(1,306)	-	559
Total Earmarked Reserves	3,177	(323)	5,608	8,462	(4,067)	611	5,006

Reserves and their purpose:

Capacity Issues Fund

To cushion the impact of economic changes and fund one-off initiatives for the community.

Insurance Fund

To fund uninsured losses.

Special & Other Emergency Expenditure Reserve

This will fund expenditure such as seaweed removal, uninsured losses (eg storm damage) and any other strategic or unforeseen one-off expenditure which may arise. The remaining balance has been transferred into the Capacity Issues Reserve in 2021/22.

Property Investment Risk Reserve

To enable the council to manage the income stream from the strategic properties, for example through restructuring of leases or during void periods and to facilitate the future maintenance of the properties.

Election Reserve

To replace and update election equipment that previously had been funded by government. The remaining balance has been transferred into the Capacity Issues Reserve in 2021/22.

Grants & Contributions

The reserve is used where the grant or contribution has been recognised as income in the Comprehensive Income and Expenditure Statement, but the expenditure to be financed from that grant or contribution has not been incurred at the Balance

Business Rates Smoothing Reserve

This reserve is intended to smooth the impact of changes to reliefs in year. The Council received additional section 31 grants to compensate for losses in business rates income due to the extended reliefs given to retail, hospitality and leisure businesses to support them through the pandemic. The legislation that governs Collection Fund accounting means the related deficit incurred as a result of the in year loss in business rate income will not be charged to the General Fund until 2022/23. The Business Rates Smoothing Reserve will fund the losses when they are incurred and are not available for other purposes.

Local Tax Income Guarantee

The Council received grant funding towards the impact of council tax and business rates losses from the pandemic. However, due to the regulations governing the Collection Fund, the losses are due to be funded by the General Fund over three years (2021/22- 2023/24). This reserve will be used to offset losses over that period.

New Development & Acquisition Reserve

Earmarked reserve specifically for new development and refurbishment of council housing

Business Improvement Reserve

To fund new digital technologies and business transformation to generate efficiencies in the Adur Homes service.

Discretionary Assistance Fund

Earmarked reserve to provide financial assistance to tenants who may require support not otherwise available.

NOTE 9: OTHER OPERATING EXPENDITURE

Other Operating Expenditure	2021/22	2020/21
	£'000	£'000
Parish Council Precepts	435	415
Payments to the Government Housing Capital Receipts Pool	358	319
(Gains)/losses on the disposal of non-current assets	441	1,702
TOTAL	1,234	2,436

NOTE 10: FINANCING AND INVESTMENT INCOME AND EXPENDITURE

Financing and Investment Income and Expenditure	2021/22	2020/21
	£'000	£'000
Interest payable & similar charges (Note 17) Pensions interest cost & expected return on pensions assets (Note 38)	4,613 303	4,656 327
Interest receivable & similar income Income and expenditure in relation to investment properties (Note 14)	(154) (3,947)	(186) (4,104)
Changes in fair value of investment properties (Note 14) Changes in fair value of investments (Note 17)	(3,640) (475)	2,696 19
Other investment income (Trading Operations Note 27) TOTAL	(195) (3,495)	(150) 3,258

NOTE 11: TAXATION AND NON-SPECIFIC GRANT INCOME

Taxation and Non-Specific Grant Income	2021/22	2020/21
	£'000	£'000
Council Tax Income (including Parish Council Precepts)	(7,106)	(6,816)
Non Domestic Rates income and expenditure	(1,059)	2,512
Non-ringfenced Government Grants (Note 33)	(2,986)	(6,513)
Capital Grants and Contributions (Note 33)	(2,606)	(2,833)
TOTAL	(13,757)	(13,650)

^{*} During the Pandemic the Government provided significant additional business rate reliefs which reduced the income from business rates in both 2020/21 and 2021/22. The reliefs granted in 2020/21 were significantly higher than those granted in 2021/22. The Council was fully compensated for the loss in income via Government Grants.

NOTE 12: PROPERTY, PLANT AND EQUIPMENT

OPERATIONAL ASSETS

		Other	Vehicles,				Assets	
		Land	Furniture	Infra-	Comm-		Under	
	Council	and	and	structure	unity	Surplus	Const-	
Movements in 2021/22	Dwellings	Buildings	Equipment	Assets	Assets	Assets	ruction	TOTAL
	£'000	£'000	£'000	£'000	£'000	£'000	£'000	£'000
Cost or Valuation								
1st April 2021	198,286	43,387	6,030	6,804	1,788	5,626		
Additions	2,705	22	273	998	-	-	5,507	9,505
Revaluation increases/ (decreases) recognised in the Revaluation Reserve	18,888	106	18	9	-	1,047		20,068
Revaluation increases/ (decreases) recognised in the Surplus/Deficit on the Provision of Services	(3,200)	88	-	-	-	5	(768)	(3,875)
Derecognition	(1,411)	(113)	(430)	(37)	-	-	(30)	(2,021)
Assets reclassified (to)/from Held for Sale Reclassifications to Intangible	(1,385)	-	-	-	-	(6,632)		(8,017)
Assets								
Reclassifications between PPE asset classes and REFCUS	3,224	287		10			(3,499)	22
As at 31st March 2022	217,107	43,777	5,891	7,784	1,788	46	9,210	285,603
Accumulated Depreciation and								
Impairment 1st April 2021	-	(167)	(3,451)	(2,676)	-	(1)	-	(6,295) -
Depreciation charge	(2,991)	(746)	(487)	(245)	_	(1)		(4,470)
Depreciation written out to the Revaluation Reserve	2,881	762	-	-	-	-	-	3,643
Deprecation written out to the Surplus/Deficit on the Provision of Services	19	87	-	-	-	2	-	108
Derecognition	60	5	395	31	-	-	-	491
Reclassifications between PPE asset classes and Assets Held for Sale	31	-	-	-	-	-	(23)	8
As at 31st March 2022	-	(59)	(3,543)	(2,890)	-	-	(23)	(6,515)
Net Book Value at 31st March 2022	217,107	43,718	2,348	4,894	1,788	46	9,187	279,088
Net Book Value at 31st March 2021	198,286	43,220	2,579	4,128	1,788	5,625	8,000	263,626

OPERATIONAL ASSETS

Share of above assets used in the provision of the joint services

Movements in 2021/22	Vehicles, Furniture and Equipment	Assets Under Construction	TOTAL
	£'000	£'000	£'000
Cost			
1st April 2021	5,117	-	5,117 -
Additions Reclassifications	155		155
Derecognition - Other	(357)		(357)
at 31st March 2022	4,915	-	4,915
Accumulated Depreciation and Impairment 1st April 2021	(2,778)	-	(2,778)
Depreciation charge Derecognition - Other	(425) 322		(425) 322
at 31st March 2022	(2,881)	-	(2,881)
Net Book Value at 31st March 2022	2,034	-	2,034
Net Book Value at 31st March 2021	2,339	-	2,339

The Authority has agreed to sell the Shoreham Cemetery Lodge and the asset has been reclassified as held for sale. The sale is anticipated in 2022/23.

Comparative Movements 2020/21

Movements in 2020/21	Council Dwellings	Other Land and Buildings	Vehicles, Furniture and Equipment	Infra- structure Assets	Comm- unity Assets	Surplus Assets	Assets Under Const- ruction	TOTAL
	£'000	£'000	£'000	£'000	£'000	£'000	£'000	£'000
Cost or Valuation At 1st April 2020	190,561	38,103	6,084	6,753	1,788	1,297	4,946	249,532
Prior Year Adjustment	-	-	-	-	-	-	-	-
Additions	1,960	493	486	213	-	-	4,359	7,511
Revaluation increases/ (decreases) recognised in the Revaluation Reserve	7,161	4,648	-	6	-	3,682	-	15,497
Revaluation increases/ (decreases) recognised in the Surplus/Deficit on the Provision of Services	(24)	(63)	-	-	-	915	-	828
Derecognition	(1,057)	(147)	(540)	(169)	-	-	(713)	(2,626)
Assets reclassified (to)/from Held for Sale	(315)	-	-	-	-	(280)	-	(595)
Reclassifications to Intangible Assets	-	-	-	-	-	-	-	-
Reclassifications between PPE asset classes and Heritage Assets	-	353	-	1	-	12	(592)	(226)
As at 31st March 2021	198,286	43,387	6,030	6,804	1,788	5,626	8,000	269,921
Accumulated Depreciation and								-
Impairment		(447)	(0.404)	(0.570)		(4)	(40)	(0.400)
At 1st April 2020	-	(417)	(3,431)	(2,578)	-	(1)	(42)	(6,469)
Prior Year Adjustment	- (0.05.1)	- (- (-)	(2)	(222)	-	-	-	(1)
Depreciation charge	(3,954)	(747)	(547)	(238)	-	(1)	-	(5,487)
Depreciation written out to the Revaluation Reserve	3,891	984	-	-	-	-	-	4,875
Deprecation written out to the Surplus/Deficit on the Provision of Services	9	5	-	-	-	1	-	15
Derecognition	47	8	529	139	_	_	42	765
Reclassifications between PPE asset classes	7	-	-	-	-	-	-	7 7
As at 31st March 2021	-	(167)	(3,451)	(2,676)	-	(1)	-	(6,295)
Net Book Value	400.000	40.000	0.770	4.400	4 =00	5 20-	0.000	000 000
As at 31st March 2021	198,286	43,220	2,579	4,128	1,788		·	·
As at 31st March 2020	190,561	37,686	2,653	4,175	1,788	1,296	4,904	243,063

Comparative Movements 2020/21

Share of above assets used in the provision of the joint services

Movements in 2020/21	Vehicles, Furniture and Equipment	Assets Under Construction	TOTAL
	£'000	£'000	£'000
Cost			
At 1st April 2020	5,165	98	5,263
Transfer out of Joint Account	-	-	-
Additions	478	-	478
Reclassifications	-	(98)	(98)
Derecognition - Other	(526)	-	(526)
As at 31st March 2021	5,117	-	5,117
Accumulated Depreciation and Impairment			
At 1st April 2020	(2,824)	-	(2,824)
Transfer out of Joint Account	-	-	-
Depreciation charge	(467)	-	(467)
Derecognition - Other	513	-	513
As at 31st March 2021	(2,778)	-	(2,778)
Net Book Value at 31st March 2021	2,339	-	2,339
Net Book Value at 31st March 2020	2,341	98	2,439

Depreciation

The following useful lives and depreciation rates have been used in the calculation of depreciation:

Council Dwellings: 15 – 60 years

Other Land and Buildings: 1 – 60 years

Vehicles, Plant, Furniture and Equipment: 1 – 25 years

• Infrastructure: 5 - 25 years

Capital Commitments

At 31st March 2022 the Council had entered into 4 significant contracts for the acquisition, development and enhancement of assets which will continue in future years estimated to cost £11.261m. The significant commitments at 31st March 2021 were £14,569m. The significant commitments at 31st March 2022 are:

Albion Street Development of 49 units: £9.98m.

• Albion Street Refurbishment of 2 semi-detached properties in 6 units: £795,489

Sompting Recreation Ground Play Area Refurbishment: £87,000

• Shoreham Centre - Installation of Air Source Heat Pump: £398,506

Revaluations

The Council carries out a rolling programme that ensures all Property, Plant and Equipment required to be measured at current value is revalued at least every 5 years. Valuations were carried out by external valuers, Wilks, Head and Eve, GSE Harbord MA MRICS IRRV (Hons). Valuations were carried out in accordance with International Financial Reporting Standards (IFRS). The valuations were made in accordance with the RICS Valuation Standards 6th Edition as published by the Royal Institution of Chartered Surveyors. The Council uses depreciated historical cost as a valuation basis for infrastructure assets, community assets, and for vehicles, plant and equipment. Assets under construction are valued at cost.

The significant assumptions applied in estimating the current values are:

 Operational Assets - Properties valued will continue to be in the occupation of the Council for the foreseeable future having regard to the prospect and viability of the continuance of that occupation.

	Council Dwellings	Other Land and Buildings	Vehicles, Furniture and Equipment	Infra- structure Assets	Community Assets	Surplus Assets	Assets Under Const- ruction	TOTAL
	£'000	£'000	£'000	£'000	£'000	£'000	£'000	£'000
Carried at historical cost	-	-	2,348	4,894	1,788	-	9,187	18,217
Valued at current value as at:								
31st March 2022	217,107	9,643						226,750
31st March 2021		17,762				46		17,808
31st March 2020		6,324						6,324
31st March 2018		8,773						8,773
31st March 2017		1,216						1,216
Total Cost or Valuation	217,107	43,718	2,348	4,894	1,788	46	9,187	279,088

NON-OPERATIONAL PROPERTY, PLANT AND EQUIPMENT (SURPLUS ASSETS)

Details of the authority's surplus assets and information about the fair value hierarchy as at 31st March 2022:

	Quoted prices in	Other	Significant	
	active markets	significant	unobservable	
Recurring fair value	for identical	observable	inputs	Fair value as at
measurements using:	assets (Level 1)	inputs (Level 2)	(Level 3)	31st March 2022
	£'000	£'000	£'000	£'000
Offices		46		46
TOTAL	_	46	_	46

Details of the authority's surplus assets fair value hierarchy as at 31st March 2021 are shown below:

Recurring fair value measurements using:	Quoted prices in active markets for identical assets (Level 1)	Other significant observable inputs (Level 2)	Significant unobservable inputs (Level 3)	Fair value as at 31st March 2021
	£'000	£'000	£'000	£'000
Land Offices	- -	5,585 40	- -	5,585 40
TOTAL	-	5,625	-	5,625

Transfers between Levels of the Fair Value Hierarchy

There were no transfers between Levels 1 and 2 during the year.

Valuation Techniques used to Determine Level 2 and 3 Fair Values for Surplus Assets

Significant Observable Inputs – Level 2

The fair value for surplus assets has been based on the market approach using current market conditions and recent sales prices and other relevant information for similar assets in the local authority area. Market conditions for these asset types are such that the level of observable inputs is significant leading to the properties being categorised at Level 2 in the fair value hierarchy.

Significant Unobservable Inputs - Level 3

There are no land or property assets within the Authority's surplus asset portfolio which are classed at Level 3 in the fair value hierarchy.

Highest and Best Use of Surplus Assets

In estimating the fair value of the Authority's surplus assets, the highest and best use of the properties is their current use.

Valuation Techniques

There has been no change in the valuation techniques used during the year for surplus assets.

Valuation Process for Surplus Assets

The Authority carries out a rolling valuation programme which ensures all surplus assets are revalued at least every 5 years and are reviewed for significant increases/decreases at the reporting date. Valuations are either carried out by external valuers, Wilks, Head and Eve, or by the Authority's Estates Office. The valuations were made in accordance with the methodologies and bases for estimation set out in the professional standards of the Royal Institution of Chartered Surveyors. The external valuers work closely with the Authority's Estates Office and finance officers reporting directly to the chief financial officer on a regular basis regarding all valuation matters.

NOTE 13: HERITAGE ASSETS

A tangible heritage asset is defined as a tangible asset with historical, artistic, scientific, technological, geophysical or environmental qualities that is held and maintained principally for its contribution to knowledge and culture.

	Civic	Fine Art/		
Movements in 2021/22	Regalia	Furniture	Monuments	Total
	£'000	£'000	£'000	£'000
Cost or Valuation				
1st April 2021	12	29	325	366
Revaluations	1	1	-	2
As at 31st March 2022	13	30	325	368
As at 31st March 2021	12	29	325	366

COMPARATIVE MOVEMENTS 2020/21

Movements in 2020/21	Civic Regalia	Fine Art/ Furniture	Monuments	Total
	£'000	£'000	£'000	£'000
Cost or Valuation 1st April 2020	12	29	325	366
As at 31st March 2021	12	29	325	366

Civic Regalia

The Council's Civic Regalia is reported in the Balance Sheet at insurance valuation. The insurance valuation is reviewed annually.

Fine Art/Furniture

This collection consists of various 19th Century paintings which have been donated to the Council and 2 carved oak chairs. These assets are stored or displayed in the Council's administration buildings and are reported in the Balance Sheet at insurance valuation, which is updated annually.

Monuments

The war memorial at The Green, Southwick is reported in the Balance Sheet at historical cost as it is not practical to provide a valuation.

In 2021/22 the Council constructed a fitting and lasting memorial to the eleven men who lost their lives as a result of the tragic incident at Shoreham Air Show in August 2015. The memorial is reported in the Balance Sheet at historical cost as it is not practical to provide a valuation.

NOTE 14: INVESTMENT PROPERTIES

The following items of income and expenditure have been accounted for in the Financing and Investment Income and Expenditure line in the Comprehensive Income and Expenditure Statement.

There are no restrictions on the Council's ability to realise the value inherent in its investment property or on the Council's right to the remittance of income and the proceeds of disposal. The Council has no contractual obligations to purchase, construct or develop investment properties or repairs, maintenance or enhancement.

	2021/22	2020/21
	£'000	£'000
Rental income	(4,175)	(4,339)
Direct operating expenses	228	235
Net (gain)/loss	(3,947)	(4,104)

The following table summarises the movement in the fair value of investment properties over the year.

	2021/22	2020/21
	£'000	£'000
Balance at start of the year	75,891	78,587
Additions:		
Acquisitions	-	-
Net gains/losses from fair value adjustments:		
General Fund	3,640	(2,696)
Balance at end of the year	79,531	75,891

Fair Value Measurement of Investment Property

Details of the Authority's investment properties and information about the fair value hierarchy as at 31st March 2022 and 31st March 2021 are as follows:

Recurring fair value measurements using:	Quoted prices in active markets for identical assets (Level 1)	Other significant observable inputs (Level 2)	Significant unobservable inputs (Level 3)	Fair value as at 31st March 2022
	£'000	£'000	£'000	£'000
Land	-	486	-	486
Office	-	40,775	-	40,775
Retail	-	15,194	-	15,194
Leisure	-	23,076	-	23,076
TOTAL	-	79,531	-	79,531

Recurring fair value measurements using:	Quoted prices in active markets for identical assets (Level 1)	Other significant observable inputs (Level 2)	Significant unobservable inputs (Level 3)	Fair value as at 31st March 2021
	£'000	£'000	£'000	£'000
Land	-	548	-	548
Office	-	40,847	-	40,847
Retail	-	14,066	-	14,066
Leisure	-	20,430	-	20,430
TOTAL	-	75,891	-	75,891

Transfers between Levels of the Fair Value Hierarchy

There were no transfers between Levels 1 and 2 during the year.

Valuation Techniques used to Determine Level 2 and 3 Fair Values for Investment Properties

Significant Observable Inputs – Level 2 - The fair value for land assets has been based on the market approach using current market conditions and recent sales prices and other relevant information for similar assets in the local authority area. Market conditions for these asset types are such that the level of observable inputs is significant leading to the properties being categorised at Level 2 in the fair value hierarchy.

Significant Unobservable Inputs – Level 3 - There are no land or property assets within the Authority's asset portfolio which are classed at Level 3 in the fair value hierarchy.

Highest and Best Use of Investment Properties

In estimating the fair value of the Authority's investment properties, the highest and best use of the properties is their current use.

Valuation Techniques

There has been no change in the valuation techniques used during the year for investment properties.

Gains or losses arising from changes in the fair value of the investment property are recognised in the Surplus or Deficit on the Provision of Services – Financing and Investment Income and Expenditure line.

Valuation Process for Investment Properties

The fair value of the council's investment property is measured annually on 31st March each year. All valuations are carried out by external valuers, Wilks, Head and Eve, in accordance with the methodologies and bases for estimation set out in the professional standards of the Royal Institution of Chartered Surveyors. The external valuers work closely with the council's Estates Department and finance officers reporting directly to the Chief Financial Officer on a regular basis regarding all valuation matters.

NOTE 15: INTANGIBLE ASSETS

	2021/22	2020/21
Balance at start of the year:	£'000	£'000
Gross carrying amounts	1,010	764
Accumulated amortisation	(341)	(296)
Net carrying amount at start of year	669	468
Additions:		
Purchases	515	298
Reclassification from Property, Plant and Equipment		-
Disposals:	(135)	(52)
Amortisation for the period:	(104)	(10)
Amortisation wriiten off on disposal:	135	(35)
Net carrying amount at end of year	1,080	669
Comprising:		
Gross carrying amounts	1,390	1,010
Accumulated amortisation	(310)	(341)
	1,080	669

NOTE 16: ASSETS HELD FOR SALE

	Current 2021/22	Current 2020/21	Non Current 2021/22	Non Current 2020/21
	£'000	£'000	£'000	£'000
Balance outstanding at 1st April 2021	280	-	-	-
Assets newly classified as held for sale: From Property, Plant and Equipment	7,967	588	-	-
Revaluations	(37)	-	-	
Assets sold:	(1,498)	(308)	-	-
Balance outstanding at year-end	6,712	280	-	-

The 2021/22 increase in assets held for sale relates includes the Adur Civic Centre which has been transferred from Surplus Assets in recognition of it being sold subject to planning conditions

NOTE 17: FINANCIAL INSTRUMENTS

Categories of Financial Instruments

The following categories of financial instrument are carried in the Balance Sheet:

Financial Assets

		Non-C	urrent			Cur	rent		Total
	Investments		Deb	Debtors Ir		ments	Deb	tors	Total
	31Mar22 £000	31Mar21 £000	31Mar22 £000	31Mar21 £000	31Mar22 £000	31Mar21 £000	31Mar22 £000	31Mar21 £000	31Mar22 £000
Fair Value through Profit and Loss	3,183	2,708	-	-	-	-	-	-	3,183
Amortised Cost - Investments and debtors	5	5	18	25	18,010	3,000	508	2,689	18,541
Amortised Cost - accrued interest	-	-	-	-	24	12	-	-	24
Cash and cash equivalents	-	-	-	-	4,317	7,540	-	-	4,317
Fair Value through other comprehensive income	25	25	-	1		-	-	-	25
Total Financial Assets	3,213	2,738	18	25	22,351	10,552	508	2,689	26,090
Assets not defined as financial instruments	•	•	-	•	•	•	8,591	9,429	8,591
Total	3,213	2,738	18	25	22,351	10,552	9,099	12,118	34,681

Financial Liabilities

	Non-Current Current			Non-Current			Non-Current Current				Non-Current Current		Current			Total
	Borro	wings	Cred	litors	Borrowings		Cred	litors	IOLAI							
	31Mar22 £000	31Mar21 £000	31Mar22 £000	31Mar21 £000	31Mar22 £000	31Mar21 £000	31Mar22 £000	31Mar21 £000	31Mar22 £000							
Amortised Cost - Principal	(149,720)	(151,385)	-	-	(12,216)	(7,972)	(3,808)	(3,095)	(165,744)							
Amortised cost - accrued interest	-	-	-	-	(794)	(784)	-	-	(794)							
Total Financial Liabilities	(149,720)	(151,385)	-	-	(13,010)	(8,756)	(3,808)	(3,095)	(166,538)							
Liabilities not defined as financial instruments	-	-	-	-	-	-	(11,758)	(10,689)	(11,758)							
Total	(149,720)	(151,385)	-	-	(13,010)	(8,756)	(15,566)	(13,784)	(178,296)							

Accrued interest on Non-Current assets and liabilities is included in the Current columns because it is receivable or payable within 12 months.

The assets and liabilities not defined as financial instruments are the balances such as tax-based debtors and creditors.

Classification of Assets and Liabilities

Most of the Council's investments are fixed term deposits with UK banks, which are still valued on an amortised basis. They are included in Long Term Investments and Short Term Investments on the Balance Sheet, although as at 31 March 2022 they are all Short Term Investments. The Council's investments in money market funds are valued at amortised cost and the principal is included in Cash and Cash Equivalents.

The Council's other investments continue to be carried on the Balance Sheet at fair value, assessed on a recurring basis, and the following classifications have been used from 1 April 2018:

The Council's investment in the Local Authorities' Property Fund is classified as Fair Value through Profit or Loss and the value at 31 March 2022 of £3.183m is included in the Long Term Investments on the Balance Sheet. However due to statutory override, any unrealised gain or loss (shown in the table below) is not charged to the revenue account. - it is posted to the Financial Instrument Revaluation Reserve. This investment is classified as a Level 1 input, as explained in the Accounting Policies (Note1), and the valuation technique used is the bid value of the units in the Fund as at 31 March 2022, supplied by the Local Authorities' Property Fund. Dividends are received quarterly and are credited to the revenue account.

The Council holds two investments for policy purposes, which have been designated as Fair Value through Other Comprehensive Income, because they are not held in order to collect contractual cash flows and no income has been received:

- £25,000 of deferred shares in Boom Credit Union, which offers affordable loans in the West Sussex and Surrey area,
- 75,000 ordinary shares with the UK Municipal Bonds Agency, which was set up to provide financing choices for UK local authorities.

These investments are classified as Level 2 inputs, using "other significant observable inputs" to arrive at the fair value. On this basis the Boom Credit Union holding is valued at cost and the UK Municipal Bonds Agency holding was written down on 31 March 2020 from £25,000 to zero, due to uncertainty regarding its future activity. The Boom Credit Union holding is included in Long Term Investments on the Balance Sheet.

There were no transfers between input levels during the year and no changes in the valuation techniques used.

Income, Expense, Gains and Losses

The gains and losses recognised in the Comprehensive Income and Expenditure Statement in relation to financial instruments are made up as follows:

	2021/22	2021/22	2020/21	2020/21
	Surplus or Deficit on the Provision of Services	Other Comprehensive Income and Expenditure	Surplus or Deficit on the Provision of Services	Other Comprehensive Income and Expenditure
	£'000	£'000	£'000	£'000
Net (gains)/losses on: Financial assets measured at fair value through profit or loss (change in value in the Council's investment in the Local Authorities' Property Fund)	(475)	-	19	-
Financial assets measured at amortised cost	182	-	40	-
Total net (gains)/losses	(293)	-	59	-
Interest revenue:				
Financial assets measured at amortised cost	(51)	-	(69)	-
Other financial assets measured at fair value through profit or loss (dividends from the Local Authorities' Property Fund)	(106)	-	(117)	-
Total interest revenue	(157)	-	(186)	-
Interest expense	4,600	-	4,653	-
Fee expense on financial liabilities that are not at fair value through profit or loss	13	-	3	-

The losses and gains in assets measured at amortised cost relate to the change in the provisions for losses on trade debtors calculated in accordance with accounting policies.

The Fair Values of Financial Liabilities and Financial Assets that are not measured at Fair Value (but for which Fair Value Disclosures are required)

Except for the financial assets carried at fair value, described above, all other financial liabilities and financial assets and long term debtors and creditors are carried on the Balance Sheet at amortised cost. The following tables show the fair values of the liabilities and assets, which are all currently within the Level 2 category in the valuation hierarchy. This uses "other significant observable inputs" to arrive at the fair value.

The fair value of the reported carrying amounts at 31st March 2022 can be assessed by calculating the present value of the cash flows that take place over the remaining life of the instruments, using the following assumptions:-

For loans from the PWLB payable, prevailing market rates from the PWLB have been applied to provide the fair value under PWLB debt redemption procedures. An additional note to the tables sets out the alternative fair value measurement applying the premature repayment rates, highlighting the impact of the alternative valuation.

- For non-PWLB loans payable, prevailing market rates have been applied to provide the fair value.
- For loans receivable, prevailing benchmark market rates have been used to provide the fair value
- No early repayment or impairment is recognised.
- Where an instrument has a maturity of less than 12 months or is a trade or other receivable the fair value is taken to be the carrying amount or the billed amount.

The fair values for Financial Liabilities are compared with the carrying amounts as follows:

	31st Ma	rch 2022	31st March 2021		
Financial Liabilities	Carrying Amount £'000	Fair Value £'000	Carrying Amount £'000	Fair Value £'000	
PWLB Debt	(139,212)	(148,825)	(136,726)	(156,068)	
Non-PWLB Debt	(23,518)	(36,400)	(23,415)	(39,439)	
Total Borrowing Short Term Creditors	(162,730) (3,808)	, ,	, , ,	,	
Total	(166,538)	(189,033)	(163,236)	(198,602)	

The fair value of the liabilities is greater than the carrying amount because the Council's portfolio of loans includes a number of fixed rate loans where the interest rate payable is higher than the rates available for similar loans in the market at the Balance Sheet date. This shows a notional future loss (based on economic conditions at 31st March 2022) arising from a commitment to pay interest to lenders above current market rates.

The fair value of Public Works Loan Board (PWLB) loans of £148.825m measures the economic effect of the terms agreed with the PWLB compared with estimates of the terms that would be offered for market transactions undertaken at the Balance Sheet date. The difference between the carrying amount and the fair value measures the additional interest that the Council will pay over the remaining terms of the loans under the agreements with the PWLB, against what would be paid if the loans were at prevailing market rates.

The Council has used a transfer value for the fair value of financial liabilities. We have also calculated an exit price fair value of £207.848m, which is calculated using early repayment discount rates. The Council has no contractual obligation to pay these penalty costs and would not incur any additional cost if the loans run to their planned maturity date.

The fair value of trade and other payables (creditors) is taken to be the invoiced or billed amount. The disclosure for Financial Liabilities excludes statutory creditors, consequently the creditors figures differ from those in the Balance Sheet and the Creditors disclosure note.

The fair values for Financial Assets are compared with the carrying amounts as follows:

	31st Ma	rch 2022	at 31st March 2021		
Financial Assets - valued at amortised cost	Carrying Amount	Fair Value	Carrying Amount	Fair Value	
	£'000	£'000	£'000	£'000	
Short term investments	18,034	18,014	3,012	3,016	
Long term investments	5	5	5	5	
Cash and cash equivalents	4,317	4,317	7,540	7,540	
Short term debtors	508	508	2,689	2,689	
Long term debtors	18	18	25	25	
Total	22,882	22,862	13,271	13,275	

The fair value of the financial assets is effectively the same as the carrying amount because the Council's fixed rate loans held at 31st March, 2022 are at interest rates similar to the rates for similar loans in the market at the Balance Sheet date.

The fair value of trade and other receivables is taken to be the invoiced or billed amount. The disclosure for Financial Assets excludes statutory debtors, such as Council Tax, consequently the debtors figures differ from those in the Balance Sheet and the Debtors disclosure note.

Nature and Extent of Risks Arising From Financial Instruments

The Council's activities expose it to a variety of financial risks. The key risks are:

- credit risk the possibility that other parties might fail to pay amounts due to the Council
- liquidity risk the possibility that the Council might not have funds available to meet its commitments to make payments
- refinancing risk the possibility that the Council might need to renew a financial instrument on maturity at disadvantageous interest rates or terms
- market risk the possibility that financial loss might arise for the Council as a result of changes in such measures as interest rates movements

Overall procedures for managing risk

The Council's overall risk management programme focuses on the unpredictability of financial markets and seeks to minimise potential adverse effects on the resources available to fund services. Risk management is carried out by the Adur-Worthing shared service, under policies approved by the Council in the annual Treasury Management Strategy Statement and Annual Investment Strategy. The Council provides written principles for overall risk management, as well as written policies covering specific areas, such as interest rate risk, credit risk and the investment of surplus cash.

Credit Risk

Credit risk arises from deposits with banks and financial institutions, as well as credit exposure to the Council's customers.

This risk is minimised through the Annual Investment Strategy, which is available on the Council's website <u>Joint Treasury Management Strategy & Annual Investment Strategy 2022-23 to 2024-25</u>

Credit Risk Management Practices

The Council's credit risk management practices are set out in the Annual Investment Strategy and particular regard is given to determining whether the credit risk of financial instruments has increased significantly since initial recognition.

The Annual Investment Strategy requires that deposits are not made with financial institutions unless they meet identified minimum credit criteria, in accordance with the Fitch, Standard and Poor's and Moody's Credit Ratings Services. The Annual Investment Strategy also considers maximum amounts and time limits with a financial institution located within each category.

Examples of the credit criteria in respect of financial assets held by the Council are:

- Credit ratings of Short Term of F1, Long Term A-, (Fitch or equivalent rating), with the lowest available rating being applied to the criteria. Except for the UK, a minimum sovereign credit rating of AA- will be used.
- UK institutions provided with support from the UK Government
- The top five Building Societies by asset size

Examples of the limits on the size and length of time of deposits are:

- Banks £4m for a maximum of 5 years;
- Building Societies £4m for the Nationwide and £2m for the others on the approved list, for a maximum of 5 years;
- Money Market Funds (MMF) AAA rated to be used for short term liquidity with a maximum limit of £3m for any one MMF.

The full investment strategy for 2021/22 was approved by the Council on 18th February 2021 and is available on the Council's website.

Customers for goods and services are assessed, taking into account their financial position, past experience and other factors, with individual credit limits being set in accordance with internal ratings in accordance with parameters set by the Council.

Amounts Arising from Expected Credit Losses

The Council's maximum exposure to credit risk in relation to its total investments of £10.025m in banks and building societies, £8m in the government's Debt Management Office and £3.94m in money market funds cannot be assessed generally as the risk of any institution failing to make interest payments or repay the principal sum will be specific to each individual institution. Recent experience has shown that it is rare for investment counterparties with which the Council holds investments to be unable to meet their commitments. Although the potential risk of irrecoverability applies to all of the Council's deposits, there was no evidence at the 31st March 2022 that this was likely to crystallise and there is no material Expected Credit Loss.

The following analysis summarises the Council's potential maximum exposure to credit risk on other financial assets, based on experience of default and uncollectibility.

	Carrying Amount	arrying Amount Estimated Maximum Estimated Maxim	
	at	Exposure to Loss	Exposure
Credit Risk Exposure	31-Mar-22	31-Mar-22	31-Mar-21
	£'000	£'000	£'000
Lease debtors	164	54	51
Sundry debtors	344	1,043	863

This table excludes statutory debtors such as Council Tax/NNDR.

The Council does not generally allow credit for its customers. Therefore all amounts outstanding (apart from those amounts raised as accruals at 31st March 2022 as part of the final accounts process) are past their due date. Exposure to losses on these debtors is assessed on an aged debt basis as identified in the accounting policies and Note 18.

Credit Risk Exposure

At 31st March 2022 the Council held £3.020m of bank investments at credit rating A+, £4m of bank investments at credit rating A, £5k of bank investments at credit rating AA- (which is in a call account so classified as Cash and Cash Equivalents), £1m with a building society at rating A- and £2m with a bank at rating A-. £3.94m classified as Cash and Cash Equivalents was held in AAA rated money market funds. £8m was held with the government's Debt Management Office. There has been no significant increase in credit risk since initial recognition and no credit impairment. The Council received large Covid Business Support Grants from the Government. It was necessary to keep these funds liquid in order to distribute them to local businesses as quickly as possible. The credit risk was mitigated by spreading the additional funds across counterparties with high credit ratings, using the usual criteria of "security, liquidity then yield" and no losses were incurred.

Liquidity Risk

The Council manages its liquidity positions through the risk management procedures above (the setting and approval of prudential indicators and the approval of the Treasury Management Strategy Statement and Annual Investment Strategy reports), as well as through a comprehensive cash flow management system, as required by the CIPFA Code of Practice. This seeks to ensure that cash is available when needed.

The Council has ready access to borrowings from the money markets to cover any day to day cash flow need, and the Public Works Loan Board and money markets for access to longer term funds. The Council is also required to provide a balanced budget through the Local Government Finance Act 1992, which ensures sufficient monies are raised to cover annual expenditure. There is, therefore, no significant risk that it will be unable to raise finance to meet its commitments under financial instruments. All sums owing are due to be paid in less than one year.

Refinancing and Maturity Risk

The Council maintains a significant debt and investment portfolio. Whilst the cash flow procedures above are considered against the refinancing risk procedures, longer-term risk to the Council relates to managing the exposure to replacing financial instruments as they mature. This risk relates to both the maturing of longer term financial liabilities and longer term financial assets.

The approved treasury indicator limits for the maturity structure of debt and the limits placed on investments placed for greater than one year in duration are the key parameters used to address this risk. The Council approved treasury and investment strategies address the main risks and the central treasury team addresses the operational risks within the approved parameters. This includes:

- monitoring the maturity profile of financial liabilities and amending the profile through either new borrowing or the rescheduling of the existing debt; and
- monitoring the maturity profile of investments to ensure sufficient liquidity is available for the Council's day to day cash flow needs, and the spread of longer term investments provides stability of maturities and returns in relation to the longer term cash flow needs. The Council has set a maximum limit of 50% for investments for more than 1 year.

The maturity analysis of financial liabilities is as follows, with the maximum and minimum limits for fixed interest rates maturing in each period (approved by the Council in the Treasury Management Strategy):

	Approved Minimum Limits	Approved Maximum Limits	Actual 31 March 2022	Actual 31 March 2022	Actual 31 March 2021	Actual 31 March 2021
				£'000s		£'000s
Maturing within one year	0%	20%	8%	(13,010)	6%	(8,756)
Maturing in 1-2 years	0%	30%	5%	(7,206)	7%	(11,666)
Maturing in 2-5 years	0%	50%	12%	(19,663)	13%	(20,835)
Maturing in 5-10 years	0%	70%	24%	(38,738)	24%	(38,910)
Maturing in 10-20 years	0%	80%	29%	(47,846)	29%	(45,974)
Maturing in 20-30 years	0%	60%	1%	(2,296)	1%	(1,998)
Maturing in 30-40 years	0%	60%	9%	(13,812)	7%	(11,804)
Maturing in more than 40 years	0%	45%	12%	(20,159)	13%	(20,198)
TOTAL			100%	(162,730)	100%	(160,141)

The Council has £7.25m of Lender Option Borrower Option loans, which could be called for repayment, however as the interest rates payable are 6.66% and 4.035% it has been assumed that they will run until maturity and they are included in the "Maturing in more than 40 years" line. This treatment will be reviewed with respect to market interest rates each year.

All trade and other payables are due to be paid in less than one year.

Market Risk

Interest Rate Risk

The Council is exposed to interest rate movements on its borrowings and investments. Movements in interest rates have a complex impact on the Council, depending on how variable and fixed interest rates move across differing financial instrument periods. For instance, a rise in variable and fixed interest rates would have the following effects:

- borrowings at variable rates the interest expense charged to the Surplus or Deficit on the Provision of Services will rise
- borrowings at fixed rates the fair value of the liabilities borrowings will fall
- investments at variable rates the interest income credited to the Surplus or Deficit on the Provision of Services will rise
- investments at fixed rates the fair value of the assets will fall (no impact on revenue balances).

Borrowings are not carried at fair value on the Balance Sheet, so nominal gains and losses on fixed rate borrowings would not impact on the Surplus or Deficit on the Provision of Services or Other Comprehensive Income and Expenditure. However, changes in interest payable and receivable on variable rate borrowings and investments will be posted to the Surplus or Deficit on the Provision of Services and affect the General Fund Balance. Movements in the fair value of fixed rate investments that have a quoted market price will be reflected in the Other Comprehensive Income and Expenditure Statement.

The Council has a number of strategies for managing interest rate risk. The Annual Treasury Management Strategy draws together the Council's prudential and treasury indicators and its expected treasury operations, including an expectation of interest rate movements. From this Strategy a treasury indicator is set which provides maximum limits for fixed and variable interest rate exposure. The central treasury team will monitor market and forecast interest rates within the year to adjust exposures appropriately. For instance during periods of falling interest rates, and where economic circumstances make it favourable, fixed rate investments may be taken for longer periods to secure better long term returns, similarly the drawing of longer term fixed rates borrowing would be postponed. All current borrowing is at fixed rates, although the Council has set a maximum limit of 25% for variable rate borrowing.

The treasury management team has an active strategy for assessing interest rate exposure that feeds into the setting of the annual budget and which is used to update the budget during the year. This allows any adverse changes to be accommodated. The analysis will also advise whether new borrowing taken out is fixed or variable.

According to this assessment strategy, at 31st March 2022, if all interest rates had been 1% higher (with all other variables held constant) the financial effect would be:

	£'000
Increase in interest receivable on variable rate investments - impact on Surplus or Deficit on the Provision of Services	49
Share of overall impact credited or debited to the HRA	22
Decrease in fair value of fixed rate investment assets - impact on Other Comprehensive Income and Expenditure	27
Decrease in fair value of fixed rate borrowings liabilities (no impact on the Surplus or Deficit on the Provision of Services or Other Comprehensive Income and Expenditure)	19,608

The approximate impact of a 1% fall in interest rates would be as above but with the movements being reversed. These assumptions are based on the same methodology as used in the Note - Fair Value of Assets and Liabilities carried at Amortised Cost.

Price Risk

The Council, excluding the pension fund, does not generally invest in equity shares or marketable bonds and does not have shareholdings in joint ventures or local industry. The Council holds £3.183m in the Local Authorities' Property Fund as valued at 31st March 2022 and the value varies based on the value of the underlying assets. However, any movements in price will not impact on the General Fund Balance as regulations are in force to ameliorate the impact of fair value movements.

Foreign Exchange Risk

The Council has no financial assets or liabilities denominated in foreign currencies and therefore has no exposure to loss arising from movements in exchange rates.

NOTE 18: DEBTORS

	31-Mar-22	31-Mar-21			
Amounts falling due in one year net of bad debt impairment provision:	£'000s	£'000s			
Central Government Bodies	1,918	4,630			
Other Local Authorities	5,253	3,233			
NHS Bodies	98	35			
Other Entities and Individuals*	1,830	4,220			
	9,099	12,118			
* Of which £1.2m relates to net Housing Benefit overpayment arrears in 2021/22					

The past due amounts for customers can be analysed as follows.

Overall Aged Debt Analysis	31-Mar-22	31-Mar-21
	£'000	£'000
Under 1 year	8,762	11,806
1 - 2 years	42	67
2 - 3 years	59	39
Over 3 years	236	206
	9,099	12,118

Long Term Debtors

Long Term Debtors	31-Mar-22	31-Mar-21
	£'000s	£'000s
Car loans	18	25
TOTAL	18	25

NOTE 19: CASH AND CASH EQUIVALENTS

	31-Mar-22	31-Mar-21
	£'000	£'000
Cash held/(overdrawn) by the Council	1	1
Bank Current Accounts	361	1,539
Call Accounts and Money Market Funds	3,955	6,000
Total Cash & Cash Equivalents	4,317	7,540

NOTE 20: CREDITORS

	31-Mar-22	31-Mar-21
	£'000s	£'000s
Central Government Bodies *	(9,609)	(9,784)
Other Local Authorities	(2,046)	(720)
Other Entities and Individuals	(3,911)	(3,280)
TOTAL	(15,566)	(13,784)

^{*} Included within the Central Government Bodies category are significant Government contributions towards the financial impact of COVID 19 grants and reliefs administered by the Council.

NOTE 21: PROVISIONS

The table below identifies the movements in the year in the amounts set aside for provisions. Below the table is a brief description of the nature of each provision and any information on likely timings and uncertainties surrounding its use.

	Balance at 31-Mar-21 £'000	Additional provisions made in 2021/22	Amounts used in 2021/22 £'000	Balance at 31-Mar-22 £'000
Courtfields Major works	(414)		2 000	
•	` ′	` '	-	(459)
Insurance Provision	(25)	-	-	(25)
Land Charges Provision	(8)	-	-	(8)
Business Rates Appeals	(415)	-	208	(207)
	(862)	(45)	208	(699)

Land Charges Provision:

The Council is involved in litigation, concerning fees charged since 2005, for property searches. Local authorities have charged for property searches, but private search companies have now complained that the fees set are incompatible with the Environmental Information Regulations 2004.

These regulations provide that environmental information should be made available for personal inspection at no charge. Numerous private property search companies have now issued and/or threatened claims against authorities for charges levied from 1st January 2005 onwards. In March 2011, central government provided £40,000 to each authority to cover potential claims for refunds. Several claims have now been settled, leaving just interest and legal costs to be agreed.

Courtfields Major Works:

This Reserve is a provision for the cost of works that the Council is obliged to undertake at Courtfields. No major works are currently programmed for the properties but it is highly likely that some major works will need to be undertaken in the next few years.

Business Rates Appeals:

A provision has been made for appeals which are likely to be settled in favour of the appellant. This is based on all known outstanding business rate appeals which have been lodged with the Valuation Office together with an allowance for new appeals which may emerge in the future.

Insurance Provision – A provision for outstanding claims at year end.

NOTE 22: USABLE RESERVES

Movements in the Council's usable reserves are detailed in the Movement in Reserves Statement on page 35.

NOTE 23: UNUSABLE RESERVES

UNUSABLE RESERVES	31st March 2022	31st March 2021
	£'000s	£'000s
Revaluation Reserve	(147,132)	(125,540)
Capital Adjustment Account	(50,949)	(46,871)
Financial Instruments Adjustment Account	422	424
Financial Instruments Revaluation Reserve	(134)	342
Deferred Capital Receipts Reserve	-	-
Pension Reserve	9,416	14,606
Collection Fund Adjustment Account	1,307	4,235
TOTAL UNUSABLE RESERVES	(187,070)	(152,804)

Revaluation Reserve

The Revaluation Reserve contains the gains made by the Council arising from increases in the value of its property, plant and equipment. The balance is reduced when assets with accumulated gains are:

- revalued downwards or impaired and the gains are lost
- used in the provision of services and the gains are consumed through depreciation, or
- disposed of and the gains are realised

The reserve contains only revaluation gains accumulated since 1st April 2007, the date that the reserve was created. Accumulated gains arising before that date are consolidated into the balance on the Capital Adjustment Account.

Revaluation Reserve	2021/22 £'000	2020/21 £'000
Balance at 1st April	(125,540)	(106,264)
Upward revaluation of assets	(29,586)	(24,286)
Downward revaluation of assets and impairment losses not charged to the Surplus/Deficit on the Provision of Services	5,896	3,913
Surplus or deficit on revaluation of non-current assets charged to other comprehensive income and expenditure	(23,690)	(20,373)
Difference between fair value depreciation and historical cost depreciation	999	937
Accumulated gains on assets sold	1,099	160
Amount written off to Capital Adjustment Account	2,098	1,097
Balance at 31st March	(147,132)	(125,540)

Capital Adjustment Account

The Capital Adjustment Account reflects the difference between the cost of long term assets consumed and the capital financing assets set aside to pay for them. It is written down by capital expenditure which does not result in the creation of a long term asset and the depreciated historical cost of assets when sold.

The account contains accumulated gains and losses on investment properties and gains recognised on donated assets that have yet to be consumed by the Council.

The account also contains revaluation gains accumulated on property, plant and equipment before 1st April 2007, the date that the Revaluation Reserve was created to hold such gains.

Capital Adjustment Account	2021/22	2020/21
	£'000	£'000
Balance at 1st April	(46,871)	(49,277)
Items relating to capital expenditure debited or credited to		
the Comprehensive Income and Expenditure Statement:		
Charges for depreciation and impairment of non-current assets	4,470	5,487
Revaluation losses and reversals of previous revaluation losses	3,803	(841)
on property, plant and equipment		
Amortisation of intangible assets	104	97
Revenue expenditure funded from capital under statute Current Year	1,278	9,888
Revenue expenditure funded from capital under statute Prior Years	-	224
Amounts of non-current assets written off on disposal or sale as		
part of the gain/loss on disposal to the Comprehensive Income and Expenditure Statement	3,027	2,171
Net written out amount of the cost of non-current assets	40.000	47.000
consumed in the year	12,682	17,026
Adjusting amounts written out of the Revaluation Reserve	(2,098)	(1,097)
Capital financing applied in the year:		
Use of the Capital Receipts Reserve to finance new capital expenditure	(1,243)	(1,282)
Use of the Major Repairs Reserve to finance new capital expenditure	(2,511)	(1,961)
Capital grants and contributions credited to the Comprehensive Income and Expenditure Statement that have been applied to capital financing	(2,204)	(10,083)
Application of grants to capital financing from the Capital Grants Unapplied Account	(2,680)	(638)
Statutory provision for the financing of capital investment charged against the General Fund and HRA balances	(2,314)	(2,222)
Capital expenditure charged against the General Fund and HRA balances	(70)	(33)
	(13,120)	(17,316)
Movements in the market value of investment properties debited or credited to the Comprehensive Income and Expenditure Statement	(3,640)	2,696
Balance at 31st March	(50,949)	(46,871)

Financial Instruments Adjustment Account

The Financial Instruments Adjustment Account absorbs the timing differences arising from the different arrangements for accounting for income and expenses relating to certain financial instruments and for bearing losses or benefitting from gains per statutory provisions. The Council uses the account to manage premiums paid on discounts received on the early redemption of loans.

Financial Instruments Revaluation Reserve

The Financial Instruments Revaluation Reserve contains the gains made by the Council arising from increases in the value of its investments that have quoted market prices or otherwise do not have fixed or determinable payments. The balance is reduced when investments with accumulated gains are:

- revalued downwards or impaired and the gains are lost
- disposed of and the gains are realised

Pension Reserve

The Pensions Reserve absorbs the timing differences arising from the different arrangements for accounting for post-employment benefits and for funding benefits in accordance with statutory provisions. The Council accounts for post-employment benefits in the Comprehensive Income and Expenditure Statement as the benefits are earned by employees accruing years of service, updating the liabilities recognised to reflect inflation, changing assumptions and investment returns on any resources set aside to meet the costs. However, statutory arrangements require benefits earned to be financed as the Council makes employer's contributions to pension funds or eventually pays any pensions for which it is directly responsible. The debit balance on the Pensions Reserve therefore shows a substantial shortfall in the benefits earned by past and current employees and the resources the Council has set aside to meet them. The statutory arrangements will ensure that funding will have been set aside by the time the benefits come to be paid.

Pensions Reserve	2021/22	2020/21
	£'000	£'000
Balance at 1st April	14,606	14,250
Remeasurements of the net defined benefit liability / (asset)	(7,017)	147
Reversal of items relating to retirement benefits debited or credited to the Surplus or Deficit on the Provision of Services in	4,796	3,277
the Comprehensive Income & Expenditure Statement Employer's pension contributions and direct payments to pensioners payable in the year	(2,969)	(3,068)
Balance at 31st March	9,416	14,606

Collection Fund Adjustment Account

The Collection Fund Adjustment Account manages the difference arising from the recognition of council tax income in the Comprehensive Income and Expenditure Statement as it falls due from council tax payers compared with the statutory arrangements between the General Fund from the Collection Fund.

Collection Fund Adjustment Account	2021/22	2020/21
	£'000	£'000
Balance at 1 April	4,235	351
Amount by which council tax income recognised in the Comprehensive Income and Expenditure Statement is different from council tax income calculated for the year in accordance with statutory requirements	(116)	120
Amount by which non domestic rates income recognised in the Comprehensive Income and Expenditure Statement is different from non domestic rates income calculated for the year in accordance with statutory requirements	(2,812)	3,764
Balance at 31 March	1,307	4,235

NOTE 24: CASH FLOW - OPERATING ACTIVITIES

	Net 2021/22	Net 2020/21
	£'000	£'000
The cash flows for operating activities include the following items:		
Interest received	142	237
Interest paid	(4,605)	(4,639)
Total	(4,463)	(4,402)

Cash Flow – Net Cash Flow From Operating Activities

	Net 2021/22	Net 2020/21
	£'000	£'000
Net Surplus or (Deficit) on the Provision of Services	1,763	(102)
Adjust net surplus or deficit on the provision of services for		
non cash movements		
Depreciation	4,470	5,487
Impairment and downward valuations	3,803	(841)
Amortisation	104	97
Increase/(Decrease) in Creditors	5,001	7,622
(Increase)/Decrease in Debtors	(834)	145
(Increase)/Decrease in Inventories	7	38
Movement in Pension Liability	1,827	209
Contributions to/(from) Provisions	(163)	262
Carrying amount of non-current assets sold [property plant and equipment, investment property and intangible assets]	3,027	2,171
Movement in Investment property values	(4,116)	2,712
	13,126	17,902
Adjust for items included in the net surplus or deficit on the		
provision of services that are investing or financing activities		
Proceeds from the sale of property, plant and equipment, investment property and intangible assets	(2,637)	(476)
Net capital Grants credited to surplus or deficit on the provision of services	(3,333)	(12,629)
	(5,970)	(13,105)
Net Cash Flows from Operating Activities	8,919	4,695

NOTE 25: CASH FLOW - INVESTING ACTIVITIES

	Net 2021/22	Net 2020/21
	£'000	£'000
Purchase of property, plant and equipment, investment property and intangible assets	(9,531)	(10,225)
Purchase of short-term and long-term investments	(78,970)	(93,689)
Other payments for investing activities	(10)	(13)
Proceeds from the sale of property, plant and equipment, investment property and intangible assets	2,112	575
Proceeds from short-term and long-term investments	63,960	97,689
Other receipts from investing activities	3,338	12,634
Net cash flows from investing activities	(19,101)	6,971

NOTE 26: CASH FLOW - FINANCING ACTIVITIES

	Net 2021/22	Net 2020/21
	£'000	£'000
Cash receipts of short- and long-term borrowing	11,185	6,822
Repayments of short- and long-term borrowing	(8,604)	(9,687)
Other payments for financing activities	4,378	(5,458)
Net cash flows from financing activities	6,959	(8,323)

NOTE 27: TRADING OPERATIONS

The former Direct Service Organisations are designated as trading accounts and a summary of their trading results is shown below, together with other services treated as trading services. The Council operates one trading account as shown below:

	2021/22 Gross Expenditure	2021/22 Gross Income	2021/22 Net Income	2020/21 Net Income
Trade Refuse	£'000 471	£'000 (666)	£'000 (195)	£'000 (150)
	471	(666)	(195)	(150)

The trading account is consolidated within the Comprehensive Income and Expenditure Statement under other operating expenditure.

Through the Joint Strategic Committee, a trade waste service is provided for the collection of commercial refuse. The service charges a commercial rate and is in direct competition with other service providers. Surpluses are shared and credited back to the Council.

NOTE 28: AGENCY SERVICES

Adur District Council entered into an Agency Agreement with West Sussex County Council to improve the Parking Enforcement for the District. In 2021/22 income collected was £144,788, (2020/21 £159,781) and expenditure was £142,332, which includes a refund from previous year overpayments (2020/21 £110,389). West Sussex County Council contributes £52,326 towards this contract, with the balance being funded by Adur District Council.

The Council also has Agency Agreements with other Local Authorities for Treasury Management, and Insurance Provision to provide Value for Money, relying on expertise within particular authorities. These Agency Agreements are deemed by Adur Council to be immaterial.

NOTE 29: MEMBERS' ALLOWANCES

The total allowances paid to Members were as follows:

2021/22	2020/21
£	£
217,028	211,866

NOTE 30: OFFICERS' REMUNERATION

The senior officers who manage services and staff for Adur District Council and Worthing Borough Council are employed by Adur District Council as part of the partnership arrangement. These emoluments relate to the employment of senior officers by Adur District Council on behalf of both Adur District Council and Worthing Borough Council.

The numbers of employees (including the senior officers who are also listed individually in the later tables) whose remuneration, excluding pension contributions, was £50,000 or more, in bands of £5,000 were:-

	Number of Employees	
Remuneration Bands	2021/22	2020/21
£50,000 to £54,999	13	23
£55,000 to £59,999	15	5
£60,000 to £64,999	5	1
£65,000 to £69,999	4	6
£70,000 to £74,999	3	4
£75,000 to £79,999*	2	2
£80,000 to £84,999	3	4
£85,000 to £89,999	2	1
£90,000 to £99,999	-	-
£95,000 to £99,999	-	-
£100,000 to £104,999	2	2
£105,000 to £109,999	-	-
£110,000 to £114,999	-	-
£115,000 to £119,999	-	-
£120,000 to £124,999	1	-
£125,000 to £129,999	-	2
	50	50

^{*} These include redundancy, efficiency of service and settlement payments relating to 2021/22. Please see note 32 Exit Packages and Termination Benefits for a breakdown of these payments.

For the purpose of this note remuneration means all amounts paid to or receivable by an employee during the year.

Remuneration Disclosures for Senior Officers whose salary is £150,000 or more per year

Note 1: There were no staff whose salary was more than £150,000 in 2021/22 and in 2020/21.

Remuneration Disclosures for Senior Officers whose salary is less than £150,000 but equal to or more than £50,000 per year

Note 2: The Chief Executive, Directors and Heads of Services are employed by Adur District Council and provide services to both Adur District Council and Worthing Borough Council as part of a formally agreed partnership arrangement where costs are shared and included in the support service allocations to the authorities.

There were no bonuses paid to these staff in either 2021/22 or 2020/21.

Remuneration Disclosures for Senior Officers							
Postholder	Salary, Fees and Allowances	Total Remuner-atio n excluding Pension Contributions	Pension Contribut -ion Employer Only	Total Remunera- tion including Pension Contributions	Net Cost borne by Worthing B.C. and paid to Adur D.C.	Net Cost borne by Adur D.C. Employing Council	
Chief Executive							
2021/22	128,987	128,987	24,637	153,624	· ·	76,812	
2020/21	125,406	125,406	25,207	150,613	75,307	75,306	
Director for Communities							
2021/22	94,276	94,276	18,007	112,283	67,370	44,913	
2020/21	78,795	78,795	15,499	94,294	56,577	37,717	
Director for Digital &							
Resources							
2021/22	103,868		19,839	123,707	74,224	49,483	
2020/21	102,333	102,333	20,569	122,902	73,741	49,161	
Director for the Economy							
2021/22	101,831	101,831	19,450	121,281	73,981	47,300	
2020/21	100,326	100,326	20,166	120,492	73,500	46,992	
Head of Finance							
S151 Officer							
2021/22	82,380	82,380	15,702	98,082	,	49,041	
2020/21	80,794	80,794	16,240	97,034	48,517	48,517	
Head of Legal							
Monitoring Officer							
2021/22*	64,032	64,032	12,230	76,262	40,503	35,759	
2020/21	57,301	57,301	11,517	68,818	36,549	32,269	
Head of Planning &							
Development							
Strategic Planning			4			4	
2021/22	74,955		14,316	89,271	45,528	43,743	
2020/21	73,666	73,666	14,807	88,473	45,121	43,352	
Head of Housing							
Strategic Housing							
2021/22	82,208		15,702	•	· ·	64,620	
2020/21	78,516	78,516	15,782	94,298	32,062	62,236	

^{*} from January 2022 an external locum has been fullfilling the duties of this position whilst the Council undergo a recruitment process

NOTE 31 OFFICERS' REMUNERATION - EXIT PACKAGES AND TERMINATION BENEFITS

EXIT PACKAGES

The numbers of exit packages with total cost per band and total cost of the compulsory and other redundancies are set out below:

(a)	(b)		(c)		(d)		(e)		
Exit package cost band (including special payments)	Number of compulsory redundancies		Number of other departures agreed		oulsory depar		Total number of exit packages by cost band		package	st of exit s in each and
payments)	2021/22	2020/21	2021/22	2020/21	2021/22	2020/21	2021/22	2020/21		
£0 - £20,000 £20,000 - £40,000 £40,000 - £60,000 £60,000 - £80,000 £80,000 - £100,000	1	1	2 2 - -	3 1 1	2 3 - -	4 1 1 -	£ 19,626 92,763 - -	£ 20,335 20,571 47,000 - -		
Total cost included in bandings	1	1	4	5	5	6	112,389	87,906		
Total cost included in CIES	1	1	4	5	5	6	112,389	87,906		

These redundancy costs are shared between Adur & Worthing Councils in proportion to the service allocation. The total cost of £112,389 in the table above includes £50,120 for exit packages that have been charged to Adur's Comprehensive Income and Expenditure Statement in the current year.

TERMINATION BENEFITS

	Adur
	£
Redundancy costs	50,120
Enhanced Pension Benefits	42,576
Total termination benefit 2021/22	92,696
Termination benefits 2020/21	77,124

Of this total, £50,120 is payable in the form of compensation for loss of office and £42,576 is the 2021/22 cost of enhanced pension benefits which is normally spread over 3 years. This cost also relates to enhanced pensions from previous year terminations.

NOTE 32: EXTERNAL AUDIT COSTS

The Council incurred the following fees (all payable to Ernst and Young) relating to external audit.

	2021/22	2020/21
	£'000s	£'000s
Fees payable to external auditors with regard to external audit services carried out by the appointed auditor for the year	61	40
Fees payable to external auditors for the certification of grant claims and returns for the year	49	44
TOTAL	110	84

NOTE 33: GRANT INCOME

The Council credited the following grants, contributions and donations to the Comprehensive Income and Expenditure Statement:

	2021/22	2020/21
	£'000s	£'000s
General Fund Grants & Donations		
New Homes Bonus Scheme	(19)	(88)
Section 31 Grant	(2,188)	(4,566)
Council Tax Income Guarantee	(2)	(181)
NNDR Tax Income Guarantee	116	(116)
DLUHC - Sales Fees & Charges	(80)	(452)
DLUHC - COVID New Burdens	(619)	(1,101)
Other	(194)	(9)
Total revenue grants credited to Taxation and Non specific Grant	(2,986)	(6,513)
Income	(2,300)	(0,010)
Capital Grants & Donations - Credited to Taxation & Non Specific		
Grant Income S106 Other Contributions	(153)	(88)
Homes England Housing	` ′	(1,800)
Public Sector Decarbonisation Schemes Fund	(386) (1,684)	(1,000)
DLUHC Land Release Fund	, ,	(566)
Local Enterprise Partnership Funding - Coast to Capital	(407)	(328)
Other Grants & Donations	- 24	
Other Grants & Donations	24	(51)
	(2,606)	(2,833)
Capital Grants & Donations - credited to services		
DLUHC Disabled Facilities Grant	(704)	(700)
Local Enterprise Partnership Funding	-	(8,981)
Environment Agency	(23)	(115)
Total Capital Grants and Donations	(3,333)	(12,629)

Credited to Services	2021/22	2020/21
	£'000s	£'000s
General Fund Grants & Donations		
Department for Levelling Up, Housing and Communities (DLUHC)	(939)	(936)
Cabinet Office	(21)	-
Department of Health and Social Care (DHSC)	(83)	-
Department of Work and Pensions (DWP)	(209)	(87)
Department for Environment, Food and Rural Affairs (DEFRA)	(9)	(76)
West Sussex County Council	(860)	(351)
Sussex Police and Crime Commissioner	(77)	-
Environment Agency	(18)	-
Salix Low Carbon Skills Fund	(104)	-
Business, Energy and Industrial Strategy (BEIS) - Heat Network	(82)	(82)
The Tree Council/Network Rail	(15)	-
Arun District Council	(38)	-
English Sports Council	(119)	(12)
Chichester District Council - Retail Training Programme	-	(50)
Horsham District Council - Journey to Work	-	(89)
Other Grants	_	(12)
Grants recognised in the Joint Committee		(552)
Total revenue grants credited to services	(2,574)	(2,247)
TOTAL GRANTS AND DONATIONS	(8,893)	(21,389)

The Council has received a number of grants, contributions and donations that have yet to be recognised as income as they have conditions attached to them that will require the monies or property to be returned to the giver if the conditions are not met. The balances at the end of the year are as follows:

	2021/22	2020/21
	£'000s	£'000s
Revenue Grants Receipts in Advance		
Department for Levelling Up, Housing & Communities (DLUHC)	(5)	
Covid 19	-	(10)
Council Tax Energy Rebate	(3,858)	-
Test and Trace	(76)	-
Housing / Rough Sleeping protect and vaccinate	(23)	(7)
West Sussex County Council -		
Covid 19 / Contain Outbreak Management Fund	(181)	(150)
LEAP funding	(81)	(47)
English Sports Council - Leisure Recovery	-	(110)
Business, Energy and Industrial Strategy - Heat Network	-	(82)
Salix - Low Carbon Skills Fund	(24)	(113)
Grants recognised in the Joint Committee	(15)	(44)
TOTAL	(4,263)	(563)

NOTE 34: RELATED PARTIES

The Council is required to disclose material transactions with related parties – bodies or individuals that have the potential to control or influence the Council or to be controlled or influenced by the Council. Disclosure of these transactions allows readers to assess the extent to which the Council might have been constrained in its ability to operate independently or might have secured the ability to limit another party's ability to bargain freely with the Council.

Central Government

Central government has significant influence over the general operations of the Council – it is responsible for providing the statutory framework within which the Council operates, provides the majority of its funding in the form of grants and prescribes the terms of many of the transactions that the Council has with other parties (e.g. council tax bills, housing benefits). Grants received from government departments are set out in Note 33. Grant receipts which remain to be used at 31st March 2022 are shown in Note 33.

Members

Members of the Council have direct control over the Council's financial and operating policies. The total of members' allowances paid in 2021/22 is shown in Note 29. During 2021/22 there were no related party transactions declared by Councillors. In 2021/22 all contracts were entered into in full compliance with the Council's standing orders. Details of all members' transactions are recorded in the Register of Members' Interests, open to public inspection on the Council's website.

There were no related party transactions declared by officers in 2021/22.

Other Public Bodies

The Council has a partnership arrangement with Worthing Borough Council for the sharing of a joint officer structure.

Entities Controlled or Significantly Influenced by the Council

In January 2021 the Council entered into a 5 year agreement with South Downs Leisure for the provision of leisure services within the District. During 2021/22 the Council made a service fee payment of £345,368 and a re-opening support payment of £104,000.

NOTE 35: CAPITAL EXPENDITURE AND CAPITAL FINANCING

The total amount of capital expenditure incurred in the year is shown in the table below (including the value of assets acquired under finance leases), together with the resources that have been used to finance it. Where capital expenditure is to be financed in future years by charges to revenue as assets are used by the Council, the expenditure results in an increase in the Capital Financing Requirement (CFR), a measure of the capital expenditure incurred historically by the Council that has yet to be financed. The CFR is analysed in the second part of this note.

	2021/22	2020/21
	£'000	£'000
Opening Capital Financing Requirement	168,446	166,968
Capital Investment		
Property, Plant and Equipment	9,506	7,511
Heritage Assets	-	-
Investment Properties		-
Intangible Assets	515	298
Revenue Expenditure Funded from Capital Under Statute	1,278	9,888
Sources of Finance		
Capital receipts	(1,243)	(1,282)
Government grants and other contributions	(4,884)	(10,721)
Sums set aside from revenue:		
Direct revenue contributions	(49)	(24)
MRP/loans fund principal	(2,314)	(2,222)
Revenue funding	(2,532)	(1,970)
Closing Capital Financing Requirement	168,723	168,446
Explanation of movements in year		
Increase/ (Decrease) in underlying need to borrow	277	1 470
(unsupported by Government financial assistance)	211	1,478
Increase/(decrease) in Capital Financing Requirement	277	1,478

NOTE 36: LEASES

Operating Leases - Lessor

The Council leases out property under operating leases for the following purposes:

- of for the provision of community services, such as sports facilities, tourism services and community centres
- for economic development purposes to provide suitable affordable accommodation for local businesses
- as part of the Council's Strategic Investment Policy to maximise rental income for the Authority (see note 14).

Future minimum lease receipts are calculated using current receipt contract information. The future minimum lease receipts under non-cancellable leases in future years are:

	31-Mar-22	31-Mar-21
	£'000	£'000
Not later than one year	5,160	5,098
Later than one year and not later than five years	16,421	17,881
Later than five years	19,633	24,434
	41,214	47,413

Operating Leases - Lessee

The Authority is the lessee of a number of properties which it sublets to tenants of Adur Homes. The non-cancellable rentals due for lessor and lessee rents cannot be quantified with certainty, but are deemed not to be material and therefore excluded from the tables above.

NOTE 37: OTHER LONG TERM LIABILITIES

Other Long Term Liabilities		31-Mar-22	31-Mar-21
	See Note No.	£'000s	£'000s
Commuted Sums		(8)	(8)
Pension Reserve Liability	36	(9,416)	(14,606)
TOTAL		(9,424)	(14,614)

NOTE 38: DEFINED BENEFIT PENSION PLANS

Participation in Pension Plans

As part of the terms and conditions of employment of its officers, the Council makes contributions towards the cost of post-employment benefits. Although these benefits will not actually be payable until employees retire, the Council has a commitment to make the payments (for those benefits) and to disclose them at the time that employees earn their future entitlement.

The Council participates in the Local Government Pension Scheme, administered locally by West Sussex County Council – this is a funded defined benefit final salary scheme, meaning that the Council and employees pay contributions into a fund, calculated at a level intended to balance the pension liabilities with investment assets.

Transactions Relating to Post-employment Benefits

We recognise the cost of retirement benefits in the reported cost of services when they are earned by employees, rather than when the benefits are eventually paid as pensions

However, the charge we are required to make against council tax is based on the cash payable in the year, so the real cost of post-employment/retirement benefits is reversed out of the General Fund via the Movement in Reserves Statement. The following transactions have been made in the Comprehensive Income and Expenditure Statement and the General Fund Balance via the Movement in Reserves Statement during the year:

Transactions Relating to Post-employment Benefits

Comprehensive Income and Expenditure Statement	Consolidation of Joint Committee:			overnment Scheme
	Adur 2021/22	Joint Committee 2021/22	Total 2021/22	Total 2020/21
	£'000s	£'000s	£'000s	£'000s
Cost of services				
Current service cost	792	3,643	4,435	2,950
Past service cost	-	58	58	-
Effect of business combination	-	-	-	-
Financing & Investment Income &				
Expenditure				
Net Interest cost	239	64	303	327
Total post employment benefit charged to				
the surplus or deficit on the provision of	1,031	3,765	4,796	3,277
services				
Other post employment benefit charged to				
the CI&E Statement				
Remeasurement of the net defined benefit liability comprising:				
Return on plan assets (excluding the amount included in the net interest expense)	1,650	1,442	3,092	(26,286)
Actuarial gains and losses arising on changes in demographic assumptions	(3,333)	(3,545)	(6,878)	252
Actuarial gains and losses arising on changes in financial assumptions	(2,842)	(2,950)	(5,792)	27,506
Other (if applicable)	2,642	(81)	2,561	(1,325)
Total remeasurements recognised in the other comprehensive income	(1,883)	(5,134)	(7,017)	147
Total post-employment benefits charged to the CI&E statement	(852)	(1,369)	(2,221)	3,424

Transactions Relating to Post-employment Benefits

	Adur 2021/22	Joint Committee 2021/22	Total 2021/22	Total 2020/21
Reversal of net charges made to the surplus or deficit on the provision of services for post employment benefits in accordance with the code	£'000s (1,031)	£'000s (3,765)	£'000s (4,796)	£'000s (3,277)
Actual amounts charged against the General Fund balance for pensions in the year: Employer's contributions payable to the scheme Retirement benefits payable to pensioners	1,345 147	1,477 -	2,822 147	2,921 147
Total charged against the General Fund balance	1,492	1,477	2,969	3,068

Pension Assets and Liabilities

	Local Government Pension Scheme						
Pensions Assets and Liabilities Recognised in		2021/22			2020/21		
the Balance Sheet	Adur	Joint C'ttee	Total	Adur	Joint C'ttee	Total	
Present value of the defined benefit obligation	£'000 (83,916)	£'000 (61,408)	£'000 (145,324)	£'000 (88,141)	£'000 (63,543)	£'000 (151,684	
Fair value of plan assets	73,635	62,273	135,908	75,516	61,562	137,078	
Net liability arising from defined benefit obligation	(10,281)	865	(9,416)	(12,625)	(1,981)	(14,606)	

	Local Government Pension Scheme						
Reconciliation of the Movements in the Fair Value of Scheme (Plan) Assets		2021/22			2020/21		
		Joint C'ttee	Total	Adur	Joint C'ttee	Total	
Opening fair value of scheme assets	75,516	61,562	137,078	61,344	47,524	108,868	
Interest income	1,449	1,273	2,722	1,389	1,106	2,495	
Remeasurement gain / (loss):							
The return on plan assets, excluding the amount included in the net interest expense	(1,650)	(1,442)	(3,092)	14,637	11,649	26,286	
Other	638	(407)	231		-	-	
Contributions from employer	1,492	1,477	2,969	1,591	1,477	3,068	
Contributions from employees into the scheme	103	520	623	120	493	613	
Benefits paid	(3,913)	(710)	(4,623)	(3,566)	(686)	(4,252)	
Rounding adjustment	-		-	1	(1)	-	
Closing fair value of scheme assets	73,635	62,273	135,908	75,516	61,562	137,078	

	Funded Liabilities : LGPS						
Reconciliation of present value of the scheme liabilities (defined benefit obligation)		2021/22			2020/21		
		Joint C'ttee	Total	Adur	Joint C'ttee	Total	
	£'000	£'000	£'000	£'000	£'000	£'000	
Opening Balance at 1st April	(88,141)	(63,543)	(151,684)	(77,805)	(45,313)	(123,118)	
Current service cost	(792)	(3,643)	(4,435)	(620)	(2,330)	(2,950)	
Interest cost	(1,688)	(1,337)	(3,025)	(1,756)	(1,066)	(2,822)	
Contributions from scheme members	(103)	(520)	(623)	(120)	(493)	(613)	
Remeasurement (gains) and losses:					-	-	
Actuarial gains / losses arising from changes in demographic assumptions	3,333	3,545	6,878	(168)	(84)	(252)	
Actuarial gains / losses arising from changes in	2,842	2,950	5,792	(12,151)	(15,355)	(27,506)	
financial assumptions Other experience	(3,280)	488	(2,792)	913	412	1,325	
Past service cost		(58)	(58)	-	-	-	
Benefits paid	3,913	710	4,623	3,566	686	4,252	
Liabilities extinguished on settlements			-	-	-	-	
Closing balance 31st March	(83,916)	(61,408)	(145,324)	(88,141)	(63,543)	(151,684)	

The scheme assets listed below are valued at bid value.

Local Government Pension	Fair value of scheme assets					
Scheme assets comprised		2021/22				
(quoted prices are in active markets)	Adur	Joint Committee	Total	Adur	Joint Committee	Total
	£'000	£'000	£'000	£'000	£'000	£'000
Ocale and coale and coalenta	205 =	221.0	400 =	0.040.0	0.700.0	0.077.0
Cash and cash equivalents	265.7	224.0	489.7	3,348.0	2,729.3	6,077.3
Equity instruments: Consumer				7,845.1	6,395.4	14,240.5
Manufacturing				4,408.3	3,593.7	8,002.0
Energy and Utilities	_	_	_	1,156.7	943.0	2,099.7
Financial Institutions	_	-	_	6,841.8	5,577.5	12,419.3
Health and Care	_	-	_	5,050.1	4,116.9	9,167.0
Information Technology	_	_	_	10,480.1	8,543.5	19,023.6
Other	_	-	_	2,502.5		4,542.6
Sub-total equity	0.0	0.0	0.0	38,284.6	31,210.1	69,494.7
Debt Securities:				·	ŕ	ŕ
UK Government	-	-	-	959.0	781.8	1,740.8
Investment Funds and Unit						
Trusts:						
Bonds	25,452.4	21,525.0	46,977.4	25,412.4	20,716.2	46,128.6
Equities	34,456.1	29,140.0	63,596.1	-	-	-
Property:						
UK Property	-	-	-	-	-	-
Overseas Property	-	-	-	1	-	-
Private equity	-	-	-	-	-	-
				1 101 5	202.4	0.450.0
Other investment funds	-	-	-	1,184.5	966.1	2,150.6
Total assets in active markets Local Government Pension	60,174.2	50,889.0	111,063.2	69,188.5	56,403.5	125,592.0
Scheme assets comprised		Joint			Joint	
(quoted prices are not in	Adur	Committee	Total	Adur	Committee	Total
active markets)		Committee			Committee	
aouvo marnoto,	£'000	£'000	£'000	£'000	£'000	£'000
Private Equity:						
All	1,504.6	1,272.0	2,776.6	1,203.2	980.8	2,184.0
Real Estate:		,		,		,
UK Property	7,186.1	6,077.0	13,263.1	5,124.3	4,177.4	9,301.7
Investment Funds and Unit	,,,,,,,,,	5,50	. 5,255.1	5, . = 1.0	.,	2,30
Trusts						
Infrastructure	3,165.3	2,677.0	5,842.3	_	_	_
Other	1,604.8	1,358.0	2,962.8	_	_	_
- -	7,001.0	1,555.0	_,002.0			
Total assets - not in active markets	13,460.8	11,384.0	24,844.8	6,327.5	5,158.2	11,485.7
Total assets	73,635.0	62,273.0	135,908.0	75,516.0	61,561.7	137,077.7
		,	,	,		· ·

Basis for Estimating Assets and Liabilities:

Liabilities have been assessed on an actuarial basis using the projected unit credit method, an estimate of the pensions that will be payable in future years dependent on assumptions about mortality rates, salary levels, etc. Both the Local Government Pension Scheme and discretionary benefits liabilities have been estimated by Hymans Robertson, an independent firm of actuaries, estimates for the County Council Fund being based on the latest full valuation of the scheme as at 31st March, 2022.

The significant assumptions used by the actuary have been:

	Local Government Pension Scheme		
	2021/22 2020/21		
Mortality assumptions			
Current pensioners:			
Male	22.3 years	22.1 years	
Female	24.7 years	24.4 years	
Future pensioners:			
Male	23.2 years	23.1 years	
Female	26.5 years	26.1 years	
Rate of inflation			
Rate of increase in salaries	4.80%	3.35%	
Rate of increase in pensions	3.30%	2.85%	
Rate for discounting scheme liabilities	2.70%	1.95%	

The estimation of the defined benefit obligation is sensitive to the actuarial assumptions set out in the table above. The sensitivity analyses below have been determined based on reasonably possible changes of the assumptions occurring at the end of the reporting period and assumes for each change that the assumption analysed changes while all other assumptions remain constant. The assumptions for longevity, for example, assume that life expectancy increases or decreases for men and women. In practice, this is unlikely to occur, and changes in some of the assumptions may be interrelated. The estimations in the sensitivity analysis have been assessed on an actuarial basis using the projected unit credit method. The methods and types of assumptions used in preparing the sensitivity analysis below did not change from those used in the previous period.

Change in assumptions at 31st March 2022	Approximate % increase to Employer Liability	Approximate monetary amount (£000)
0.1% decrease in Real Discount Code	1%	987
1 year increase in member life expectancy	4%	3,357
0.1% increase in Salary Increase Rate	0%	16
0.1% increase in the Pension Increase Rate	1%	964

Included within the actuary assumptions is the potential impact to the Council of the ongoing legal case concerning alleged age discrimination in the administration of public sector pension schemes at a national level. The Court of Appeal has issued a decision regarding transitional arrangements for the benefit changes. The ruling has implications for the Local Government Pension Scheme and Firefighters Pension Scheme since similar reforms have been implemented by these schemes.

The outcome for the employer liabilities is not clear, since the Government may appeal and timescales for resolution may be lengthy. Any remediation process, including cost cap considerations, may also affect the resolution, and so the financial impact at an overall scheme level cannot be estimated at this time. Should an obligation arise, any increase in current or past service costs may affect employer pension contributions in future years, potentially as part of a deficit recovery plan.

Impact on the Council's Cash Flow: The Council anticipates paying £1,257,000 contributions to the scheme in 2022/23 and approximately £1,346,000 contributions to the Adur-Worthing Joint Services scheme (40% share).

NOTE 39: HERITAGE ASSETS NOT REPORTED IN THE BALANCE SHEET

The following assets are not reported in the Balance Sheet because information on the cost or value of these assets is not available due to the lack of comparative information and the unique nature of these assets; the cost of obtaining a valuation would not be commensurate with the benefits to the users of the financial statements.

Buckingham Park House Ruin: Comprises the remains of an old listed building situated in Buckingham Park - a valuation has not been obtained due to the unique nature of this asset.

Buckingham Farm Dovecote: This is a listed building situated on an open space which old records indicate was transferred to the Council in about 1974. No valuation is available due to the unique nature of the asset.

War Memorial, adjacent to St. Mary's Church, Shoreham: The Council does not hold cost information on this monument and the cultural significance of this monument cannot be valued.

NOTE 40: TRUST FUNDS

The Council acts as a trustee for two Charities; Adur Recreation Ground (271495) and The Green (290683). In both cases the land was gifted to the Council to maintain, and any income generated is offset against the cost of this maintenance.

NOTE 41: JOINT BUDGETS

All Services (except for services relating to the Housing Revenue Account) that can operate as a shared service have now moved across to the Joint Strategic Committee. The Joint Strategic Committee accounts are proportionately consolidated into the Council's financial statements.

	Gross Expenditure 2021/22	Gross Income 2021/22	Net Expenditure 2021/22
	£'000	£'000	£'000
NET EXPENDITURE ON SERVICES			
Net Cost Of General Fund Services	23,493	(4,457)	19,036
Holding Accounts	11,042	(667)	10,375
NET COST OF SERVICES	34,535	(5,124)	29,411
Funded by:			
Financing Investment and expenditure			617
Adur District Council			(9,893)
Worthing Borough Council			(14,416)
(Surplus) or deficit on provision of services			5,719
Remeasurement of the net defined pension benefit liability			(12,834)
Other Comprehensive Income & Expenditure			(12,834)
Total Comprehensive Income & Expenditure			(7,115)

HOUSING REVENUE ACCOUNT (HRA) COMPREHENSIVE INCOME AND EXPENDITURE STATEMENT

	HRA	2021		2020	
	Note	Net Expenditure		Net Exp	enditure
INCOME		£'000	£'000	£'000	£'000
Dwelling rents		(12,127)		(12,005)	
Non-dwelling rents		(540)		(552)	
Charges for services and facilities		(1,264)		(864)	
Contributions towards expenditure		(111)		-	
Total Income			(14,042)		(13,421)
EXPENDITURE					
Repairs and maintenance		4,121		3,597	
Supervision and management		3,473		2,901	
Rents, rates, taxes and other charges		96		65	
Depreciation	5&9	3,109		4,079	
Revaluation and impairment of	10	3,175		(2)	
non-current assets	10				
Movement in the allowance for bad debts		132		(44)	
Total Expenditure			14,106		10,596
Net (Income) / Cost of HRA Services as included in the whole authority CI&E Statement			64		(2,825)
HRA services share of Corporate and Democratic Core			454		563
Net (Income) / Cost of HRA Services			518		(2,262)
HRA share of the operating income and expenditure included in the CI&E Statement					
(Gain) or loss on sale of HRA non-current assets	1	(996)		(139)	
Derecognition of assets	1	1,351		1,683	
Interest payable and similar charges		2,225		2,197	
HRA Interest and Investment income		(22)		(29)	
Net interest on the net defined benefit					
liability (asset)		223		330	
Capital grants and contributions		(2,001)		(2,366)	
receivable			700	,	4.670
Deficit / (cumplus) for the year on LIDA			780		1,676
Deficit / (surplus) for the year on HRA Services			1,298		(586)

HOUSING REVENUE ACCOUNT (HRA) NOTES

COMPREHENSIVE INCOME AND EXPENDITURE STATEMENT

The HRA Income and Expenditure Statement above shows the economic cost in the year of providing housing services in accordance with generally accepted accounting practices, rather than the amount to be funded from rents and government grants. Authorities charge rents to cover expenditure in accordance with regulations, this may be different from the accounting cost.

STATEMENT OF MOVEMENT ON THE HRA BALANCE

The increase or decrease in the HRA Balance in the year, on the basis of which rents are raised, is shown in the movement on the HRA Statement, as follows:

Statement of Movement on the HRA Balance	2021/22	2020/21
	£'000s	£'000s
Balance on the HRA at the end of the previous reporting period	(349)	(1,013)
Surplus or (deficit) for the year on the HRA Income and Expenditure Account	1,298	(586)
Adjustments between accounting basis and funding basis under statute	(1,495)	1,250
Net (Increase) or Decrease before transfers to reserves	(197)	664
Net transfers to or (from) Earmarked Reserves		
Contribution from the New Development & Acquisition Reserve	(1,288)	-
Transfer to/(from) HRA Business Improvement Reserve	(18)	-
Total net transfers to/from earmarked reserves	(1,306)	-
Balance on the HRA at the end of the current reporting period	(1,852)	(349)

The Statement of Movement on the HRA Balance reconciles the reported surplus or deficit for the year shown on the Comprehensive Income and Expenditure Statement with the HRA balance at the end of the year, and is calculated in accordance with the Local Government and Housing Act 1989.

Part of the reconciliation includes adjustments between accounting basis and funding basis under statute to ensure that the HRA balance is determined in accordance with proper practices. These adjustments are disclosed in Note 1.

NOTE 1: STATEMENT OF MOVEMENT ON HOUSING REVENUE ACCOUNT

	2021/22	2020/21
	£'000s	£'000s
Items included in the HRA Income and Expenditure Account		
but excluded from the movement on HRA statement for the		
year.		
Gain or loss on sale of HRA non-current assets	996	139
Derecognition of assets	(1,351)	(1,683)
HRA share of contributions to or from the Pensions Reserve	34	426
Transfers to/(from) Capital Adjustment Account	(6,284)	(4,077)
Voluntary Provision for Repayment of Debt	-	-
Transfers to/(from) Major Repair Reserve	3,109	4,079
	(3,496)	(1,116)
Amounts not included in the Income and Expenditure		
Account, but required by statute to be included when		
determining the Movement on the Housing Revenue		
Account for the year		
Amortisation of Premiums	-	-
Capital grants and contributions repayable	1,704	653
Capital grants unapplied	297	1,713
Capital expenditure funded by the HRA	-	-
Net additional amount required to be debited or (credited) to the Housing Revenue Account balance for the year.	(1,495)	1,250

NOTE 2: NUMBER OF TYPES OF DWELLING IN THE HOUSING STOCK

	31st March 2022	31st March 2021
	Number	Number
Houses	990	996
Bungalows	168	169
Flats	1,359	1,372
TOTAL DWELLINGS	2,517	2,537

The Authority recognised the following assets as held for sale during 2021/22:

 17 Council Dwellings being sold under 'Right to Buy' Regulations were reclassified as held for sale.

16 sales of 'Right to Buy' Council Dwellings completed in 2021/22.

NOTE 3: TOTAL BALANCE SHEET VALUE OF LAND, HOUSES AND OTHER PROPERTY WITHIN THE HRA

	31st March 2022	31st March 2021
	£'000s	£'000s
Council Dwellings	217,107	198,286
Other Land and Buildings	6,742	6,268
Infrastructure	20	21
Assets Under Construction	1,141	6,729
Total Balance Sheet Value of Land, Houses and the Other Property	225,010	211,304

NOTE 4: VACANT POSSESSION VALUE OF DWELLINGS WITHIN THE HRA

	2021/22	
	£	£
Vacant Possession Value of Dwellings within the HRA	657,901	600,866

The vacant possession value and Balance Sheet value of dwellings within the HRA show the economic cost of providing council housing at less than market rents.

NOTE 5: MOVEMENTS ON THE MAJOR REPAIRS RESERVE

	2021/22	2020/21
	£'000s	£'000s
Balance at 1st April	7,467	5,349
Capital expenditure funded from Major Repairs Reserve	(2,511)	(1,961)
Statutory provision equal to the annual depreciation charges to finance future capital expenditure or borrowing	3,109	4,079
Transfer from the MRR to abate the depreciation charge to the value of the Notional Major Repairs Allowance	-	-
Balance of Major Repairs Reserve at 31st March	8,065	7,467

From 2017/18 contributions made to the Major Repairs Reserve are equivalent to the depreciation charge made. This is a cash backed reserve that can be used to fund capital expenditure or repay debt.

NOTE 6: HRA DISCRETIONARY ASSISTANCE FUND

The Discretionary Assistance Fund was established in 2013/14 for the purpose of providing temporary financial assistance to tenants who may require support that is not otherwise available. The primary purpose is intended for home improvements or repairs that are the responsibility of the tenant, although other purposes may be considered when mutually beneficial.

Discretionary Assistance Fund	2021/22	2020/21
	£'000s	£'000s
Balance at 1st April	116	116
Expenditure in the year	-	-
BALANCE AT 31ST MARCH	116	116

NOTE 7: CAPITAL EXPENDITURE AND FINANCING WITHIN THE HRA

	2021/22	2020/21
EXPENDITURE	£'000s	£'000s
Council Dwellings	3,174	1,961
Other Properties	3	4
Assets Under Construction	3,829	3,221
TOTAL CAPITAL EXPENDITURE	7,006	5,186
FINANCING		
Capital Grants and Contributions	3,275	653
HRA usable Capital Receipts	1,009	1,275
Borrowing	211	1,297
Major Repairs Reserve	2,511	1,961
TOTAL CAPITAL EXPENDITURE FINANCED	7,006	5,186

NOTE 8: CAPITAL RECEIPTS

	2021/22	2020/21
Capital Receipts from the disposal of HRA property	£'000s	£'000s
Sale of Council Dwellings	2,226	445
Less Administration Costs	(19)	(7)
Lease Extensions	7	9
Mortgage Receipts received from previous years sale of		
Council Dwellings	_	-
	2,214	447
Retained for capital investment	1,856	128
Paid to central government	358	319
	2,214	447

NOTE 9: DEPRECIATION FOR THE LAND, HOUSES, OTHER PROPERTY, EQUIPMENT AND INTANGIBLE ASSETS WITHIN THE HRA IN YEAR

	2021/22	2020/21
	£'000s	£'000s
Council Dwellings	2,991	3,955
Other Land and Buildings	76	73
Infrastructure	1	1
Equipment	25	33
Intangible Assets	16	17
TOTAL DEPRECIATION IN YEAR	3,109	4,079

NOTE 10: REVALUATION

In 2021/22 the revaluation of the Housing Revenue Account dwellings by external valuers at 1st April, 2021 resulted in an decrease in the Authorities housing stock value by £3.8m. This was due to a lower increase in market values during 2020/21 than originally estimated at 31st March 2021. At 31st March 2022 the external valuers advised that residential properties had risen by 12.5% during the financial year and this increase has been reflected in the Authority's HRA.

Revaluations of Council dwellings in 2021/22 totalled £19.875m. £23.052m was added to the HRA Revaluation Reserve and a downward revaluation of £3.175m was included in the HRA income and expenditure account. Revaluations in 2021/22 for HRA other land and property totalled £549,008; £544,968 was added to the Revaluation Reserve and £4,040 was included in the HRA income and expenditure account.

NOTE 11: HRA SHARE OF CONTRIBUTIONS TO OR FROM THE PENSION RESERVE

Under the provisions of IAS19, £223,100 has been debited to the Housing Revenue Account in respect of the portion/share of contributions allocated to the Pension Reserve.

NOTE 12: RENT ARREARS

	31st March 2022	31st March 2021
	£'000s	£'000s
Gross arrears as at 31st March	1,128	916
Bad Debt provision for uncollectible debts	537	444

COLLECTION FUND INCOME AND EXPENDITURE ACCOUNT FOR THE YEAR ENDED 31st March 2022

These accounts represent the transactions of the Collection Fund which is a statutory fund separate from the General Fund of the Council. The Collection Fund accounts independently for income relating to council tax and business rates on behalf of those bodies (including the Council's own General Fund) for whom the income has been realised. Administration costs are borne by the General Fund.

Adur District Council							
COLLECTION FUND - COUNCIL TAX AND BUSINESS RATES							
		2021/22		2020/21			
	Business Rates	Council Tax	TOTAL	Business Rates	Council Tax	TOTAL	
INCOME (A)	£'000	£'000	£'000	£'000	£'000	£'000	
Council Tax Receivable	-	44,152	44,152	-	41,588	41,588	
Business Rates Receivable	15,524	-	15,524	9,717	-	9,717	
TOTAL INCOME (C) = (A+B)	15,524	44,152	59,676	9,717	41,588	51,305	
EXPENDITURE (D)							
Contribution From Previous Year Surplus / Deficit (-)							
Central Government	(4,786)	-	(4,786)	(286)	-	(286)	
Adur District Council	(3,829)	(56)	(3,885)	(229)	(9)	(238)	
West Sussex County Council	(1,125)	(261)	(1,386)	(663)	(39)	(702)	
Sx Police & Crime Commissioner	-	(36)	(36)	-	(5)	(5)	
	(9,740)	(353)	(10,093)	(1,178)	(53)	(1,231)	
Precepts, Demands & Shares (E)							
Central Government	9,292	-	9,292	9,135	-	9,135	
Adur District Council:	7,434	-	7,434	7,307	-	7,307	
Adur DC (Excl. Parish Precept)	-	6,612	6,612	-	6,529	6,529	
Lancing Parish Council	-	332	332	-	322	322	
Sompting Parish Council	-	103	103	-	93	93	
West Sussex County Council	1,859	32,073	33,932	1,827	30,762	32,589	
Sussex Police and Crime Commissioner	-	4,563	4,563	-	4,274	4,274	
	18,585	43,683	62,268	18,269	41,980	60,249	
Charges to Collection Fund (F)							
Less: Write off of uncollectable amounts	83	(8)	75	18	8	26	
Less: Inc / Dec (-) in Bad Debt Provision	(2)	117	115	114	402	516	
Less: Inc / Dec (-) in Provision for	(520)	-	(520)	1,048	-	1,048	
Appeals Less: Cost of Collection	84		84	84		Ω./	
Less. Cost of Collection		-				84	
	(355)	109	(246)	1,264		1,674	
TOTAL EXPENDITURE (G) = (D+E+F)	8,490	43,439	51,929	18,355	42,337	60,692	
Sur. / Def. (-) arising during the year (C-G)	7,034	713	7,747	(8,638)	(749)	(9,387)	
Surplus / Deficit (-) b/fwd. 01.04.21	(10,153)	(1,083)	(11,236)	(1,515)	(334)	(1,849)	
Surplus / Deficit (-) c/fwd. 31.03.22	(3,119)	(370)	(3,489)	(10,153)	(1,083)	(11,236)	

NOTES TO THE COLLECTION FUND INCOME AND EXPENDITURE ACCOUNT

NOTE 1: COUNCIL TAX

Council Tax income is based on the value in 1991 of residential properties, which are classified into eight valuation bands, including a variant on Band A in respect of disabled relief. The total numbers of properties in each band are adjusted and then converted to a Band D equivalent, which when totalled and adjusted for valuation changes and losses on collection, forms the Council's tax base. The Council Tax Base for 2021/22 was 21,232.8 band D equivalents.

Individual charges per dwelling are calculated by dividing the total budget requirement of West Sussex County Council, the Sussex Police and Crime Commissioner and Adur District Council by the Council Tax Base calculated above.

	Demand	Council	Average Band D
	or Precept	Tax	Council Tax
	£	Base	£
West Sussex County Council	£32,073,418.37	21,232.8	214.91
Sussex Police & Crime Commissioner	£4,563,141.05	21,232.8	
Adur District Council	£7,046,456.00	21,232.8	

NOTE 2: BUSINESS RATES

For 2021/22, the authority participated in the West Sussex County Council Business Rates Pool. The pool consists of Adur District Council, Mid Sussex District Council, Arun District Council, and West Sussex County Council. The levy for 2021/22 was paid into the West Sussex County Council Pool and used to fund economic regeneration initiatives throughout the County area. Without the Pool, the levy would be paid to MHCLG and not retained for the benefit of the residents of West Sussex.

The funds generated by the Pool are used to fund projects which promote economic regeneration projects, contributions to the Local Economic Partnerships (LEPS) and other invest to save initiatives. The levy payment is shown within the Comprehensive Income and Expenditure Statement.

Business rates are collected by the Council from local businesses using a uniform rate supplied by the Government for the Country as a whole which was 49.9p in 2021/22 (49.9p in 2020/21) and local rateable values. The total non-domestic rateable value at the end of the year for the district was £46.2m (£46.3m in 2020/21).

NOTE 3: BAD AND DOUBTFUL DEBTS

A requirement of £1,871k and £309k for bad and doubtful debts for Council Tax and Business Rates has been provided for in 2021/22 in line with Adur District Council's accounting policy for maintaining the provision. The comparative bad debt provisions for 2020/21 were £1.727m for Council Tax and £311k for Business Rates.

NOTE 4: APPORTIONMENT OF BALANCES TO MAJOR PRECEPTORS OF COUNCIL TAX

This note shows the apportionment of balances into the parts attributable to the major precepting authorities.

Apportionment of Balances to Major Preceptors				
	West Sussex County Council	Sussex Police & Crime Commissione r	Adur District Council	TOTAL
	£	£	£	£
Apportionment based on 2022/23 demand	73.43%	10.62%	15.95%	100%
Council Tax Arrears	2,620,963	378,900	573,184	3,573,047
Provision for Bad Debts	(1,373,941)	(198,624)	(298,423)	(1,870,988)
Receipt in Advance	(536,179)	(77,513)	(116,459)	(730,151)
(Surplus)/Deficit	271,776	39,288	59,033	370,097
Balance as at 31st March 2022	982,619	142,051	217,336	1,342,006

NOTE 5: APPORTIONMENT OF BUSINESS RATES BALANCES TO MAJOR PRECEPTORS

This note shows the apportionment of balances into the parts attributable to the major precepting authorities. There is an exceptionally large deficit attributable to the expanded reliefs, mainly for retail businesses. This is compensated by section 31 grants from DLUHC which are received in the General fund. See note 11 - Non ring fenced Government grants.

Apportionment of Business Rates Balances to Major Preceptors				
	Department of Communities and Local Govt	West Sussex County Council	Adur District Council	TOTAL
	£	£	£	£
Business Rates Arrears	97,390	19,478	77,912	194,780
Provision for Bad Debts	(154,540)	(30,908)	(123,632)	(309,079)
Provision for Appeals	(2,519,633)	(503,927)	(2,015,706)	(5,039,266)
RV List Amendments	2,261,326	452,265	1,809,060	4,522,651
Receipt in Advance	(150,948)	(30,190)	(120,759)	(301,897)
(Surplus)/Deficit	1,559,628	311,926	1,247,702	3,119,255
Balance as at 31st March 2022	1,093,223	218,644	874,577	2,186,444

SCOPE OF RESPONSIBILITY

Adur District Council is responsible for ensuring that its business is conducted in accordance with the law and proper standards, and that public money is safeguarded and properly accounted for, and used economically, efficiently and effectively. The Council also has a duty under the Local Government Act 1999 to make arrangements to secure continuous improvement in the way in which its functions are exercised, having regard to a combination of economy, efficiency and effectiveness.

The Council has approved and adopted a code of corporate governance, which is consistent with the principles of the CIPFA/SOLACE Framework Delivering Good Governance in Local Government 2016 (the Framework). The Framework expects that local authorities will put in place proper arrangements for the governance of their affairs and which facilitate the effective exercise of functions and ensures that the responsibilities set out above are met.

At least once a year, Local Authorities are statutorily required to review their governance arrangements. The preparation and publication of an Annual Governance Statement in accordance with the Framework fulfils this requirement.

A copy of the code is on our website at www.adur-worthing.gov.uk or can be obtained from the Council. This statement explains how Adur District Council has complied with the code and also meets the requirements of regulation 6 of the Accounts and Audit Regulations 2015 in relation to the publication of a statement on internal control.

THE PURPOSE OF THE GOVERNANCE FRAMEWORK

The governance framework comprises the systems and processes, and culture and values, by which the Council is directed and controlled and its activities through which it accounts to, engages with and leads the community. It enables the Council to monitor the achievement of its strategic objectives and to consider whether those objectives have led to the delivery of appropriate, cost-effective services.

The system of internal control is a significant part of that framework and is designed to manage risk to a reasonable level. It cannot eliminate all risk of failure to achieve policies, aims and objectives and can therefore only provide reasonable and not absolute assurance of effectiveness. The system of internal control is based on an ongoing process designed to identify and prioritise the risks to the achievement of the Council's policies, aims and objectives, to evaluate the likelihood of those risks being realised and the impact should they be realised, and to manage them efficiently, effectively and economically.

The governance framework has been in place at the Council for the financial year ended 31st March 2022 and up to the date of approval of the statement of accounts.

THE GOVERNANCE FRAMEWORK

The key elements of the systems and processes that comprise the Council's governance arrangements are summarised below:

Key elements of the Council's Governance Framework

Council, Executive and Leader

- Provides leadership and develops the Councils vision of its purpose and intended outcome for residents and service users.
- Develops the vision into objectives for the Council and its partnerships

Decision making

- All decisions are made in the open
- Decisions are recorded on the Council website
- The scheme of delegations which details the decision making arrangements is regularly updated
- The Monitoring Officer ensures that all decisions made comply with relevant laws and regulations

Risk Management

- Risk registers identify both operational and strategic risks
- Key risks and opportunities are considered by the Corporate Leadership Team every quarter
- Risks and opportunities are reported to the Joint Governance Committee every quarter and inform the work of the internal audit team

Scrutiny and Review

- The Joint Overview and Scrutiny Committee reviews Council policy and can challenge the decisions made.
- The Joint Governance Committee undertakes all of the core functions of an audit committee.
- The Joint Governance Committee is responsible for review and approving the Councils Governance arrangements and undertakes the role of a Standards Committee ensuring that members comply with the Code of Conduct

Corporate Leadership Team

- The Council's Corporate Leadership Team comprises of the Chief Executive and three Directors who are responsible for the delivery of the Councils aims and objectives
- The head of paid service is the Chief Executive who is responsible for all Council Staff and leading an effective Corporate Leadership Team.
- CLT seeks advice from the Council's Chief Financial Officer who is responsible for safeguarding the Council's financial position
- CLT seeks advice from the Monitoring Officer who is the Head of Legal Services.
 They are responsible for enduring legality and promoting high standards of public conduct.

The operation of this authority's governance framework is described in the sections below. This sets out how the Council has complied with the seven principles set out in the Framework during 2021/22.

THE OPERATION OF THE GOVERNANCE FRAMEWORK

The governance framework gives the Members and the Organisation, in a number of ways, the confidence and certainty that what needs to be done is being done. The chart below provides a high level overview of the Council's key responsibilities, how they are met and the means by which assurance is delivered.

WHAT WE NEED TO DO	HOW WE DO IT
Principle A Behaving with integrity, demonstrating strong commitment to ethical values, and respecting the rule of law	 The Constitution The Monitoring Officer Section 151 Officer Codes of conduct Whistleblowing Policy Bribery Act 2010 policy guidance Corporate anti-fraud work Procurement Strategy
Principle B Ensuring openness and comprehensive stakeholder engagement	 Consultations Terms of reference for partnerships Freedom of information requests Complaints procedure
Principle C Defining outcomes in terms of sustainable economic, social, and environmental benefits	 Organisational goals Service planning Performance Management Community Strategy Procurement Strategy
Principle D Determining the interventions necessary to optimise the achievement of the intended outcomes	 Service planning Performance Management Options appraisals Whole life costing Equalities Impact Assessments
Principle E Developing the Council's capability, including the capability of its leadership and the individuals within it	 Robust interview and selection process Training and development Workforce planning Succession planning Performance development reviews Talent management HR Policies & procedures
Principle F Managing risks and performance through robust internal control and strong public financial management	 Effective member scrutiny function Financial management and MTFP Corporate risk register Annual audit plan Information Security policies Compliance with the requirements of the Public Service Network (PSN)
Principle G Implementing good practices in transparency reporting and audit to deliver effective accountability	 Reports are held on the website Annual audited financial statements are publically available Annual Governance Statement Effective Internal Audit Service

THE OPERATION OF THE GOVERNANCE FRAMEWORK

HOW WE KNOW WHAT NEEDS TO BE DONE IS BEING DONE

Joint Governance Committee function and self-assessment; Corporate Governance Group; Scrutiny Reviews; Review of progress made in addressing issues; Performance monitoring; Review of compliance with corporate governance controls; Review of accounts; Employee opinion surveys; Internal audits and external audits; Inspections and recommendations made by external agencies.

The following sections look at how the Council delivers governance principles in more detail:

A. BEHAVING WITH INTEGRITY, DEMONSTRATING STRONG COMMITMENT TO ETHICAL VALUES, AND RESPECTING THE RULE OF LAW

The Constitution

The constitution sets out how the Council operates; the roles and responsibilities of members, officers and the scrutiny and review functions; how decisions are made; and the procedures that are followed to ensure that these are efficient, transparent and accountable to local people. Although there is no longer a statutory requirement, this Council continues with this arrangement internally; and regularly reviews and updates the constitution to ensure it reflects current practice. As well as working together as a single organisation and with our neighbour Worthing borough Council, members and officers continue to improve their working relations with other organisations, both locally and sub-nationally, to achieve a common purpose of improved efficiency and effectiveness.

The Monitoring Officer

The Monitoring Officer is a statutory function and ensures that the Council, its officers, and its elected members, maintain the highest standards of conduct in all they do. The Monitoring Officer ensures that the Council is compliant with laws and regulations, as well as internal policies and procedures. She is also responsible for matters relating to the conduct of Councillors and Officers, and for monitoring and reviewing the operation of the Council's Constitution.

Section 151 Officer

Whilst all Council Members and Officers have a general financial responsibility, the s151 of the Local Government Act 1972 specifies that one Officer in particular must be responsible for the financial administration of the organisation and that this Officer must be CCAB qualified. This is typically the highest ranking qualified finance officer and in this Council this is Sarah Gobey, who is also the Chief Financial Officer.

THE OPERATION OF THE GOVERNANCE FRAMEWORK

A. BEHAVING WITH INTEGRITY, DEMONSTRATING STRONG COMMITMENT TO ETHICAL VALUES, AND RESPECTING THE RULE OF LAW

Codes of Conduct

Codes of Conduct exist for both staff and members.

All Councillors have to keep to a Code of Conduct to ensure that they maintain the high ethical standards the public expect from them. If a complainant reveals that a potential breach of this Code has taken place, Adur District Council or Worthing Borough Council may refer the allegations for investigation or decide to take other action.

On joining the Council, Officers are provided with a contract outlining the terms and conditions of their appointment. All staff must declare any financial interests, gifts or hospitality on a public register. Additionally, members are expected to declare any interests at the start of every meeting that they attend in accordance with Standing Orders. Members and officers are required to comply with approved policies.

Whistleblowing

The Council is committed to achieving the highest possible standards of openness and accountability in all of its practices. The Council's Whistleblowing policy (revised in 2018) http://awintranet/media/media.125134.en.pdf sets out the options and associated procedures for Council staff to raise concerns about potentially illegal, unethical or immoral practice and summarises expectations around handling the matter.

Anti-fraud, bribery and corruption

The Council is committed to protecting any funds and property to which it has been entrusted and expects the highest standards of conduct from Members and Officers regarding the administration of financial affairs.

The Councils have a Corporate Anti-Fraud Team which acts to minimise the risk of fraud, bribery, corruption and dishonesty and recommends procedures for dealing with actual or expected fraud. The Council has an approved Counter Fraud Policy and Strategy Statement which can be found on the internet at https://www.adur-worthing.gov.uk/media/Media.167176.smxx.pdf

Guidance and policies for staff on the Bribery Act 2010 and the Prevention of Money Laundering are found on the intranet.

THE OPERATION OF THE GOVERNANCE FRAMEWORK

B. ENSURING OPENNESS AND COMPREHENSIVE STAKEHOLDER ENGAGEMENT

Transparency

The Council and its decisions are open and accessible to the community, service users, partners and its staff.

All reports requiring a decision are considered by appropriately qualified legal, and finance staff with expertise in the particular function area before they are progressed to the relevant Committee or group. This Council wants to ensure that equality considerations are embedded in the decision-making and applied to everything the Council does. To meet this responsibility, equality impact assessments are carried out on all major council services, functions, projects and policies in order to better understand whether they impact on people who are protected under the Equality Act 2010 in order to genuinely influence decision making.

All reports and details of decisions made can be found on the Council's website at https://www.adur-worthing.gov.uk/meetings-and-decisions/

Freedom of Information enquiries

The Freedom of Information Act 2000 (FoI) gives anyone the right to ask for any information held by a public authority, which includes this Council, subject only to the need to preserve confidentiality in those specific circumstances where it is proper and appropriate to do so.

Engagement and communication

It is recognised that people need information about what decisions are being taken locally, and how public money is being spent in order to hold the council to account for the services they provide. The views of customers are at the heart of the council's service delivery arrangements.

Adur and Worthing Councils have developed a Consultation Policy which can be found at About consultation in Adur & Worthing - Adur & Worthing Councils which reflects the council's ambition to enable and empower communities to shape the places within which they live and work, influence formal decision making and make informed choices around the services they receive.

To be effective this policy aims to inspire and support a genuine two-way dialogue with all sections of the community and other stakeholders. There are a number of ways people can get involved and connect with the council. Current consultations can be found on the Councils website at www.adur-worthing.gov.uk. Local people have the option to engage in a dialogue through: social media sites (including Facebook and twitter), petition schemes, stakeholder forums, tenant associations, council meetings (open to the public), and their local Councillor

THE OPERATION OF THE GOVERNANCE FRAMEWORK

B. ENSURING OPENNESS AND COMPREHENSIVE STAKEHOLDER ENGAGEMENT

Consultations

Internally, a consultation toolkit has been developed to guide council staff through the consultation process. The agreed process ensures that engagement activity is relevant, accessible, transparent and responsive. To increase awareness, consultations are proactively promoted. A list of current district-wide consultations is available on the council website.

Complaints

There is a clear and transparent complaints procedure for dealing with complaints. The Council operates a three-stage complaints procedure and promises to acknowledge complaints within 5 working days and respond fully within 10 working days for first-stage complaints, and 15 working days for second-stage complaints. If complainants remain dissatisfied they have the right to refer the matter to the Local Government Ombudsman.

Partnership working

In addition to the partnership between Adur and Worthing (http://www.adur-worthing.gov.uk/about-the-councils/partnership-working/), this Council is involved in a number of different partnerships, at different levels – each with their own set of terms of reference for effective joint working.

C. DEFINING OUTCOMES IN TERMS OF SUSTAINABLE ECONOMIC, SOCIAL, AND ENVIRONMENTAL BENEFITS

Joint Corporate Priorities

The Councils have agreed a plan 'Platforms for our Places - Going Further' that sets out Adur & Worthing Councils' ambition for our places' and our communities' prosperity and wellbeing over three years (2020-22).

The Councils have agreed programmes of work for this period under five themes or 'Platforms' which set out their aspirations for the town.

- Prosperous Places
- Thriving People and Communities
- Tackling Climate Change and Supporting our Natural Environment
- Good Services and New Solutions
- Leadership of Place

Further details of how these priorities will be achieved are included in a programme of work which can be found on the internet at <u>Platforms for our Places: Going further</u>.

THE OPERATION OF THE GOVERNANCE FRAMEWORK

C. DEFINING OUTCOMES IN TERMS OF SUSTAINABLE ECONOMIC, SOCIAL, AND ENVIRONMENTAL BENEFITS

The Council has received regular reports on the progress in delivering the outcomes set out within Platforms for our Places: Going Further.

This has recently been reviewed in the light of the Covid 19 pandemic in the 'And Then' document which amended the priorities. This can be found on the Council's website at <u>"And then..."</u> bouncing back in post pandemic Adur and Worthing. These changed priorities will be monitored as part of the regular report of progress in delivering the Councils' priorities.

A new strategy will be developed during 2022.

Community Strategy

The Waves Ahead Partnership is a strategic partnership for Adur and Worthing. The Partnership, non-statutory since 2010, is made up of key interested parties from the public and private sectors, community, voluntary and faith-based groups and local residents. The aim is to work more effectively through collaboration, adding value to local initiatives, projects and ideas.

Together, partners have produced a collective vision for future which is captured in the Waves Ahead Sustainable Community Strategy. The Strategy has four themes:

- better health and wellbeing for all
- feeling safe and included
- strengthening the local economy and improving job prospects
- a better place to live, work and enjoy, with quality amenities.

This strategy can be found on the internet at http://www.wavesahead.org.uk/.

D. DETERMINING THE INTERVENTIONS NECESSARY TO OPTIMISE THE ACHIEVEMENT OF THE INTENDED OUTCOMES

Service planning and performance management

In order to secure these outcomes for residents and service users, the Council needs to respond to some tough challenges. Through partnership working, increasing income from commercial activity and efficiency savings the Council has made significant savings over the past five years and needs to find a further £2.1m by 2025/26 in a climate of reducing funding from Central Government and rising demand for many of the Councils services. This means that it is important that, whilst we focus on achieving the organisational goal and aspirations, we continue to plan services in detail on an annual basis, focusing on challenges over the coming year but also considering the medium term horizon.

THE OPERATION OF THE GOVERNANCE FRAMEWORK

The Heads of Service are responsible for preparing service plans that include detail on: core business that must be delivered; plans for improvement, development and disinvestment; financial planning; arrangements for addressing key governance issues; key service risks and management/mitigation activity and arrangements for robust performance management within the service.

E. DEVELOPING THE COUNCIL'S CAPABILITY, INCLUDING THE CAPABILITY OF ITS LEADERSHIP AND THE INDIVIDUALS WITHIN IT

Recruitment and induction

The Council operates a robust interview and selection process to ensure that Officers are only appointed if they have the right levels of skills and experience to effectively fulfil their role. If working with children and/or vulnerable adults they will be subject to an enhanced criminal records check prior to appointment. New Officers receive induction which provides information about how the organisation works, policies and health and safety. Newly elected Councillors are required to attend an induction which includes information on: roles and responsibilities; political management and decision-making; financial management and processes; health and safety; information governance; and safeguarding.

Training and development

All Officers are required to complete a number of mandatory e-learning courses including health and safety, equalities and diversity, financial rules, and information governance. Officers and Members have access to a range of IS, technical, soft skills and job specific training courses. Compulsory training is provided for Members who sit on the following committees: Governance, Licensing Committee, and the Planning Committee. Other member-led training is available to Councillors through Democratic Services and Learning and Development. The package of support available gives Members the opportunity to build on existing skills and knowledge in order to carry out their roles effectively.

Performance development and review

All Officers receive regular one to ones with their Manager in order to monitor workload and performance and Managers are required to carry out regular performance development reviews, which seek to identify future training and development needs. Services consider workforce plans as part of the annual business planning process. Our service plans paint a picture of what we want to achieve; workforce planning helps to establish the nature of the workforce needed to deliver that vision, and produce a plan to fill the gaps. This helps to ensure we have the right people, with the right skills, in the right jobs, at the right time.

F. MANAGING RISKS AND PERFORMANCE THROUGH ROBUST INTERNAL CONTROL AND STRONG PUBLIC FINANCIAL MANAGEMENT

Effective scrutiny

The Council operates a Joint Overview and Scrutiny Committee (JOSC) governed by it's own terms of reference. It is important that JOSC acts effectively as one of their key tasks is to review and challenge the policy decisions that are taken by Executive or the Joint Strategic Committee. Topics that are chosen to be 'scrutinised' are looked at in depth by a cross party panel of Councillors. They assess how the Council is performing and see whether they are providing the best possible, cost effective service for people in the area. The JOSC's findings are reported to the Joint Strategic Committee or Executive and may result in changes to the way in which services are delivered.

Financial management

The Chief Financial Officer is responsible for leading the promotion and delivery of good financial management so that public money is safeguarded at all times, ensuring that budgets are agreed in advance and are robust, that value for money is provided by our services, and that the finance function is fit for purpose. She advises on financial matters to both the Executive and full Council and is actively involved in ensuring that the authority's strategic objectives are delivered sustainably in line with long term financial goals. The s151 Officer together with the finance team ensure that new policies or service proposals are costed, financially appraised, fully financed and identifies the key assumptions and financial risks that face the council.

Financial Regulations have recently been revised by the s151 Officer so that the Council can meet all of its responsibilities under various laws. They set the framework on how we manage our financial dealings and are part of our Constitution. They also set the financial standards that will ensure consistency of approach and the controls needed to minimise risks. The s151 Officer has a statutory duty to report any unlawful financial activity or failure to set or keep to a balanced budget. She also has a number of statutory powers in order to allow this role to be carried out, such as the right to insist that the local authority makes sufficient financial provision for the cost of internal audit.

THE OPERATION OF THE GOVERNANCE FRAMEWORK

F. MANAGING RISKS AND PERFORMANCE THROUGH ROBUST INTERNAL CONTROL AND STRONG PUBLIC FINANCIAL MANAGEMENT

Risk management

All significant risks (defined as something that may result in failure in service delivery, significant financial loss, non-achievement of key objectives, damage to health, legal action or reputational damage) must be logged on a Corporate Risk Register, profiled (as high/medium/low), and mitigating measures/assurances must be put in place. These risks are regularly reported to CLT and the Joint Governance Committee.

G. IMPLEMENTING GOOD PRACTICES IN TRANSPARENCY REPORTING AND AUDIT TO DELIVER EFFECTIVE ACCOUNTABILITY

Joint Governance Committee

The Joint Governance Committee has the responsibility for receiving many reports that deal with issues that are key to good governance. The Committee undertakes the core functions of an Audit Committee identified in CIPFA's practical guidance. The group has an agreed set of terms of reference, which sets out their roles and responsibilities of its members.

Internal audit

The Head of Internal audit is a qualified accountant who has full access to senior management and the Joint Governance Committee (which fulfils the role of an audit committee). The audit team is properly resourced. The Council is in compliance with the CIPFA statement on the Role of the Head of Internal Audit (2010).

The Head of Internal Audit provides an independent and objective annual opinion on the effectiveness of internal control, risk management and governance each year. This is carried out by the Internal Audit team in accordance with the Public Sector Internal Audit Standards.

For 2021/22 the Head of Internal Audit's Annual reports state that based on the Internal Audit work undertaken, it is the Head of Internal Audit's opinion that they can provide Satisfactory Assurance that the system of internal control in place at Adur District Council for the year ended 31st March 2022 accords with proper practice, except for the control environment issues as documented in the report which can be found on the Council's website on the agenda for the Joint Governance Committee dated 31st May 2022.

THE OPERATION OF THE GOVERNANCE FRAMEWORK

G. IMPLEMENTING GOOD PRACTICES IN TRANSPARENCY REPORTING AND AUDIT TO DELIVER EFFECTIVE ACCOUNTABILITY

The assurance is broken down further between financial and non-financial systems where the Head of Internal Audit has commented as follows: "Our overall opinion is that internal controls within financial and operational systems operating throughout the year are fundamentally sound.

Annual accounts

The Council publishes full audited accounts each year which are published on the website at: https://www.adur-worthing.gov.uk/about-the-councils/finance/statement-of-accounts/.

REVIEW OF EFFECTIVENESS

Adur District Council has responsibility for conducting, at least annually, a review of the effectiveness of its governance framework including the system of internal control. The review of effectiveness is informed by the work of the executive managers within the Council who have responsibility for the development and maintenance of the governance environment, the Head of Internal Audit's annual report, and also by comments made by relevant stakeholders, the external auditors and other review agencies and inspectorates.

The Council has procedures in place to ensure the maintenance and review of the effectiveness of the governance framework, which includes reports to and reviews by the following:

- the Joint Strategic Committee, Executives, the Joint Governance Committee, and the Joint Overview and Scrutiny Committee.
- internal and external audit
- other explicit review/assurance mechanisms.

We have been advised on the implications of the result of the review of the effectiveness of the governance framework by the Joint Governance Committee, and a plan to address weaknesses and ensure continuous improvement of the system is in place.

The current detailed plan to address any weakness and improve the Council's governance was approved on the 31st May 2022 at the Joint Governance Committee in the report titled 'Annual Governance Statements 2021/22'. This can be found on the Council's intranet using the following link:

https://democracy.adur-worthing.gov.uk/documents/s5268/Item%208%20-%20Annual%20Governance%20Statements%202020_21.pdf

Overall opinion:

It is the opinion of the Council that, with the exception of the issues identified below, the framework is satisfactory. The Council will continue to assess and make improvements to the governance framework.

SIGNIFICANT GOVERNANCE ISSUES

There are two significant governance issues either identified by red status on the Governance Action Plan, or via Corporate Leadership team, or from the Internal Audit Annual Report or via a report from the Monitoring Officer:

i) Housing management procurement, procedures and processes;

The Council identified the need to improve its management of the Housing Service and other key housing management policies and processes such as those governing leaseholder charges following an in depth review. A transformation manager has been employed to support a full review of the programme with an agreed programme of work.

Actions are being taken to improve the service by way of:

- A full transformation planned for the service with an approved two year programme;
- Improvements to the internal control environment to ensure that all works are properly commissioned and paid for;
- A major review of all the inspection regimes;
- A review of the staffing and management of the service;
- A review of the contractual arrangements for the housing repairs service including letting new contracts for services where appropriate;
- A review of all of the policies and procedures relating to service and leaseholder charges:
- A full discovery and review of all Housing Service IT systems;
- Establish an effective and strong resident engagement regime with all parts of the service.

At the end of the transformation programme, internal audit have been commissioned to undertake a review to ensure that all outstanding audit recommendations have been addressed.

Subsequent to Annual Governance Statement report being written the Council undertook a diagnostic review of compliance with Adur Homes housing stock against relevant Housing Standards. This identified a number of areas where the council was not compliant and in February a self referral was made to the Regulator of Social Housing of the breach against 1.1 and 1.2 of the Housing Standards. A regulatory notice was served in May 2023 and the Regulator's decision was accepted in full by the Council.

To address the issues the Council have developed the 'Adur Homes Improvement Plan', phased over a 24 month period the plan sets out clear accountable leadership and delivery, against challenging but realistic timeframes.

ii) ICT Disaster Recovery Plans

The Council has an ICT Disaster Recovery Plan in place, a recent audit has revealed issues with how this plan is being implemented. These audit findings coupled with the recent significant IT outage within the data centre has led to inclusion of this issue within the Annual Governance Report.

Following the IT outage, planned replacement of key infrastructure is being accelerated to protect the Councils digital provision.

There is also a series of audit recommendations in place which the Digital team are now working to address. Progress will be monitored via the regular reporting by the Head of Internal Audit.

OTHER ISSUES

The Governance Action Plan has been updated to deal with any issues brought forward from the 2019 review together with any issues which have been identified during the current review.

Part of the governance requirements as detailed in the 'Statement on the Role of the Chief Financial Officer in Public Services' are that:

- the Chief Financial Officer should be professionally qualified,
- · report directly to the Chief Executive and
- be a member of the leadership team, with a status at least equivalent to other members.

The position within Adur and Worthing Councils does not wholly conform to the above statement. The Section 151 Officer does not report directly to the Chief Executive, but reports to one of the Directors in line with the reporting requirements for all Heads of Service. The Section 151 Officer is not a member of the Council's Corporate Leadership Team and does not have the same status as the other members, but has full access to the Chief Executive via regular meetings and the Corporate Leadership Team where necessary.

The Council complies with all other requirements of the statement.

Covid 19 Emergency

The recent pandemic has required the Council to act swiftly to support the local community. The emergency necessitated the use of urgency powers in 2021/22, which was formally reported to members at the next available meeting of the Joint Strategic Committee in June 2021.

To ensure that our Governance arrangements have remained fit for purpose during this emergency, included in the audit plan are a number of audits that review different aspects of the Council's response to the pandemic.

PROPOSED ACTION

We propose over the coming year to take steps to address the above matters to further enhance our governance arrangements. We are satisfied that these steps will address the need for improvements that were identified in our review of effectiveness and will monitor their implementation and operation as part of our next annual review.

Signed: _____

N. Pali

Signed:

Catherine Howe Chief Executive of Adur & Worthing Councils

Councillor Neil Parkin Leader of the Council Adur District Council



Dated: 27 September 2023

Dated: 27 September 2023

INDEPENDENT AUDITOR'S REPORT TO THE MEMBERS OF ADUR DISTRICT COUNCIL

Opinion

We have audited the financial statements of Adur District Council ('the Council') for the year ended 31 March 2022 under the Local Audit and Accountability Act 2014 (as amended). The financial statements comprise the Movement in Reserves Statement; Comprehensive Income and Expenditure Statement; Balance Sheet; Cash Flow Statement; and the related notes 1 to 41; the Housing Revenue Account Income and Expenditure Statement, the Statement of Movement on the Housing Revenue Account Balance, and the related notes 1 to 12; the Collection Fund Income and Expenditure Account and the related notes 1 to 5.

The financial reporting framework that has been applied in their preparation is applicable law and the CIPFA/LASAAC Code of Practice on Local Authority Accounting in the United Kingdom 2021/22 as amended by the Update to the Code and Specifications for Future Codes for Infrastructure Assets (November 2022).

In our opinion the financial statements:

- give a true and fair view of the financial position of Adur District Council as at 31 March 2022 and of its expenditure and income for the year then ended; and
- have been prepared properly in accordance with the CIPFA/LASAAC Code of Practice on Local Authority Accounting in the United Kingdom 2021/22 as amended by the Update to the Code and Specifications for Future Codes for Infrastructure Assets (November 2022).

Basis for opinion

We conducted our audit in accordance with International Standards on Auditing (UK) (ISAs (UK)) and applicable law. Our responsibilities under those standards are further described in the Auditor's responsibilities for the audit of the financial statements section of our report. We are independent of the Council in accordance with the ethical requirements that are relevant to our audit of the financial statements in the UK, including the FRC's Ethical Standard and the Comptroller and Auditor General's AGN01, and we have fulfilled our other ethical responsibilities in accordance with these requirements.

We believe that the audit evidence we have obtained is sufficient and appropriate to provide a basis for our opinion.

Conclusions relating to going concern

In auditing the financial statements, we have concluded that the Chief Financial Officer's use of the going concern basis of accounting in the preparation of the financial statements is Appropriate.

Based on the work we have performed, we have not identified any material uncertainties relating to events or conditions that, individually or collectively, may cast significant doubt on the Council's ability to continue as a going concern for a period of twelve months from when the financial statements are authorised for issue.

Our responsibilities and the responsibilities of the Chief Financial Officer with respect to going concern are described in the relevant sections of this report. However, because not all future events or conditions can be predicted, this statement is not a guarantee as to the Council's ability to continue as a going concern.

Other information

The other information comprises the information included in the Statement of Accounts 2021/22, other than the financial statements and our auditor's report thereon. The Chief Financial Officer is responsible for the other information contained within the Statement of Accounts 2021/22.

Our opinion on the financial statements does not cover the other information and, except to the extent otherwise explicitly stated in this report, we do not express any form of assurance conclusion thereon.

Our responsibility is to read the other information and, in doing so, consider whether the other information is materially inconsistent with the financial statements, or our knowledge obtained in the course of the audit or otherwise appears to be materially misstated. If we identify such material inconsistencies or apparent material misstatements, we are required to determine whether there is a material misstatement in the financial statements themselves. If, based on the work we have performed, we conclude that there is a material misstatement of the other information, we are required to report that fact.

We have nothing to report in this regard.

Matters on which we report by exception

We report to you if:

- in our opinion the annual governance statement is misleading or inconsistent with other information forthcoming from the audit or our knowledge of the Council
- we issue a report in the public interest under section 24 of the Local Audit and Accountability Act 2014 (as amended)
- we make written recommendations to the audited body under Section 24 of the Local Audit and Accountability Act 2014 (as amended)
- we make an application to the court for a declaration that an item of account is contrary to law under Section 28 of the Local Audit and Accountability Act 2014 (as amended)
- we issue an advisory notice under Section 29 of the Local Audit and Accountability Act 2014 (as amended)
- we make an application for judicial review under Section 31 of the Local Audit and Accountability Act 2014 (as amended)

We have nothing to report in these respects.

Report on the Council's proper arrangements for securing economy, efficiency and effectiveness in the use of resources

We report to you, if we are not satisfied that the Council has put in place proper arrangements to secure economy, efficiency and effectiveness in its use of resources for the year ended 31 March 2022.

On the basis of our work, having regard to the Code of Audit Practice 2020 and the guidance issued by the Comptroller and Auditor General in December 2021, we have identified the following significant weakness in the Council's arrangements for the year ended 31 March 2022.

Significant weakness in arrangements

Adur District Council undertook a review of Adur Homes compliance with the seven relevant Housing Standards, triggered by the Regulator of Social Housing writing to all registered social housing providers. This identified a number of areas where the Council was not compliant with the required standards. Following the Council's self-referral for non-compliance with these standards, the Regulator of Social Housing published a regulatory notice on 10 May 2023 noting the Council had breached parts 1.1 and 1.2 of the Home Standard: the Council did not have an effective system in place to allow it to meet its responsibilities in relation to both the quality of its homes, and in relation to statutory health and safety compliance across a range of areas.

The Council was aware of the Home Standard, and had ongoing work to ensure compliance, but it had not effectively collated the information in such a way to enable it to evaluate, monitor and evidence its compliance with housing standards across its portfolio in the year under review.

We have formed our view on the Council's arrangements through the absence of collated evidence and records which would demonstrate compliance with the Home Standard across the Council's housing portfolio.

The absence of monitoring information means the Council is unable to evidence its current compliance against housing standards. This presents a risk that value for money is not being achieved in the use of public funds.

Whilst the Council has implemented a Housing Improvement Plan, we recommend the following actions are included to address the weakness:

- Assign responsibility for understanding and ensuring compliance with the full breadth
 of the Housing Standards as they will apply to the Council going forwards. This should
 include understanding the potential liabilities and penalties for non-compliance.
- Establish arrangements and responsibility which enable the Council to adhere to its commitments in its current housing improvement plan.
- Expand the housing improvement plan to cover the full breadth of the Regulator's current and planned Standards and appropriately factor the associated costs into the Medium-Term Financial Strategy and Housing Revenue Account, and the potential risks to the risk register.

This issue is evidence of weaknesses in proper arrangements for how the body evaluates the services it provides to assess performance and identify areas for improvement.

Responsibility of the Chief Financial Officer

As explained more fully in the Statement of the Chief Financial Officer's Responsibilities set out on page 34, the Chief Financial Officer is responsible for the preparation of the Statement of Accounts, which includes the financial statements, in accordance with proper practices as

set out in the CIPFA/LASAAC Code of Practice on Local Authority Accounting in the United Kingdom 2021/22 as amended by the Update to the Code and Specifications for Future Codes for Infrastructure Assets (November 2022), and for being satisfied that they give a true and fair view and for such internal control as the Chief Financial Officer determines is necessary to enable the preparation of financial statements that are free from material misstatement, whether due to fraud or error.

In preparing the financial statements, the Chief Financial Officer is responsible for assessing the Council's ability to continue as a going concern, disclosing, as applicable, matters related to going concern and using the going concern basis of accounting unless the Council either intends to cease operations, or has no realistic alternative but to do so.

The Council is responsible for putting in place proper arrangements to secure economy, efficiency and effectiveness in its use of resources, to ensure proper stewardship and governance, and to review regularly the adequacy and effectiveness of these arrangements.

Auditor's responsibilities for the audit of the financial statements

Our objectives are to obtain reasonable assurance about whether the financial statements as a whole are free from material misstatement, whether due to fraud or error, and to issue an auditor's report that includes our opinion. Reasonable assurance is a high level of assurance but is not a guarantee that an audit conducted in accordance with ISAs (UK) will always detect a material misstatement when it exists. Misstatements can arise from fraud or error and are considered material if, individually or in the aggregate, they could reasonably be expected to influence the economic decisions of users taken on the basis of these financial Statements.

Explanation as to what extent the audit was considered capable of detecting irregularities, including fraud

Irregularities, including fraud, are instances of non-compliance with laws and regulations. We design procedures in line with our responsibilities, outlined above, to detect irregularities, including fraud. The risk of not detecting a material misstatement due to fraud is higher than the risk of not detecting one resulting from error, as fraud may involve deliberate concealment by, for example, forgery or intentional misrepresentations, or through collusion. The extent to which our procedures are capable of detecting irregularities, including fraud is detailed below. However, the primary responsibility for the prevention and detection of fraud rests with both those charged with governance of the entity and management.

We obtained an understanding of the legal and regulatory frameworks that are applicable to the Council and determined that the most significant are:

- Local Government Act 1972,
- Local Government and Housing Act 1989 (England and Wales),
- Local Government Finance Act 1988 (as amended by the Local Government Finance Act 1992),
- The Local Authorities (Capital Finance and Accounting) (England) Regulations 2003 as amended in 2018, 2020, and 2022,
- Waste and Emissions Trading Act 2003,
- Planning Act 2008 and the Community Infrastructure Levy Regulations 2010 (SI 2010/948),

- Business Rate Supplements Act 2009,
- The Local Government Finance Act 2012,
- The Local Audit and Accountability Act 2014 (as amended), and
- The Accounts and Audit Regulations 2015.

In addition, the Council has to comply with laws and regulations in the areas of anti-bribery and corruption, data protection, employment legislation, tax legislation, general power of competence, procurement and health and safety.

We understood how Adur District Council is complying with those frameworks by understanding the incentive, opportunities and motives for non-compliance, including inquiring of management, the head of internal audit and those charged with governance and obtaining and reading documentation relating to the procedures in place to identify, evaluate and comply with laws and regulations, and whether they are aware of instances of non-compliance. We corroborated this through our reading of the Council's committee minutes, and through enquiry of employees to confirm Council policies. Based on this understanding we designed our audit procedures to identify non-compliance with such laws and regulations. Our procedures had a focus on compliance with the accounting framework through obtaining sufficient audit evidence in line with the level of risk identified and with relevant legislation.

We assessed the susceptibility of the Council's financial statements to material misstatement, including how fraud might occur by understanding the potential incentives and pressures for management to manipulate the financial statements, and performed procedures to understand the areas in which this would most likely arise. Based on our risk assessment procedures, we identified misstatements due to fraud or error (management override) and the risk of fraud in revenue and expenditure recognition through inappropriate capitalisation of revenue expenditure to be our fraud risks. We engaged internal specialists to assist in the design and performance of certain procedures.

To address our fraud risk of misstatements due to fraud or error (management override), we tested specific journal entries identified by applying risk criteria to the entire population of journals. For each journal selected, we tested specific transactions back to source documentation to confirm that the journals were authorised and accounted for appropriately. In addition, we assessed whether the judgements made in making accounting estimates were indicative of a potential bias and evaluated the business rationale of any significant transactions that are unusual or outside of the normal course of business.

To address our fraud risk of inappropriate capitalisation of revenue expenditure we tested the Council's capitalised expenditure to ensure the capitalisation criteria were properly met and the expenditure was genuine.

A further description of our responsibilities for the audit of the financial statements is located on the Financial Reporting Council's website at https://www.frc.org.uk/auditorsresponsibilities. This description forms part of our auditor's report.

Scope of the review of arrangements for securing economy, efficiency and effectiveness in the use of resources

We have undertaken our review in accordance with the Code of Audit Practice 2020, having regard to the guidance on the specified reporting criteria issued by the Comptroller and

Auditor General in December 2021, as to whether the Council had proper arrangements for financial sustainability, governance and improving economy, efficiency and effectiveness. The Comptroller and Auditor General determined these criteria as those necessary for us to consider under the Code of Audit Practice in satisfying ourselves whether the Council put in place proper arrangements for securing economy, efficiency and effectiveness in its use of resources for the year ended 31 March 2022.

We planned our work in accordance with the Code of Audit Practice. Based on our risk assessment, we undertook such work as we considered necessary to form a view on whether, in all significant respects, the Council had put in place proper arrangements to secure economy, efficiency and effectiveness in its use of resources.

We are required under Section 20(1)(c) of the Local Audit and Accountability Act 2014 (as amended) to satisfy ourselves that the Council has made proper arrangements for securing economy, efficiency and effectiveness in its use of resources.

We are not required to consider, nor have we considered, whether all aspects of the Council's arrangements for securing economy, efficiency and effectiveness in its use of resources are operating effectively.

Delay in certification of completion of the audit

We cannot formally conclude the audit and issue an audit certificate until the NAO as group auditor has confirmed that no further assurances will be required from us as component auditors of Adur District Council. We are satisfied that this work does not have a material effect on the financial statements or our work on value for money arrangements.

Use of our report

This report is made solely to the members of Adur District Council, as a body, in accordance with Part 5 of the Local Audit and Accountability Act 2014 (as amended) and for no other purpose, as set out in paragraph 43 of the Statement of Responsibilities of Auditors and Audited Bodies published by Public Sector Audit Appointments Limited. To the fullest extent permitted by law, we do not accept or assume responsibility to anyone other than the Council and the Council's members as a body, for our audit work, for this report, or for the opinions we have formed.

Lelen Thumpson Emster Young LLP

Helen Thompson (Key Audit Partner) Ernst & Young LLP (Local Auditor) Southampton 3 October 2023

GLOSSARY OF ACCOUNTING TERMS

The following is a brief explanation of the technical terms used in this publication:-

ACCOUNTING PERIOD

The period of time covered by the accounts. The current year is 2021/22 which means the year commencing 1st April 2021 and ending 31st March 2022. The end of the accounting period is the date at which the balance sheet is drawn up.

ACCRUAL

An amount included in the accounts in respect of income or expenditure for which payment has not been received or made by the end of the accounting period. This is based on the concept that income or expenditure is recognised as it is earned or incurred, not simply when money is received or paid out.

ACTUARIAL ASSUMPTION

An actuarial assumption is an estimate (usually in respect of pension fund valuations) of an unknown value made in accordance with methods of actuarial science. An actuarial assumption is made using statistical tools such as the correlation of known values to possible outcomes for the unknown value. An actuarial assumption is often used to calculate premiums or benefits.

Actuarial gains and losses which may result from:

ACTUARIAL GAINS AND LOSSES

- (a) experience adjustments (the effects of differences between the previous actuarial assumptions and what has actually occurred); and
- (b) the effects of changes in actuarial assumptions.

ASSET

A resource that, as a result of a past event, is controlled and expected to give future benefits. It is not necessary to own an asset in order to control it, as assets may be acquired from other providers via credit arrangements such as leasing.

AMORTISED COST

The amount at which the financial asset or financial liability is measured. The measurement reflects the cost or transaction price at initial recognition, adjusted for principal payments and accrued interest at the balance sheet date. The measurement may also be adjusted by any difference between the initial amount and the maturity amount resulting from impairment or uncollectibility by applying the effective interest rate inherent over the term of the financial asset or liability.

BALANCE SHEET

A statement of the recorded assets, liabilities and other accounting balances at the end of an accounting period.

CAPITAL CHARGE

A charge to the revenue account to reflect the cost of fixed assets used in the provision of services. The charges themselves consist of depreciation, based upon the useful lives of depreciable assets.

CAPITAL EXPENDITURE

Expenditure on the acquisition of a fixed asset or expenditure which adds to and not merely maintains the value of an existing fixed asset.

CAPITAL RECEIPTS The proceeds from the sale of fixed assets.

Short-term investments that are readily convertible, without **CASH EQUIVALENTS** penalty, to known amounts of cash and which are subject to

an insignificant risk of changes in value.

Assets that are intended to be held in perpetuity, that have no determinable useful life, and that may have restrictions on **COMMUNITY ASSETS**

their disposal. Examples are parks and historic buildings.

The concept that the accounting treatment of like items within an accounting period and from one period to the next is the

same.

A potential liability at the balance sheet date the outcome of which is not certain, but may be dependent on a future event. **CONTINGENT LIABILITY** Where the potential liability is likely to be material, the fact

that it exists will be disclosed as a note to the accounts.

Amounts owing for work done, goods received or services **CREDITORS** rendered in an accounting period, for which payment has not

yet been made.

Assets or liabilities which are of a short term nature, that will **CURRENT ASSETS/LIABILITIES**

be realised within a year, e.g. stocks, debtors and creditors.

Current Service Cost is the increase in the present value of a defined benefit pension scheme's liabilities expected to arise **CURRENT SERVICE COST** from employee service in the current period, i.e. the ultimate

pension benefits "earned" by employees in the current year's

employment.

Curtailments will show the cost of the early payment of **CURTAILMENT** pension benefits if any employee has been made redundant

in the previous financial year.

Amounts due to the Council which relate to the accounting **DEBTORS**

period, but have not been received at the balance sheet date

This is a pension or other retirement benefit scheme other

than a defined contribution scheme. Usually, the scheme rules define the benefits independently of the contributions payable **DEFINED BENEFIT SCHEME**

and the benefits are not directly related to the investments of the scheme. The scheme may be funded or unfunded

(including notionally funded).

The loss in value of a fixed asset due to age, wear and tear, **DEPRECIATION**

deterioration or obsolescence.

The costs incurred relating to the accounting period **EXPENDITURE** irrespective of whether the amounts have been paid or not,

i.e. on an accruals basis.

CONSISTENCY

FAIR PRESENTATION

International Accounting Standard IAS 1 requirement that financial statements should not be misleading. To a large extent this means obeying the prevalent accounting standards, but the concept of fairness may transcend that, to include an assessment of the overall picture given by the financial statements.

FAIR VALUE

The amount for which an asset could be exchanged or a liability settled, between knowledgeable and willing parties at arm's length.

FINANCE LEASE

A lease that transfers substantially all of the risks and rewards of ownership of a fixed asset from the provider (lessor) to the user (lessee). Although, strictly, the leased asset remains the property of the lessor, in substance the lessee may be considered to have acquired the asset and to have financed the acquisition by obtaining a loan from the lessor.

FINANCIAL INSTRUMENT

A contract that gives rise to both a financial asset of one entity and a financial liability or equity instrument of another entity.

IMPAIRMENT OF ASSETS

The objective is to ensure that assets are not carried in the Balance Sheet at more than their recoverable amount.

INFRASTRUCTURE ASSETS

Examples include roads, street lighting, footpaths, cycle tracks, street furniture and coastal defences

INTANGIBLE ASSETS

Non-financial assets e.g. software licences with no physical substance which is controlled by an entity through custody or legal rights.

INTERNATIONAL FINANCIAL REPORTING STANDARDS (IFRS)

Financial statements prepared in accordance with International Financial Reporting Standards (IFRS) should comply with all the IFRS requirements. The term IFRS includes all applicable IFRS, IFRIC, International Accounting Standards (IAS) and SIC Interpretations.

INVESTMENTS

Current asset investments that are readily disposable by the Council without disrupting its business.

INVESTMENT PROPERTIES

Property (land or a building, or part of a building, or both) held solely to earn rentals or for capital appreciation or both.

LIQUID RESOURCES

Surplus funds which are temporarily invested for periods of up to one year. Long-term investments are intended to be held for use on a continuing basis in the activities of the Council.

NET BOOK VALUE

The amount at which fixed assets are included in the balance sheet, i.e. their historical or current value less the cumulative amounts provided for depreciation.

OPERATING LEASE

An operating lease is any lease which is not a finance lease. An operating lease has the character of a rental agreement with the lessor usually being responsible for repairs and maintenance of the assets.

POST BALANCE SHEET EVENTS

Those events, both favourable and unfavourable, which occur between the balance sheet date and the date on which the Statement of Accounts is signed by the responsible financial officer.

PROVISION

An amount put aside in the accounts for liabilities or losses which are certain or very likely to occur, but uncertain as to the amounts involved or as to the dates on which they will arise are not determined.

PRIOR YEAR ADJUSTMENT

This is an event whereby figures quoted in a previous year's statements have been changed due to a change in accounting policy.

PRUDENCE

The concept that revenue is not anticipated but is recognised only when realised in the form either of cash or of other assets the ultimate realisation of which can be assessed with reasonable certainty.

PUBLIC WORKS LOAN BOARD (PWLB)

The Public Works Loan Board (PWLB) is a statutory body operating within the Debt Management Office of the UK Treasury (DMO) and is responsible for lending money to local authorities and managing certain public sector funds.

REMUNERATION

Payment or compensation received for services or employment. This includes the base salary and any bonuses or other economic benefits that an employee or executive receives during employment.

RESERVES

Amounts set aside for purposes falling outside the definition of provisions. Reserves include earmarked reserves set aside for specific policy purposes, general contingencies and working balances.

TO DEBIT

An accounting entry which results in either an increase in assets or a decrease in liabilities or net worth.

TO CREDIT

An accounting entry which results in either a decrease in assets or an increase in liabilities or net worth.

TRUE AND FAIR VIEW

Financial statements shall give a true and fair presentation of the financial position, financial performance and cash flows of a Council.

VIREMENT

Transfer of resources from one budget head to another in order to accommodate variations in spending policies.

Emma Thomas,
Chief Accountant,
Adur District Council,
Town Hall,
Chapel Road,
Worthing,
West Sussex, BN11 1HB

Telephone Direct Line: 01903 221232 E-mail: emma.thomas@adur-worthing.gov.uk